BUKTI KORESPONDENSI ARTIKEL JURNAL INTERNASIONAL BEREPUTASI

Judul artikel :	Rationality of Soybean Farmers: The Findings from Rainfed Field
	Agroecosystems in Tasikmalaya, Indonesia
Jurnal :	Agricultural and Resource Economics: International Scientific E-Journal,
	2024, Volume 10(3), 248-269
Penulis :	Dedi Djuliansah
	Trisna Insan Noor
	Zulfikar Noormansyah
	Muhamad Nurdin Yusuf

No.	Perihal	Tanggal
1.	Bukti konfirmasi submit artikel dan artikel yang disubmit	30 Desember 2023
2.	Bukti konfirmasi review dan hasil review pertama	27 Februari 2024
3.	Bukti konfirmasi submit revisi pertama, respon kepada reviewer, dan artikel yang diresubmit	15 Maret 2024
4.	Bukti konfirmasi review dan hasil review kedua	28 Mei 2024
5.	Bukti konfirmasi submit revisi kedua, respon kepada reviewer, dan artikel yang diresubmit	15 Juni 2024
6.	Bukti konfirmasi review dan hasil review ketiga	30 Agustus 2024
7.	Bukti konfirmasi submit revisi ketiga, respon kepada reviewer, dan artikel yang diresubmit	03 September 2024
8.	Bukti konfirmasi artikel accepted	08 September 2024
9.	Bukti konfirmasi artikel sebelum publish, respon kepada redaksi, dan artikel final yang diresubmit	26 September 2024
10.	Bukti konfirmasi artikel published online	28 September 2024

1. Bukti Konfirmasi Submit Artikel dan Artikel yang Disubmit (30 Desember 2023)





Agricultural and Resource Economics E-Journal <editor.are.journal@gmail.com> To: muhamadnurdinyusuf@unigal.ac.id 30 December 2023 at 03:18

Dear authors,

Warm Greetings!

Thank you for submitting the article!

The following points were confirmed during submission:

1. Agricultural and Resource Economics is an open access journal with publishing fees of 300 EUR for an accepted paper. This manuscript, if accepted, will be published under an open access Creative Commons CC BY license (https://creativecommons.org/licenses/by/4.0/), and I agree to pay the Article Processing Charges as described on the journal webpage.

2. I understand that my manuscript is submitted on the understanding that it has not been published in or submitted to another peer-reviewed journal. Exceptions to this rule are papers containing material disclosed at conferences. I confirm that I will inform the journal editorial office if this is the case for my manuscript. I confirm that all authors are familiar with and agree with submission of the contents of the manuscript. The journal editorial office reserves the right to contact all authors to confirm this in case of doubt. I will provide email addresses for all authors and an institutional e-mail address for at least one of the co-authors, and specify the name, address and e-mail for invoicing purposes.

Yours sincerely, Prof. Kucher

Best regards, Editorial Board of Agricultural and Resource Economics https://are-journal.com

Muhamad Nurdin Yusuf <muhamadnurdinyusuf@unigal.ac.id> To: Agricultural and Resource Economics E-Journal <editor.are.journal@gmail.com> 30 December 2023 at 09:55

Yes, I agree. [Quoted text hidden] JEL:

Dedi Djuliansah¹, Trisna Insan Noor², Zulfikar Noormansyah¹, Muhamad Nurdin Yusuf³

¹Post Graduate Program Siliwangi University ²Faculty of Agriculture Padjadjaran University ³Faculty of Agriculture Galuh University ^{1,2,3}Indonesia

RATIONALITY OF SOYBEAN FARMERS: THE FINDINGS FROM RAINFED FIELD AGROECOSYSTEMS IN TASIKMALAYA, INDONESIA

Purpose. This research aims to examine the factors that influence the rationality and income of soybean farmers, especially in rain fed field agroecosystems.

Methodology / approach. The research was designed quantitatively with a type of survey on 263 soybean farmers from a total population of 768 farmers spread across Jatiwaras and Pancatengah subdistricts, Tasikmalaya Regency, which is one of the centers for soybean development in West Java. The determination of the farmer sample was carried out proportionally randomly using the Slovin formula with an error rate of 5 percent. The data analyzed is primary data obtained directly from farmers using a questionnaire with a Likert scale consisting of 5 answer choices. The analytical tool used is SEM (Structural Equation Model) with AMOS to determine the influence between variables.

Results. The research results show that: 1) Farmer characteristics have a significant positive relationship with farmer motivation; 2) Farmer characteristics have a significant positive effect on farmer rationality; 3) Farmer motivation has a significant positive effect on farmer rationality; 4) Farmer rationality has a significant positive effect on income.

Originality / scientific novelty. This research focuses more on the rationality of small farmers in Indonesia, many of whom have structural weaknesses that are limitations in running soybean farming, and whether this farmer's rationality can increase their income.

Practical value / *implications.* Special attention is needed from the government so that soybean farming can be sustainable so that it can reduce dependence on imports. This can be implemented through a price policy mechanism that favors farmers, optimizing the role of cooperative institutions which can position farmers as price makers which in turn will increase farmers' motivation to be able to run profit-oriented soybean farming.

Key words: agroecosystem, farmer rationality, income, soybean

Introduction and review of literature. Small farmers, especially in developing countries, are a group of poor people in rural areas who are faced with the problem of income uncertainty, one of which is caused by climate change (Hu et al., 2019; Hyland et al., 2016; Khanal et al., 2018; Skoufias et al., 2011). Climate change not only poses a risk to food security as a result of water shortages in the dry season and excess water in the rainy season, but can further impact the welfare of society, especially small farmers who have limited land ownership and low education (Gravitiani et al., 2020; Skoufias et al., 2011).

Soybeans are one of the many types of plants cultivated as a provider of staple foods as well as a source of protein (Zhang et al., 2020). Apart from being needed by the food industry, soybeans are also needed by the animal feed industry. As a food source, soybeans act as a very important source of vegetable protein in order to improve people's nutrition, because apart from being safe for health, it is also relatively cheap compared to animal protein sources (Murithi et al., 2016; Park et al., 2023; Shea et al., 2020; Xiaoming & Qiong, 2018).

The need for soybeans in Indonesia continues to increase along with population growth and the need for industrial raw materials for food processing such as tofu, tempeh, soy sauce, soy milk, tauco, snacks, and so on which in 2020, the average level of soybean consumption will be around 11-12kg/capita/year (Harsono et al., 2022; Sayaka et al., 2021). According to BPS (2018, 2020), soybean production in Indonesia is only 982,598 tons, which is not comparable to domestic demand which reaches 3,600,000 tons, so it is necessary to import 2.6 million tons, this is more due to the low productivity of soybeans at the farmer level, which is the average over the last 10 years (2010-2020) only reached 1.50-1.54 tons per hectares. According to Harsono et al., (2022); Murithi et al. (2016); Shea et al. (2020), the low productivity of soybeans is caused by: a) high competition for land use; b) low stability of crop yields because soybeans are very susceptible to pests and disease attacks; c) efforts to expand planting areas have not been successful; d) low quality of seeds used; e) the soybean trading system is less conducive; f) less intensive cultivation techniques, and g) low profits from soybean farming compared to other crop farming. This productivity has not been achieved as a result of the use of production facilities that are not in accordance with the recommendations. This huge productivity gap provides an opportunity to increase production by increasing productivity at the farm level (Didorenko et al., 2021; Song et al., 2016).

Soybeans can be planted in almost all agroecosystems, both paddy fields and land, one of which is West Java Province which is one of the soybean development areas in Indonesia. According to BPS (2019), the agroecosystem conditions on the island of Java really support the development of soybeans in Indonesia, which is supported by the potential for paddy fields of 3.8 million hectares and land land of 2.6 million hectares. Harsono et al. (2022); Xiaoming & Qiong (2018), on irrigated paddy fields, soybeans can be planted using a paddy-soybean planting system, and a paddy-soybean planting system on non-irrigated paddy fields. The main obstacle to cultivating soybeans on optimal land is competition with other commodities that have more land. economic value, especially corn (Murithi et al., 2016; Sayaka et al., 2021).

One of the soybean development areas in Indonesia is in Tasikmalaya Regency, West Java Province. Soybean production in Tasikmalaya Regency from 2011 - 2015has increased by 131 percent, from 2,807 tons in 2011 to 6,476 tons in 2015, with an average annual increase of 38 percent. In addition, the average productivity is high, even some sub-districts with soybean production centers have higher productivity than the productivity of West Java Province and the National. The average soybean productivity in West Java is 1.63 tons per hectare, while the national average soybean productivity is 1.56 tons per hectare (BPS, 2020). The high increase in production and productivity shows that Tasikmalaya Regency has the potential for developing a large and sustainable soybean agribusiness to contribute to the national soybean selfsufficiency program.

Soybean productivity is locally specific, determined by the agroecological characteristics of the planting area. Murithi et al., (2016); Shea et al. (2020); Xiaoming & Qiong (2018) state that soybean productivity is generally influenced by the use of superior soybean varieties and the application of soybean cultivation technology in accordance with recommendations or suggestions. Specific land conditions have consequences that demand rational actions by farmers in managing the right timing of planting and harvesting. This is necessary because planting and harvesting time planning can be a determinant of the success of farming. Cordaro & Desdoigts (2021); Hu et al. (2019); Zafirovski (2014, 2016) stated that in farming activities it is often found that many farmers carry out farming activities based on habit and experience alone so that rationality is often ignored. This can be caused by the existence of several problems among farmers, such as limited capital and the difficulty of obtaining production facilities that influence farmers in making decisions. Therefore, the rationality of farmers is needed in doing farming as an effort to obtain maximum profits.

With the limited availability of land and water, namely rain-fed lowland paddy fields, farmers will usually consider their decision to carry out soybean farming more by prioritizing rationality which aims to obtain higher income with the technology they have mastered. According to Harsono et al. (2022), soybean productivity in Indonesia using farmer technology is still relatively low, ranging from 1.5 - 1.8 tonnes per hectare, even though if farmers use advanced technology the potential productivity that can be achieved in the lowlands is 3 tonnes per hectare. The rationality of a farmer is not entirely related to maximizing the economy in his farming business, but also considering the social (cultural) and environmental benefits of his decision making to carry out soybean farming. This was emphasized by (Setiawan, 2012) that farmers actually have high fighting power and adaptation by always being creative and innovating on top of local independence. The diversity of knowledge, technological wisdom and local resources is a fact of the empowerment of the founders and generations of farmers. Based on the search for previous research results, the following hypothesis can be formulated:

H1: Farmer characteristics have a positive corelated and significant on farmer motivation.

The characteristics of farmers are many and varied, but the most important are age, education and family responsibilities (Seok et al., 2018). Age is related to motivation, this means that the more productive the age, the stronger the motivation of farmers to run a business and adopt a technology. Maican et al. (2021); Mellon-Bedi et al. (2020); Menozzi et al. (2015), not only includes meeting the living needs of farmers, but is also related to increasing the need for agricultural production facilities and infrastructure. Likewise with education, the higher a person's level of

education causes greater insight and knowledge so that access to obtain something will be more open (Ozdemir et al., 2021; Widhiningsih, 2020). The increasing number of family responsibilities causes the burden of life on farmers to become more numerous and varied, this of course is a demand for farmers to be able to work harder in an effort to meet their family's living needs (Demartini et al., 2017). H2: Farmer characteristics have a positive effect and significant to farmer rationality.

In a sociological approach, age plays an important role in determining a decision, this is more because age determines a person's level of maturity (Hu et al., 2019). Mature farmers tend to think more rationally than younger farmers. In making decisions, farmers with higher education tend to be more careful by considering the various risks they may face (Macours, 2013; Sulewski & Kloczko-Gajewska, 2014). H3: Farmer motivation have a positive effect and significant to farmer rationality.

Usually farmers are motivated to cultivate a type of plant if the plant has a low risk but can provide added value for farmers (Yusuf et al., 2021). Motivation itself is an impulse from within itself as a result of a demand, both economic and non-economic, which can be carried out through rational thinking (Balogh et al., 2020; Hu et al., 2019; Ryan & Deci, 2000; Zafirovski, 2014). Cordaro & Desdoigts (2021), stated that farmers will adopt a technology after going through stages of rational thinking that can be profitable.

H4: Farmer rationality have a positive effect and significant to income.

Farmers' rationality is very important so that they can adopt technology in the agricultural sector. Cordaro & Desdoigts (2021); Hu et al. (2019), farmers who think rationally will be easier to persuade to abandon old conventional methods and replace them with new technology that can increase income. Several studies show that farmers who are younger and more advanced in thinking can run businesses better (Ali et al., 2020; Boyabatli et al., 2019; Switek & Sawinska, 2017).

The purpose of the article. With limited land and water, farmers in Tasikmalaya Regency have acted rationally in cultivating soybeans and whether the farmers' rationality can improve their income?

Material and methods. The research was designed quantitatively using a survey method on 263 farmers who cultivate soybeans on land out of a total of 768 farmers spread across Jatiwaras and Pancatengah subdistricts, Tasikmalaya. The research location was determined deliberately with the consideration that it is one of the soybean development areas in Indonesia. The sample of farmers was determined randomly using the Slovin formula with an error rate of 5 percent, which was determined proportionally.

The data used in this study consisted of primary data and secondary data. Primary data is data obtained directly from soybean farmers using interview techniques using a questionnaire guide, and FGD (Focus Group Discussion). Meanwhile, secondary data was obtained from related offices and agencies, journals, books and other data sources.

Data processing and analysis were performed using descriptive statistics and inferential statistics with multiple linear regressions to determine the functional

relationship between variables. The multiple linear regression equation models in this study are as follows:

Model 1: $Y_1 = \beta_1 X_1 + \beta_2 X_2 + e$	(1)
Model 2: $Y_2 = \beta_1 Y_1 + e$	
Notification:	

- Y_1 : Farmer rationality
- Y₂ : Income
- β_1, β_2 : Coefficient of regression
- X₁ : Farmer characteristic
- X₂ : Farmer motivation
- e : Error

The analysis tool used SEM (Structural Equation Model) with the AMOS program version 18.0. SEM is a multivariate statistical technique combining factor analysis and regression (correlation) analysis, which aims to examine the relationship between variables in a model, both indicators and constructs, or relationships between constructs. The structural equation model would produce indicators that support the proposed model. Hair et al. (2010) write that there are 7 (seven) stages of structural equation model and analysis: (1) theoretical model development; (2) compiling a path diagram; (3) converting the path diagram into a structural equation; (4) selecting an input matrix for data analysis; (5) assess model identification; (6) evaluate the model estimation, and; (7) interpretation of the model as can be seen in Figure 1.

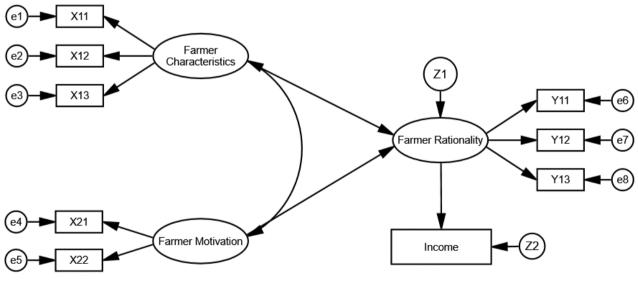


Figure 1. Research method design *Source:* AMOS output.

Figure 1 showed that rationality (Y_1) as an endogenous latent variable as measured by indicators social rationality (Y_{11}) , economic rationality (Y_{12}) , and technological rationality (Y_{13}) meanwhile income (Y_2) as manifest variable. This endogenous latent variable is influenced by exogenous latent variables. The exogenous latent variables included the characteristics of farmers (X_1) as measured by indicators age (X_{11}) , education (X_{12}) , and family depends (X_{13}) . The exogenous latent variables of

motivation (X_2) were measured by the indicators internal motivation (X_{21}) and external motivation (X_{22}) . Both of variable endogenous and exogenous involved in latent variable have correlated each other, therefore the proper analysis tool is SEM. SEM is a multivariate statistical technique that combines factor analysis and regression (correlation) analysis, which aims to examine the relationship between variables in a model, both indicators and constructs, or relationships between constructs.

This study proposed four hypotheses:

- H1: Farmer characteristics have a positive corelated and significant on farmer motivation.
- H2: Farmer characteristics have a positive effect and significant to farmer rationality.
- H3: Farmer motivation have a positive effect and significant to farmer rationality.
- H4: Farmer rationality have a positive effect and significant to income.

The test type is two tailed: positive and negative area of hypothesis. In more detail, the latent variables and indicators can be seen in Table 1.

Table 1.

The variables and indicators in model				
Latent and Manifest Variable	Indicators	Scale		
		1. Low		
	Age	2. Medium		
		3. High		
		1. Low		
Farmer characteristics (X_1)	Education	2. Medium		
		3. High		
-		1. Low		
Latent and Manifest Variable Latent and Manifest Variable Farmer characteristics (X1) - Farmer motivation (X2) - Farmer rationality (Y1) - Income (Y2)	Family dependents	2. Medium		
		3. High		
		1. Low		
Farmer motivation (X ₂)	Internal motivation	2. Medium		
		3. High		
		1. Low		
	External motivation	2. Medium		
		3. High		
		1. Low		
	Social rationality	2. Medium		
		3. High		
-		1. Low		
Farmer rationality (Y_1)	Economic rationality	2. Medium		
		3. High		
		1. Low		
	Technological rationality	2. Medium		
		3. High		
		1. Low		
Income (Y ₂)	Income obtained from soybean farming	2. Medium		
		3. High		

The variables and indicators in model

Source: authors' development.

The variables studied in this study were farmer characteristics, farmer motivation, farmer rationality, and income, measured through question items with a 5-point Likert Scale. The method of data analysis used in this study uses descriptive analysis.

Results and discussion. Farmers' characteristics. The farmers' characteristics which are the leading research in this present study, have consisted of age, education level, experience, and family dependent.

Table 2.

Characteristics of soybean farmers' in Tasikmalaya, Indonesia				
Description	Amount (person)	Percentage (%)		
1 Age (year)				
a. 15 - 64	227	96		
b. ≥ 65	36	4		
Total	263	100		
2 Education level				
a. Elementary	215	82		
b. Junior	46	17		
c. Senior	2	1		
Total	263	100		
3 Experience (year)				
a. 5 - 20	143	54		
b. 21 - 35	112	43		
c. 36 - 50	8	3		
	263	100		
4 Family dependents (person)				
a. 1 - 3	221	84		
b. 4 - 6	42	16		
Total	263	100		
Total	263	100		

Characteristics of soybear	n farmers' in Tasikn	nalaya, Indonesia
Description	Amount (person)	Percentage (%)

Source: results of primary data processing (2023).

Table 2 shows that farmers' ages range, from 23 to 71 years old, with an average age of 49 years old, so they are in the span of a productive period. Age is one of the factors related to work ability in carrying out farming activities (BPS, 2021; Yunita et al., 2011). The number of samples dominated farmers with low formal education. This is in line with the opinion of Yusuf et al. (2021), that education is one of the facilitating factors for farming activities, meaning that the higher the education a farmer has, the more knowledge and insight the farmer will have. This problem caused the ability to manage lowland paddy farming to be optimal productivity. Education is related to their access to food because with higher education, the opportunities to get better jobs are getting bigger to generate more significant income (Nwokolo, 2015). The land area of farmers ranges from 0.02-0.98 hectares with an average of 0.15 hectares which is in the narrow category with the most dominating amount, whereas Omotesho et al. (2010) stated that the land is an asset for farmers in running their or her business which will determine the level of income, the standard of living and welfare. The most dominating are farmers who cultivate soybeans with a relatively narrow land area, and most of them are rainfed lowland paddy fields and even then they are not all soybean planted. Meanwhile, land belonging to a large soybean group is owned by a farmer group which is managed by a group member.

This condition indicates that the structural weakness of small farmers in rural areas, which in general is narrow land tenure, is still very much attached to the study area. This causes unequal income earned and the production produced by farmers. Farmers with narrow land causes the income they earn is also small. According to Yusuf et al. (2021), the narrow tenure of land owned by farmers causes them to be trapped in the bare for survival, meaning that the farming business that is carried out is only enough to survive.

The experience of farmers' in paddy farming also varies. Range from 7-54 years with an average of 27 years. Experience is the knowledge that humans collect through their minds and then arrange into a patterned form. A person's experience in farming affected the response to accepting new technologies and innovations (Ntshangase et al., 2018). Likewise with farmers, the experience of trying to cultivate soybeans that they have is very helpful in running their farming business to make a profit. Experience is knowledge that humans collect through the use of their minds and then arrange them into patterned forms. A person's experience in farming influences the response in accepting new technology and innovation (Suprianto et al., 2010).

This condition shows that the structural weakness of small farmers in rural areas, namely narrow land tenure is still very inherent and causes unequal distribution of income and production. According to Firdaus et al. (2020); Kuok Ho Daniel Tang (2019); Vaghefi et al. (2016), the narrow tenure of land owned can result in farmers being trapped in bare for survival.

The family depend ranged from 0-5 people a family with an average of 2 dependents in a family. The small number of dependents of farming families illustrated those small families in rural areas as the main view of farmers' family members. Thus, it is also related to the proverb of the agrarian society's Javanese culture, assuming that "many children, many fortunes" is still believed. Even in fact, the more the number of family members, the greater the burden of living that must be borne by farmers. Davis et al. (2017); Ndhleve et al. (2021); Nwokolo (2015); Ruhyana et al. (2020) family size will affect the income per capita and household food consumption expenditure.

Formulation model. To determine the indicators used in the model, Confirmatory Factor Analysis (CFA) was used. From the CFA test, the expected loading factor of each indicator was > 0.5; however, the results showed that there was no indicator that the value of loading factor was less than 0.5. Therefore, all indicators in the model could be used to predict the variable (Table 3).

Convergen validity					
	Factor Loading	Р	Note		
teristics	0.889	***	Significant		
teristics	0.898	***	Significant		
teristics	0.953	***	Significant		
ation	0.975	***	Significant		
ation	0.803	***	Significant		
ality	0.845	***	Significant		
ality	0.890	***	Significant		
ality	0.797	***	Significant		
	ality	~	ality 0.797 ***		

Source: authors' computation (2023), n = 263, *** (0.001).

Tabel 3 shows that all the indicators used are valid in terms of the loading factor value > 0.5. To test the validity and reliability of exogenous and endogenous latent constructs, CR and AVE were used (Table 4). According to Hair et al. (2010) the construct has good reliability if the value of CR \ge 0.70 and AVE \ge 0.50.

Table 4.

Table 3.

validity and reliability construct				
Variables	Reliability Construct	Variance Extracted		
Variables.	CR > 70%	AVE > 50%		
Farmer characteristics	72.28%	84.70%		
Farmer motivation	72.60%	81.46%		
Farmer rationality	73.61%	74.68%		

Validity and reliability construct

Source: authors' computation (2023).

Table 4 shows good construct validity and reliability for the sample measurement model. The value of convergent validity is greater than 0.5, while the construct reliability value ranges from 0.72 to 0.84, while the value of the validity extracted was more significant than 0.5. The results proved the convergent validity by examining the significance of the loadings factor and the shared variance. The variance captured by the construct should be greater than the measurement error (0.5). The structural equation that was formed explained the causal relationship between changes in income there was a change in farmer characteristics, farmers motivation, and rationality.

The results of SEM assumptions and data processing to test the hypothesis consisting of a multivariate outlier test, multivariate normality test, and multicollinearity test all meet the required assumptions. After it fulfills all the testing assumptions, it can be concluded that the output of the AMOS model, SEM model, and farmer rationality in Tasikmalaya, Indonesia is obtained, as seen in Figure 2.

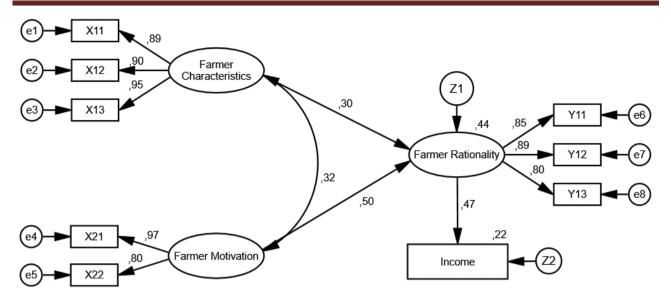


Figure 2. Results of SEM model analysis of farmer rationality in rainfed field agroecosystems

Source: AMOS output.

This condition was reasonable considering that the average age of farmers is in the productive age range. It could work more optimally because it would be supported by adequate physical strength. Therefore, they could access other sources of income outside of soybean farming. After it fulfilled all the testing assumptions, it could be concluded that the output of the AMOS model, SEM model, and farmer rationality in Tasikmalaya, Indonesia is obtained, as seen in Figure 2.

To test the accuracy of the model, model fit index was used and the results is presented in Table 5.

Table 5.

Test results on the leasibility of the full SEIVI model					
The goodness of Fit Index	Cut-off Value	Result	Conclusion		
Chi-Square	Expected small	61.461	Fit		
Significance Probability	≥ 0.05	0.068	Fit		
RMSEA	≤ 0.08	0.077	Fit		
GFI	≥ 0.90	0.952	Fit		
AGFI	≥ 0.90	0.909	Fit		
CMIN/DF	≤ 2.00	1.803	Fit		
TLI	≥ 0.90	0.978	Fit		
CFI	≥ 0.95	0.984	Fit		
NFI	≥ 0.90	0.962	Fit		

Test results on the feasibility of the full SEM model

Source: authors' computation (2023), n = 263.

Table 5 showed a good model fit index, GFI, AGFI, TLI, NFI > 0.90, CFI > 0.95, CMIN/DF < 2, RMSEA < 0.08, significance probability > 0.05, and chi-square small, meaning that the model fits the data. Regression estimation for SEM shows that all variables are significant (Table 6), so all hypotheses are accepted.

						Table 6.
Regression estimate						
Variables	5	b	SE	CR	Р	Note
Farmer characteristics <->	Farmer motivation	0.319	0.058	3.413	***	Significant
Farmer characteristics>	Farmer rationality	0.305	0.060	5.209	***	Significant
Farmer motivation -→	Farmer rationality	0.501	0.081	7.928	***	Significant
Farmer rationality>	Income	0.470	0.079	7.679	***	Significant
Source: authors' computation (2	2023), $n = 263$, *** (0.	.001).				
Therefore, based on	Table 4 could be	formed	the str	uctural	l equa	ation of the
exogenous latent variable to	o the endogenous la	atent var	iable is	as foll	ows:	
$Y_1 = 0.305 X_1 + 0.501 X_2 +$	- e					(3)
$Y_2 = 0.470 Y_1 + e$						
Notification:						~ /
Y_1 : Farmers' rationalit	V					
Y_2 : Income						
β_1, β_2 : Coefficient of regr	ression					
X_1 : Farmers' character						
X_2 : Farmers' motivation	on					
e : Error						
						Table 7.

Square multiple correlation

	Estimate
Farmers' rationality	0.442
Income	0.221
(2022)	

Source: authors' computation (2023).

Table 7 showed that simultaneous influence farmer rationality was explained by farmer characteristics and farmers motivation of 44.2%. The remaining 55.8% is explained by other factors not included in the structural equation model. The factor that has the strongest influence on farmer rationality is reflected by social rationality $(\lambda = 0.85)$, economic rationality ($\lambda = 0.89$), and technological rationality ($\lambda = 0.80$) is farmer motivation which is reflected by intrinsic motivation and extrinsic motivation. Intrinsic motivation ($\lambda = 0.97$) and extrinsic motivation ($\lambda = 0.80$). Meanwhile income of farmers was explained by farmer rationality 22.1% and the remaining 87.9% is explained by other factors not include in the structural equation model. The factor that has the strongest influence on income of farmer is farmer rationality which is reflected by is reflected by economic rationality ($\lambda = 0.89$), social rationality ($\lambda =$ 0.85), and technological rationality ($\lambda = 0.80$) is a strong shaper of the latent variable of farmer motivation. Thus, intrinsic motivation and extrinsic motivation have the greatest potential to contribute to farmer motivation.

The results of the SEM analysis show that the coefficient value of the influence of farmer motivation is positive, meaning that the higher the farmer's motivation, which is reflected by the higher the intrinsic motivation and extrinsic motivation, the higher the farmer's rationality. Intrinsic motivation is motivation that comes from within oneself. which usually arises without any external influence. Usualy people who are intrinsically motivated are more easily motivated to take action even though they can motivate themselves without needing to be motivated by others (Burns, 2021; Demartini et al., 2017).

The availability of land makes farmers motivated from within themselves to plant soybeans, by planting soybeans farmers experience enormous benefits by planting soybeans, both economic and social benefits from soybean farming activities. However, income from soybean farming cannot be used as the main source of income to meet the needs of farmer households

Extrinsic motivation is motivation or encouragement that arises from the outside or other people. Demartini et al. (2017); Maican et al. (2021); Ozdemir et al. (2021) stated that those who motivate or motivate extrinsic motivation are people who can encourage, attract, involve or stimulate others to take action. Extrinsic motivation has the power to change a person's will. Someone can change their mind from not wanting to be willing to do something because of this motivation (Burns, 2021; Widhiningsih, 2020; Yusuf & Yulianeu, 2023). The existence of government soybean assistance or programs has made farmers in Tasikmalaya Regency more motivated to plant soybeans, farmers feel helped in terms of providing inputs provided by the government to support soybean farming activities. Besides that, with the support of agricultural instructor through counseling and soybean farmers fields school helps farmers to apply technology as recommended. However, soybean farmers have hopes for this government assistance to be sustainable, both in terms of meeting the farmers' needs and the timely delivery of assistance.

Relationship between farmers' characteristics and farmers' motivation. Farmers' characteristics are positively related to farmers' motivation, this means that the higher the farmer's characteristics, which are reflected in the more productive the farmers' age, the higher the farmers' education, and the greater the number of family responsibilities, the higher the farmer's motivation in soybean farming. Motivation is an impulse that arises both from within and from outside the individual, which is called intrinsic motivation and extrinsic motivation to carry out a certain activity (Ryan & Deci, 2000). The motivation of farmers in running soybean farming is to make a profit when they do not plant the main crop commodity, namely paddy, due to lack of water in the dry season. Soybean farming is an activity that has been carried out for generations with a relatively easy planting process with a low risk of failure and does not require too much water.

Research result Balogh et al. (2020) shows that farmers' in Hungary who are more productive and have higher education tend to be more motivated to carry out precision agriculture in the hope of obtaining higher production. Likewise with the research results Mellon-Bedi et al. (2020) in Northern Ghana, farmers who have many family responsibilities are more motivated to run better farming businesses due to a stronger economic incentive to be able to earn income in an effort to provide for their families.

The influence of farmers' characteristics on farmers' rationality. The influence of farmer characteristics on farmer rationality is reflected by age, education

and family responsibilities. The number of family dependents is the indicator that most strongly reflects farmer characteristics ($\lambda = 0.95$), education ($\lambda = 0.90$), and age ($\lambda = 0.89$) so that the influence of the number of family dependents, education and age has the greatest potential for improving farmer characteristics.

If we look at the directional coefficient which has a positive sign, this means that the higher the characteristics of the farmer, which is reflected by the greater number of family responsibilities, the higher the education, and the more productive the age, causes the farmer to be more rational in thinking. This condition is something that is normal considering that facts on the ground show that the average farmer is in the productive age range which allows him to think more rationally in running a soybean farming business. The more productive age of farmers causes their mindset to be more open so that it is not too difficult to be able to accept new ideas and technology in an effort to achieve success in their farming business, as well as the increasing quality of farming families causes the burden of life on farmers to decrease (Bahta et al., 2017; Zeweld et al., 2017).

The research results show that soybean farmers in the research area have acted rationally in running soybean farming, one of which can be seen from the varieties planted which are local varieties that are adaptive to local agroecosystem conditions. Using local varieties is one of the efforts made by farmers to minimize risks (Cordaro & Desdoigts, 2021; Hu et al., 2019; Mutea et al., 2019; Zafirovski, 2014). This is in line with Nephawe et al. (2021), that high rainfall and pest and disease attacks can reduce agricultural production.

The influence of motivation on farmers' rationality. Intrinsic motivation is the indicator that most strongly reflects farmer motivation ($\lambda = 0.97$), intrinsic motivation ($\lambda = 0.80$) so that the influence of intrinsic motivation and extrinsic motivation has the greatest potential to increase farmer motivation. Intrinsic motivation is an impulse that comes from a farmer. Decision making does not occur in a vacuum, meaning that needs are influenced by certain characteristics and situations (Domeier et al., 2018; Ryan & Deci, 2000). Farmers also look for other options until their needs are met so that the available options are not only assessed based on the potential to achieve goals, but also based on the potential to meet their needs.

The research results show that the motivation of farmers to run soybean farming is a choice to utilize land when they cannot grow other commodities. Farmers' understanding regarding soybean plants is that this plant does not require too much water but is adaptive to agroecosystem conditions in dry land. This is a rational choice for farmers considering the condition of the agroecosystem which is dominated by dry land. Research result Sinclair et al. (2014) in Africa shows that soybeans can achieve high productivity even though water availability is insufficient.

Another motivation for running a soybean farming business is efforts to implement government programs. The government provides seed and fertilizer assistance to farmers who want to run soybean farming. The program being implemented is an effort to reduce the government's dependence on soybean imports because in Indonesia soybeans are one of the important foods which are usually processed into other foods, for example tofu which is widely consumed by the public.

The effect of farmers' rationality on income. Economic rationality is the indicator that most strongly reflects farmers' rationality, namely economic rationality ($\lambda = 0,89$), social rationality ($\lambda = 0,85$), dan technological rationality ($\lambda = 0,80$) so that the influence of economic rationality, social rationality and technological rationality has the greatest potential to increase farmers' rationality. The results of the analysis show that the directional coefficient has a positive sign, meaning that the more rational farmers are in cultivating soybeans, which is reflected by the higher economic rationality, social rationality and technological rationality, the higher the farmer's income.

Every farmer will of course always consider the pros and cons of the farming activities he carries out. Farmers will cultivate commodities that are profitable and obtain adequate income from their farming. The results of interviews with farmers revealed that the soybean business they run is not a main farming business so it is not the main source of income. This is what causes production to not be optimal as a result of farmers' not yet optimal mitigation efforts to avoid the risk of failure in soybean farming. Efforts to minimize the risk of loss are made by some farmers by harvesting soybeans when they are still young. Hindarti et al. (2021); Nmadu et al. (2012); Shen & Odening (2013); Sulewski & Kloczko-Gajewska (2014); Yusuf et al. (2021), This is a form of adaptation carried out by farmers to minimize the risk of loss or crop failure, which is a form of economic rationality.

Soybean planting in rain-fed lowland paddy fields is usually carried out on land owned by themselves or controlled by farmer groups, and some are planted on Perhutani land and land owned by plantation companies, which are handed over to the community to plant and use, with an agreement not to plant perennial crops and cassava. The company does not demand any fees or rent from the farmers managing the land, but only entrusts the land to be looked after and maintained.

One form of social rationality carried out by soybean farmers at the research location is related to land conditions, agroecosystems that are suitable for developing soybeans, namely rainfed paddy fields, dry land (fields, mixed plantations, and plantations), and abandoned dry land (shrub forests, bushes, and reed/grass fields). Farmers usually use the Grobogan and Anjasmoro varieties which are adaptive to the conditions of their agroecosystem. Shea et al. (2020); Sinclair et al. (2014); Song et al. (2016) adding that the existential condition of humanity is currently becoming more complex, when the temporality of life faces ecological erosion and thermodynamic conditions of sustainability so that the function of environmental rationality becomes something important.

Farmers sell most of their soybean production to farmer groups who then resell it to agents who also act as wholesalers. Good quality soybeans will be used for seeds, while medium and low quality soybeans will be sold to tofu and tempeh producers. Based on this, the income received by soybean farmers ranges from IDR 9,850,000 to IDR 10,478,000 per hectare.

Conclusions. Based on the research results, it can be concluded as follows:

1. Farmer characteristics as reflected by age, education level and family dependents are positive and significant related to farmer motivation as reflected by intrinsic motivation and extrinsic motivation.

2. Farmer characteristics as reflected by age, education level and family dependents have a positive and significant effect on farmer rationality as reflected by social rationality, economic rationality, and technological rationality.

3. Farmer motivation as reflected by intrinsic motivation and extrinsic motivation has a positive and significant effect on farmer rationality as reflected by social rationality, economic rationality, and technological rationality.

4. Farmers' rationality as reflected by social rationality, economic rationality, and technological rationality has a positive and significant effect on income.

References

1. Ali, M. S. S., Bakri, R., Rukmana, D., Demmallino, E. B., Salman, D., & Marsuka. (2020). Farmers rasionality in doing land conversion. *IOP Conference Series: Earth and Environmental Science*, 486(1), 1–7. https://doi.org/10.1088/1755-1315/486/1/012017

2. Bahta, S., Wanyoike, F., Katjiuongua, H., & Marumo, D. (2017). Characterisation of food security and consumption patterns among smallholder livestock farmers in Botswana. *Agriculture and Food Security*, 6(1). https://doi.org/10.1186/s40066-017-0145-1

3. Balogh, P., Bujdos, A., Czibere, I., Fodor, L., Gabnai, Z., Kovach, I., Nagy, J., & Bai, A. (2020). Main motivational factors of farmers adopting precision farming in Hungary. *Agronomy*, *10*(4), 2–19. https://doi.org/10.3390/AGRONOMY10040610

4. Boyabatli, O., Nasiry, J., & Zhou, Y. H. (2019). Crop planning in sustainable agriculture: Dynamic farmland allocation in the presence of crop rotation benefits. *Management Science*, *65*(5), 2060–2076. https://doi.org/10.1287/mnsc.2018.3044

5. BPS. (2019). *Statistik Pertanian Indonesia* (A. A. Susanti & B. Waryanto, Eds.). Pusat Data dan Sistem Informasi Pertanian Kementerian Pertanian Republik Indonesia.

6. BPS. (2020). Statistik Indonesia. Badan Pusat Statistik.

7. BPS. (2021). Indikator Kesejahteraan Rakyat. www.freepik.com/BPS

8. Burns, E. A. (2021). Regenerative Agriculture farmer motivation, environment and climate improvement. *Policy Quarterly*, *17*(3), 54–60.

9. Cordaro, F., & Desdoigts, A. (2021). Bounded rationality, social capital and technology adoption in family farming: Evidence from Cocoa-tree crops in Ivory Coast. *Sustainability* (*Switzerland*), *13*(7483), 1–20. https://doi.org/10.3390/su13137483

10. Davis, B., Di Giuseppe, S., & Zezza, A. (2017). Are African households (not) leaving agriculture? Patterns of households' income sources in rural Sub-Saharan Africa. *Food Policy*, 67, 153–174. https://doi.org/10.1016/j.foodpol.2016.09.018

11. Demartini, E., Gaviglio, A., & Pirani, A. (2017). Farmers' motivation and

perceived effects of participating in short food supply chains: Evidence from a North Italian survey. *Agricultural Economics (Czech Republic)*, 63(5), 204–216. https://doi.org/10.17221/323/2015-AGRICECON

12. Didorenko, S. V., Abugaliyeva, A. I., Yerzhebayeva, R. S., Plotnikov, V. G., & Ageyenko, A. V. (2021). Monitoring quality and yield capacity of soybean varieties during the creation of various ecotypes in Kazakhstan. *Agrivita*, 43(3), 558–568. https://doi.org/10.17503/agrivita.v43i3.2799

13. Domeier, M., Sachse, P., & Schäfer, B. (2018). Motivational reasons for biased decisions: The sunk-cost effect's instrumental rationality. *Frontiers in Psychology*, *9*, 1–11. https://doi.org/10.3389/fpsyg.2018.00815

14. Firdaus, R. B. R., Leong Tan, M., Rahmat, S. R., & Senevi Gunaratne, M. (2020). Paddy, rice and food security in Malaysia: A review of climate change impacts. In *Cogent Social Sciences* (Vol. 6, Issue 1). https://doi.org/10.1080/23311886.2020.1818373

15. Gravitiani, E., Daerobi, A., & Susilowati, F. (2020). Crop insurance as farmers adaptation for climate change risk on agriculture in Surakarta residency-Indonesia. *Int. J. Trade and Global Markets*, *13*(2), 251–266.

16. Hair, J. F. J., Black, W. C., Babin, B. J., & Anderson, R. E. (2010). *Multivariate Data Analysis* (7th ed.). Pearson Prentice Hall.

17. Harsono, A., Harnowo, D., Ginting, E., & Adi Anggraeni Elisabeth, D. (2022). Soybean in Indonesia: Current Status, Challenges and Opportunities to Achieve Self-Sufficiency. In *Legumes Research* (Vol. 1). Intech Open. https://doi.org/10.5772/intechopen.101264

18. Hindarti, S., Rohmatul Maula, L., & Khoiriyah, N. (2021). Income risk and the decision on onion farming. *SOCA: Jurnal Sosial Ekonomi Pertanian*, *15*(1), 202–209. https://doi.org/10.24843/soca.2021.v15.i01.p18

19. Hu, M., Liu, Y., & Wang, W. (2019). Socially beneficial rationality: The value of strategic farmers, social entrepreneurs, and for-profit firms in crop planting decisions. *Management Science*, 65(8), 3654–3672. https://doi.org/10.1287/mnsc.2018.3133

20. Hyland, J. J., Jones, D. L., Parkhill, K. A., Barnes, A. P., & Williams, A. P. (2016). Farmers' perceptions of climate change: identifying types. *Agriculture and Human Values*, *33*(2), 323–339. https://doi.org/10.1007/s10460-015-9608-9

21. Khanal, U., Wilson, C., Hoang, V. N., & Lee, B. (2018). Farmers' adaptation to climate change, its determinants and impacts on rice yield in Nepal. *Ecological Economics*, *144*, 139–147. https://doi.org/10.1016/j.ecolecon.2017.08.006

22. Kuok Ho Daniel Tang. (2019). Climate change and Paddy Yield in Malaysia: A short communication. *Global Journal of Civil and Environmental Engineering*, July, 14–19. https://doi.org/10.36811/gjcee.2019.110003

23. Macours, K. (2013). Volatility, agricultural risk, and household poverty: Micro-evidence from randomized control trials. *Agricultural Economics (United Kingdom)*, 44(SUPPL1), 79–84. https://doi.org/10.1111/agec.12052

24. Maican, S. S., Muntean, A. C., Pastiu, C. A., Stepien, S., Polcyn, J., Dobra,

I. B., Darja, M., & Moisa, C. O. (2021). Motivational factors, job satisfaction, and economic performance in romanian small farms. *Sustainability (Switzerland)*, *13*(11). https://doi.org/10.3390/su13115832

25. Mellon-Bedi, S., Descheemaeker, K., Hundie-Kotu, B., Frimpong, S., & Groot, J. C. J. (2020). Motivational factors influencing farming practices in northern Ghana. *NJAS - Wageningen Journal of Life Sciences*, 92(100326), 1–13. https://doi.org/10.1016/j.njas.2020.100326

26. Menozzi, D., Fioravanzi, M., & Donati, M. (2015). Farmer's motivation to adopt sustainable agricultural practices. *Bio-Based and Applied Economics*, 4(2), 125–147. https://doi.org/10.13128/BAE-14776

27. Murithi, H. M., Beed, F., Tukamuhabwa, P., Thomma, B. P. H. J., & Joosten, M. H. A. J. (2016). Soybean production in Eastern and Southern Africa and threat of yield loss due to soybean rust caused by phakopsora pachyrhizi. *Plant Pathology*, 65(2), 176–188. https://doi.org/10.1111/ppa.12457

28. Mutea, E., Bottazzi, P., Jacobi, J., Kiteme, B., Speranza, C. I., & Rist, S. (2019). Livelihoods and Food Security Among Rural Households in the North-Western Mount Kenya Region. *Frontiers in Sustainable Food Systems*, *3*. https://doi.org/10.3389/fsufs.2019.00098

29. Ndhleve, S., Dapira, C., Kabiti, H. M., Mpongwana, Z., Cishe, E. N., Dominic, M., Nakin, V., Shisanya, S., & Walker, K. P. (2021). Household Food Insecurity Status and Determinants: The Case of Botswana and South Africa. *AGRARIS: Journal of Agribusiness and Rural Development Research*, 7(2), 207–224.

30. Nephawe, N., Mwale, M., Zuwarimwe, J., & Tjale, M. M. (2021). The impact of water-related challenges on rural communities food security initiatives. *Agraris*, 7(1), 11–23. https://doi.org/10.18196/agraris.v7i1.9935

31. Nmadu, J. N., Eze, G. P., & Jirgi, A. J. (2012). Determinants of risk status of small scale farmers in Niger State, Nigeria. *British Journal of Economics, Management* & *Trade*, 2(2), 98–108. https://doi.org/https://doi.org/10.9734/bjemt/2012/1284

32. Ntshangase, N. L., Muroyiwa, B., & Sibanda, M. (2018). Farmers' perceptions and factors influencing the adoption of no-till conservation agriculture by small-scale farmers in Zashuke, KwaZulu-Natal province. *Sustainability* (*Switzerland*), *10*(2). https://doi.org/10.3390/su10020555

33. Nwokolo, E. E. (2015). The influence of educational level on sources of income and household food security in alice, Eastern Cape, South Africa. *Journal of Human Ecology*, 52(3), 208–217. https://doi.org/10.1080/09709274.2015.11906944

34. Omotesho, O. A., Adewumi, M. O., Adewumi, M. O., & Fadimula, K. S. (2010). Food security and poverty of the rural households in Kwara State, Nigeria. *Libyan Agriculture Research Center Journal International*, 1(1), 56–59. https://www.researchgate.net/publication/46473090

35. Ozdemir, H. O., Kan, M., Dogan, H. G., & Kan, A. (2021). Intrinsic motivation for creativity of agricultural holdings in Kirşehir Province of Turkey. *Ciencia Rural*, *51*(3), 1–15. https://doi.org/10.1590/0103-8478cr20200112

36. Park, Y. H., Choi, S. H., Kwon, Y. J., Kwon, S. W., Kang, Y. J., & Jun, T. H. (2023). Detection of soybean insect pest and a forecasting platform using deep learning with unmanned ground vehicles. *Agronomy*, *13*(2), 1–16. https://doi.org/10.3390/agronomy13020477

37. Ruhyana, N. F., Essa, W. Y., & Mardianis. (2020). Sociodemographic factors affecting household food security in Sumedang regency West Java province. *Agraris: Journal of Agribusiness and Rural Development Research*, 6(1), 38–51. https://doi.org/10.18196/agr.6189

38. Ryan, R. M., & Deci, E. L. (2000). Intrinsic and Extrinsic Motivations: Classic Definitions and New Directions. *Contemporary Educational Psychology*, 25(1), 54–67. https://doi.org/10.1006/ceps.1999.1020

39. Sayaka, B., Swastika, D. K. S., & Saputra, Y. H. (2021). Challenges of soybean self-sufficiency policy in Indonesia. *IOP Conference Series: Earth and Environmental Science*, 648(1), 1–9. https://doi.org/10.1088/1755-1315/648/1/012035

40. Seok, J. H., Moon, H., Kim, G. S., & Reed, M. R. (2018). Is aging the important factor for sustainable agricultural development in Korea? Evidence from the relationship between aging and farm technical efficiency. *Sustainability* (*Switzerland*), *10*(7), 2–15. https://doi.org/10.3390/su10072137

41. Setiawan, I. (2012). Dinamika Pemberdayaan Petani: Sebuah Refleksi dan Generalisasi Kasus di Jawa Barat. Widya Padjadjaran.

42. Shea, Z., M. Singer, W., & Zhang, B. (2020). Soybean Production, Versatility, and Improvement. In *Legume Crops*. IntechOpen. https://doi.org/10.5772/intechopen.91778

43. Shen, Z., & Odening, M. (2013). Coping with systemic risk in index-based crop insurance. *Agricultural Economics (United Kingdom)*, 44(1), 1–13. https://doi.org/10.1111/j.1574-0862.2012.00625.x

44. Sinclair, T. R., Marrou, H., Soltani, A., Vadez, V., & Chandolu, K. C. (2014). Soybean production potential in Africa. *Global Food Security*, *3*(1), 31–40. https://doi.org/10.1016/j.gfs.2013.12.001

45. Skoufias, E., Bank, W., Rabassa, M., & Olivieri, S. (2011). *The poverty impacts of climate change: A review of the evidence*. https://www.researchgate.net/publication/228289405

46. Song, W., Yang, R., Wu, T., Wu, C., Sun, S., Zhang, S., Jiang, B., Tian, S., Liu, X., & Han, T. (2016). Analyzing the effects of climate factors on soybean protein, oil contents, and composition by extensive and high-density sampling in China. *Journal of Agricultural and Food Chemistry*, *64*(20), 4121–4130. https://doi.org/10.1021/acs.jafc.6b00008

47. Sulewski, P., & Kloczko-Gajewska, A. (2014). Farmers' risk perception, risk aversion and strategies to cope with production risk: An empirical study from Poland. *Studies in Agricultural Economics*, *116*(3), 140–147. https://doi.org/10.7896/j.1414

48. Suprianto, H., Ravaie, E., Irianto, S. G., Susanto, R. H., Schultz, B., Suryadi,

F. X., & van Den Eelaart, A. (2010). Land and water management of tidal lowlands: Experiences in Telang and Saleh, South Sumatra. *Irrigation and Drainage*, *59*(3), 317–335. https://doi.org/10.1002/ird.460

49. Switek, S., & Sawinska, Z. (2017). Farmer rationality and the adoption of greening practices in Poland. *Scientia Agricola*, 74(4), 275–284. https://doi.org/10.1590/1678-992X-2016-0167

50. Vaghefi, N., Shamsudin, M. N., Radam, A., & Rahim, K. A. (2016). Impact of climate change on food security in Malaysia: economic and policy adjustments for rice industry. *Journal of Integrative Environmental Sciences*, *13*(1), 19–35. https://doi.org/10.1080/1943815X.2015.1112292

51. Widhiningsih, D. F. (2020). Young farmers' motivation and participation in horticultural organic farming in Yogyakarta, Indonesia. *International Journal of Social Ecology and Sustainable Development*, 11(1), 45–58. https://doi.org/10.4018/IJSESD.2020010104

52. Xiaoming, Z., & Qiong, L. (2018). A brief introduction of main deseas and insect pests in soybean production in the global top five soybean production countries. *Plant Diseases and Pests*, 9(1), 17–21. https://doi.org/10.19579/j.cnki.plant-d.p.2018.01.004

53. Yunita, Ginting B, Asngari Pang S, Susanto Joko, & Amanah Siti. (2011). Ketahanan pangan dan mekanisme koping rumah tangga petani padi sawah lebak berdasarkan status kepemilikan lahan. *Jurnal Ilmu Keluarga & Konseling*, *4*(1), 21–29. https://doi.org/https://doi.org/10.24156/jikk.2011.4.1.21

54. Yusuf, M. N., Isyanto, A. Y., & Sudradjat, S. (2021). Factors that influence farmer's behavior towards risk. *E3S Web of Conferences*, 226, 1–6. https://doi.org/10.1051/e3sconf/202122600030

55. Yusuf, M. N., & Yulianeu, A. (2023). Energizing organizational learning and organizational performance: Human capital theory perspective. *Quality - Access to Success*, 24(192), 82–93. https://doi.org/10.47750/QAS/24.192.11

56. Zafirovski, M. (2014). Rational choice requiem: The decline of an economic paradigm and its Implications for sociology. *American Sociologist*, 45(4), 432–452. https://doi.org/10.1007/s12108-014-9230-0

57. Zafirovski, M. (2016). Toward economic sociology/socio-sconomics? Sociological components in contemporary economics and implications for sociology. *American Sociologist*, 47(1), 56–80. https://doi.org/10.1007/s12108-015-9289-2

58. Zeweld, W., Van Huylenbroeck, G., Tesfay, G., & Speelman, S. (2017). Smallholder farmers' behavioural intentions towards sustainable agricultural practices. *Journal of Environmental Management*, 187, 71–81. https://doi.org/10.1016/j.jenvman.2016.11.014

59. Zhang, R., Mu, Y., Li, X., Li, S., Sang, P., Wang, X., Wu, H., & Xu, N. (2020). Response of the arbuscular mycorrhizal fungi diversity and community in maize and soybean rhizosphere soil and roots to intercropping systems with different nitrogen application rates. *Science of the Total Environment*, 740, 1–15. https://doi.org/10.1016/j.scitotenv.2020.139810

2. Bukti Konfirmasi Review dan Hasil Review Pertama (27 Februari 2024)



(no subject)

Agricultural and Resource Economics E-Journal <editor.are.journal@gmail.com> To: muhamadnurdinyusuf@unigal.ac.id 27 February 2024 at 20:47

Dear authors, Warm greetings!

Based on the results of preliminary review, your article needs improvement:

1. A new rubric has been introduced in the article. Please add the rubrics that are missing.

- 1. INTRODUCTION
- 2. LITERATURE REVIEW
- 3. METHODOLOGY
- 4. RESULTS
- 5. DISCUSSION
- 6. CONCLUSIONS
- 7. LIMITATIONS AND FUTURE RESEARCH
- Funding: (if needed)
- Acknowledgments: (if needed)
- Conflicts of interest: The authors declare no conflict of interest.
- REFERENCES
- 2. The annotation should be increased, in particular due to the Results.
- 3. The purpose of the abstract and the text of the article should be identical.
- 4. Conclusions need to be increased.

5. Please make sure that analysis of the latest research and, accordingly, References contains not less than 50% of the total modern (2017-2024) articles from journals indexed in Scopus and/or Web of Science. Sources must be updated.

6. According to the results of the analysis of the publications, you should identify the gaps that your article is aimed at filling (before formulating the purpose of the research).

7. It is necessary to expand the conclusions by adding numerical indicators based on the results of the study. What is the contribution of this study to the development of theory?

8. Please add research limitations and research perspectives.

Any revisions should be clearly highlighted in a certain color.

Best regards, Editorial Board of Agricultural and Resource Economics https://are-journal.com 3. Bukti Konfirmasi Submit Revisi Pertama, Respon Kepada Reviewer, dan Artikel yang Diresubmit (15 Maret 2024)



(no subject)

Muhamad Nurdin Yusuf <muhamadnurdinyusuf@unigal.ac.id> To: Agricultural and Resource Economics E-Journal <editor.are.journal@gmail.com> 15 March 2024 at 22:12

Below I submit the results of the revision of the manuscript which has been corrected according to suggestions. Thank You

[Quoted text hidden]

m 761-Article Text-1496-1-2-20231228.docx 449K

JEL:

Dedi Djuliansah¹, Trisna Insan Noor², Zulfikar Noormansyah¹, Muhamad Nurdin Yusuf³

¹Post Graduate Program Siliwangi University ²Faculty of Agriculture Padjadjaran University ³Faculty of Agriculture Galuh University ^{1,2,3}Indonesia

RATIONALITY OF SOYBEAN FARMERS: THE FINDINGS FROM RAINFED FIELD AGROECOSYSTEMS IN TASIKMALAYA, INDONESIA

Purpose. This research aims to examine the factors that influence the rationality and income of soybean farmers, especially in rain fed field agroecosystems.

Methodology / approach. The research was designed quantitatively with a type of survey on 263 soybean farmers from a total population of 768 farmers spread across Jatiwaras and Pancatengah subdistricts, Tasikmalaya Regency, which is one of the centers for soybean development in West Java. The determination of the farmer sample was carried out proportionally randomly using the Slovin formula with an error rate of 5 percent. The data analyzed is primary data obtained directly from farmers using a questionnaire with a Likert scale consisting of 5 answer choices. The analytical tool used is SEM (Structural Equation Model) with AMOS to determine the influence between variables.

Results. The research results show that: 1) Farmer characteristics have a significant positive relationship with farmer motivation; 2) Farmer characteristics have a significant positive effect on farmer rationality; 3) Farmer motivation has a significant positive effect on farmer rationality; 4) Farmer rationality has a significant positive effect on income.

Originality / scientific novelty. This research focuses more on the rationality of small farmers in Indonesia, many of whom have structural weaknesses that are limitations in running soybean farming, and whether this farmer's rationality can increase their income.

Practical value / implications. Special attention is needed from the government so that soybean farming can be sustainable so that it can reduce dependence on imports. This can be implemented through a price policy mechanism that favors farmers, optimizing the role of cooperative institutions which can position farmers as price makers which in turn will increase farmers' motivation to be able to run profit-oriented soybean farming.

Key words: agroecosystem, farmer rationality, income, soybean

1. INTRODUCTION. Small farmers, especially in developing countries, are a group of poor people in rural areas who are faced with the problem of income uncertainty, one of which is caused by climate change (Hu et al., 2019; Khanal et al., 2018; Tang, 2019; Thiede & Gray, 2017). Climate change not only poses a risk to food security as a result of water shortages in the dry season and excess water in the rainy season, but can further impact the welfare of society, especially small farmers who have limited land ownership and low education (Gravitiani et al., 2020; Yusuf et al., 2021).

Vol. , No. , 202_

ISSN 2414-584X

Commented [MY1]: It has been repaired according to suggestions

Soybeans are one of the many types of plants cultivated as a provider of staple foods as well as a source of protein (Zhang et al., 2020). Apart from being needed by the food industry, soybeans are also needed by the animal feed industry. As a food source, soybeans act as a very important source of vegetable protein in order to improve people's nutrition, because apart from being safe for health, it is also relatively cheap compared to animal protein sources (Park et al., 2023; Sayaka et al., 2021; Shea et al., 2020; Xiaoming & Qiong, 2018).

The need for soybeans in Indonesia continues to increase along with population growth and the need for industrial raw materials for food processing such as tofu, tempeh, soy sauce, soy milk, tauco, snacks, and so on which in 2020, the average level of soybean consumption will be around 11-12kg/capita/year (Harsono et al., 2022; Sayaka et al., 2021). According to BPS (2019, 2020), soybean production in Indonesia is only 982,598 tons, which is not comparable to domestic demand which reaches 3,600,000 tons, so it is necessary to import 2.6 million tons, this is more due to the low productivity of soybeans at the farmer level, which is the average over the last 10 years (2010-2020) only reached 1.50-1.54 tons per hectares. According to Harsono et al. (2022); Shea et al. (2020); Xiaoming & Qiong (2018), the low productivity of soybeans is caused by: a) high competition for land use; b) low stability of crop yields because soybeans are very susceptible to pests and disease attacks; c) efforts to expand planting areas have not been successful; d) low quality of seeds used; e) the soybean trading system is less conducive; f) less intensive cultivation techniques, and g) low profits from soybean farming compared to other crop farming. This productivity has not been achieved as a result of the use of production facilities that are not in accordance with the recommendations. This huge productivity gap provides an opportunity to increase production by increasing productivity at the farm level (Didorenko et al., 2021; Yanuarti et al., 2019).

Soybeans can be planted in almost all agroecosystems, both paddy fields and land, one of which is West Java Province which is one of the soybean development areas in Indonesia. According to (BPS, 2019), the agroecosystem conditions on the island of Java really support the development of soybeans in Indonesia, which is supported by the potential for paddy fields of 3.8 million hectares and land land of 2.6 million hectares. Harsono et al. (2022); Xiaoming & Qiong (2018), on irrigated paddy fields, soybeans can be planted using a paddy-soybean planting system, and a paddy-soybean planting system on non-irrigated paddy fields. The main obstacle to cultivating soybeans on optimal land is competition with other commodities that have more land, economic value, especially corn (Sayaka et al., 2021; Seok et al., 2018).

One of the soybean development areas in Indonesia is in Tasikmalaya Regency, West Java Province. Soybean production in Tasikmalaya Regency from 2011 - 2015 has increased by 131 percent, from 2,807 tons in 2011 to 6,476 tons in 2015, with an average annual increase of 38 percent. In addition, the average productivity is high, even some sub-districts with soybean production centers have higher productivity than the productivity of West Java Province and the national. The average soybean productivity in West Java is 1.63 tons per hectare, while the national average soybean

Vol. , No. , 202_

2

productivity is 1.56 tons per hectare (BPS, 2020). The high increase in production and productivity shows that Tasikmalaya Regency has the potential for developing a large and sustainable soybean agribusiness to contribute to the national soybean self-sufficiency program. With limited land and water, farmers in Tasikmalaya Regency have acted rationally in cultivating soybeans and whether the farmers' rationality can improve their income? This research aims to examine the factors that influence the rationality and income of soybean farmers, especially in rain fed field agroecosystems.

2. LITERATURE REVIEW. Soybean productivity is locally specific, determined by the agroecological characteristics of the planting area. Didorenko et al. (2021); Shea et al. (2020); Xiaoming & Qiong (2018) state that soybean productivity is generally influenced by the use of superior soybean varieties and the application of soybean cultivation technology in accordance with recommendations or suggestions. Specific land conditions have consequences that demand rational actions by farmers in managing the right timing of planting and harvesting. This is necessary because planting and harvesting time planning can be a determinant of the success of farming. Ali et al. (2020); Cordaro & Desdoigts (2021); Hu et al. (2019); Yusuf et al. (2021) stated that in farming activities it is often found that many farmers carry out farming activities based on habit and experience alone so that rationality is often ignored. This can be caused by the existence of several problems among farmers, such as limited capital and the difficulty of obtaining production facilities that influence farmers in making decisions. Therefore, the rationality of farmers is needed in doing farming as an effort to obtain maximum profits.

With the limited availability of land and water, namely rain-fed lowland paddy fields, farmers will usually consider their decision to carry out soybean farming more by prioritizing rationality which aims to obtain higher income with the technology they have mastered. According to (Harsono et al., 2022), soybean productivity in Indonesia using farmer technology is still relatively low, ranging from 1.5 - 1.8 tonnes per hectare, even though if farmers use advanced technology the potential productivity that can be achieved in the lowlands is 3 tonnes per hectare. The rationality of a farmer is not entirely related to maximizing the economy in his farming business, but also considering the social (cultural) and environmental benefits of his decision making to carry out soybean farming. This was emphasized by Setiawan (2012) that farmers actually have high fighting power and adaptation by always being creative and innovating on top of local independence. The diversity of knowledge, technological wisdom and local resources is a fact of the empowerment of the founders and generations of farmers. Based on the search for previous research results, the following hypothesis can be formulated:

H1: Farmer characteristics have a positive corelated and significant on farmer motivation.

The characteristics of farmers are many and varied, but the most important are age, education and family responsibilities (Seok et al., 2018). Age is related to motivation, this means that the more productive the age, the stronger the motivation of farmers to run a business and adopt a technology. Maican et al. (2021); Mellon-Bedi

3

Vol. , No. , 202_

Commented [MY2]: The purpose research objective has been with the abstract
Commented [MY3]: It has been repaired according to

suggestions

et al. (2020); Switek & Sawinska (2017), not only includes meeting the living needs of farmers, but is also related to increasing the need for agricultural production facilities and infrastructure. Likewise with education, the higher a person's level of education causes greater insight and knowledge so that access to obtain something will be more open (Ozdemir et al., 2021; Widhiningsih, 2020). The increasing number of family responsibilities causes the burden of life on farmers to become more numerous and varied, this of course is a demand for farmers to be able to work harder in an effort to meet their family's living needs (Demartini et al., 2017).

H2: Farmer characteristics have a positive effect and significant to farmer rationality.

In a sociological approach, age plays an important role in determining a decision, this is more because age determines a person's level of maturity (Hu et al., 2019). Mature farmers tend to think more rationally than younger farmers. In making decisions, farmers with higher education tend to be more careful by considering the various risks they may face (Cordaro & Desdoigts, 2021; Domeier et al., 2018; Switek & Sawinska, 2017).

H3: Farmer motivation have a positive effect and significant to farmer rationality.

Usually farmers are motivated to cultivate a type of plant if the plant has a low risk but can provide added value for farmers (Yusuf et al., 2021). Motivation itself is an impulse from within itself as a result of a demand, both economic and non-economic, which can be carried out through rational thinking (Balogh et al., 2020; Cordaro & Desdoigts, 2021; Hu et al., 2019). Cordaro & Desdoigts (2021), stated that farmers will adopt a technology after going through stages of rational thinking that can be profitable.

H4: Farmer rationality have a positive effect and significant to income.

Farmers' rationality is very important so that they can adopt technology in the agricultural sector. Cordaro & Desdoigts (2021); Hu et al. (2019), farmers who think rationally will be easier to persuade to abandon old conventional methods and replace them with new technology that can increase income. Several studies show that farmers who are younger and more advanced in thinking can run businesses better (Ali et al., 2020; Boyabatli et al., 2019; Switek & Sawinska, 2017).

3. METHODOLOGY. The research was designed quantitatively using a survey method on 263 farmers who cultivate soybeans on land out of a total of 768 farmers spread across Jatiwaras and Pancatengah subdistricts, Tasikmalaya. The research location was determined deliberately with the consideration that it is one of the soybean development areas in Indonesia. The sample of farmers was determined randomly using the Slovin formula with an error rate of 5 percent, which was determined proportionally.

The data used in this study consisted of primary data and secondary data. Primary data is data obtained directly from soybean farmers using interview techniques using a questionnaire guide, and FGD (Focus Group Discussion). Meanwhile, secondary data was obtained from related offices and agencies, journals, books and other data sources.

Data processing and analysis were performed using descriptive statistics and inferential statistics with multiple linear regressions to determine the functional

4

Vol. , No. , 202_

ISSN 2414-584X

Commented [MY4]: It has been repaired according to suggestions

Agricultural and Resource Economics: International Scientific E-Journal http://are-journal.com

relationship between variables. The multiple linear regression equation models in this				
study are as follows:				
Model 1: $Y_1 = \beta_1 X_1 + \beta_2 X_2 + e$	(1)			
	(2)			
Notification:				
Y ₁ : Farmer rationality				
Y_2 : Income				
β_1, β_2 : Coefficient of regression				
X_1 : Farmer characteristic				
X ₂ : Farmer motivation				
e : Error				

The analysis tool used SEM (Structural Equation Model) with the AMOS program version 18.0. SEM is a multivariate statistical technique combining factor analysis and regression (correlation) analysis, which aims to examine the relationship between variables in a model, both indicators and constructs, or relationships between constructs. The structural equation model would produce indicators that support the proposed model. Hair et al. (2010) write that there are 7 (seven) stages of structural equation model and analysis: (1) theoretical model development; (2) compiling a path diagram; (3) converting the path diagram into a structural equation; (4) selecting an input matrix for data analysis; (5) assess model identification; (6) evaluate the model estimation, and; (7) interpretation of the model as can be seen in Figure 1.

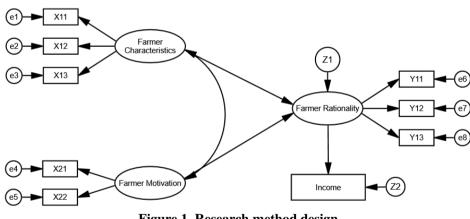


Figure 1. Research method design

Source: AMOS output.

Figure 1 showed that rationality (Y_1) as an endogenous latent variable as measured by indicators social rationality (Y_{11}) , economic rationality (Y_{12}) , and technological rationality (Y_{13}) meanwhile income (Y_2) as manifest variable. This endogenous latent variable is influenced by exogenous latent variables. The exogenous latent variables included the characteristics of farmers (X_1) as measured by indicators age (X_{11}) , education (X_{12}) , and family depends (X_{13}) . The exogenous latent variables of

5

motivation (X_2) were measured by the indicators internal motivation (X_{21}) and external motivation (X_{22}) . Both of variable endogenous and exogenous involved in latent variable have correlated each other, therefore the proper analysis tool is SEM. SEM is a multivariate statistical technique that combines factor analysis and regression (correlation) analysis, which aims to examine the relationship between variables in a model, both indicators and constructs, or relationships between constructs. This study proposed four hypotheses:

- H1: Farmer characteristics have a positive corelated and significant on farmer motivation.
- H2: Farmer characteristics have a positive effect and significant to farmer rationality.
- H2: Farmer motivation have a positive effect and significant to farmer rationality.
- **II**A. Former notivation have a positive effect and significant to farmer fatte
- H4: Farmer rationality have a positive effect and significant to income.

The test type is two tailed: positive and negative area of hypothesis. In more detail, the latent variables and indicators can be seen in Table 1.

		- Ta
	e variables and indicators in mode	
Latent and Manifest Variable	Indicators	Scale
		1. Low
	Age	2. Medium
_		3. High
		1. Low
Farmer characteristics (X1)	Education	2. Medium
		3. High
		1. Low
	Family dependents	2. Medium
		3. High
		1. Low
	Internal motivation	2. Medium
		3. High
Farmer motivation (X ₂)		1. Low
	External motivation	2. Medium
		3. High
Farmer rationality (Y ₁)		1. Low
	Social rationality	2. Medium
	-	3. High
		1. Low
	Economic rationality	2. Medium
		3. High
		1. Low
	Technological rationality	2. Medium
	· ·	3. High
		1. Low
Income (Y ₂)	Income obtained from soybean farming	2. Medium
		3. High

Source: authors' development.

The variables studied in this study were farmer characteristics, farmer motivation,

Vol. , No. , 202_

ISSN 2414-584X

farmer rationality, and income, measured through question items with a 5-point Likert Scale. The method of data analysis used in this study uses descriptive analysis.

4. RESULTS. Farmers' characteristics. The farmers' characteristics which are the leading research in this present study, have consisted of age, education level, experience, and family dependent.

			Table 2
Characteristics of soybean	farmers' in Tasikn	nalaya, Indonesia	
Description	Amount (person)	Percentage (%)	_
1 Age (year)			
a. 15 - 64	227	96	
b. ≥ 65	36	4	
Total	263	100	
2 Education level			
a. Elementary	215	82	
b. Junior	46	17	
c. Senior	2	1	_
Total	263	100	
3 Experience (year)			
a. 5 - 20	143	54	
b. 21 - 35	112	43	
c. 36 - 50	8	3	
	263	100	
4 Family dependents (person)			
a. 1 - 3	221	84	
b. 4 - 6	42	16	
Total	263	100	
14 6 1 1 4 1 (6	0000		_

Commented [MY5]: It has been repaired according to suggestions

Source: results of primary data processing (2023).

Table 2 shows that farmers' ages range, from 23 to 71 years old, with an average age of 49 years old, so they are in the span of a productive period. Age is one of the factors related to work ability in carrying out farming activities (BPS, 2021; Yusuf & Yulianeu, 2023). The number of samples dominated farmers with low formal education. This is in line with the opinion of (Yusuf et al., 2021), that education is one of the facilitating factors for farming activities, meaning that the higher the education a farmer has, the more knowledge and insight the farmer will have. This problem caused the ability to manage lowland paddy farming to be optimal productivity. Education is related to their access to food because with higher education, the opportunities to get better jobs are getting bigger to generate more significant income (Ekunyi et al., 2019). The land area of farmers ranges from 0.02-0.98 hectares with an average of 0.15 hectares which is in the narrow category with the most dominating amount, whereas Danso et al. (2020); Davis et al. (2017) stated that the land is an asset for farmers in running their or her business which will determine the level of income, the standard of living and welfare. The most dominating are farmers who cultivate soybeans with a relatively narrow land area, and most of them are rainfed lowland paddy fields and even then they are not all soybean planted. Meanwhile, land belonging

Vol. , No. , 202_

7

to a large soybean group is owned by a farmer group which is managed by a group member.

This condition indicates that the structural weakness of small farmers in rural areas, which in general is narrow land tenure, is still very much attached to the study area. This causes unequal income earned and the production produced by farmers. Farmers with narrow land causes the income they earn is also small. According to Yusuf et al. (2021), the narrow tenure of land owned by farmers causes them to be trapped in the bare for survival, meaning that the farming business that is carried out is only enough to survive.

The experience of farmers' in paddy farming also varies. Range from 7-54 years with an average of 27 years. Experience is the knowledge that humans collect through their minds and then arrange into a patterned form. A person's experience in farming affected the response to accepting new technologies and innovations (Ntshangase et al., 2018). Likewise with farmers, the experience of trying to cultivate soybeans that they have is very helpful in running their farming business to make a profit. Experience is knowledge that humans collect through the use of their minds and then arrange them into patterned forms. A person's experience in farming influences the response in accepting new technology and innovation (Shea et al., 2020; Xiaoming & Qiong, 2018).

This condition shows that the structural weakness of small farmers in rural areas, namely narrow land tenure is still very inherent and causes unequal distribution of income and production. According to Firdaus et al. (2020); Khanal et al. (2018); Tang (2019); Yusuf et al. (2021), the narrow tenure of land owned can result in farmers being trapped in bare for survival.

The family depend ranged from 0-5 people a family with an average of 2 dependents in a family. The small number of dependents of farming families illustrated those small families in rural areas as the main view of farmers' family members. Thus, it is also related to the proverb of the agrarian society's Javanese culture, assuming that "many children, many fortunes" is still believed. Even in fact, the more the number of family members, the greater the burden of living that must be borne by farmers. Davis et al. (2017); Ndhleve et al. (2021); Ruhyana et al. (2020); Xiaoming & Qiong (2018) family size will affect the income per capita and household food consumption expenditure.

Formulation model. To determine the indicators used in the model, Confirmatory Factor Analysis (CFA) was used. From the CFA test, the expected loading factor of each indicator was > 0.5; however, the results showed that there was no indicator that the value of loading factor was less than 0.5. Therefore, all indicators in the model could be used to predict the variable (Table 3).

Agricultural and Resource Economics: International Scientific E-Journal http://are-journal.com

				Table 3.
Converg	gen validity			
	Factor Loading	Р	Note	•
$X_{11} \longrightarrow$ Farmer characteristics	0.889	***	Significant	-
$X_{12} \longrightarrow$ Farmer characteristics	0.898	***	Significant	-
$X_{13} \longrightarrow$ Farmer characteristics	0.953	***	Significant	-
$X_{21} \longrightarrow$ Farmer motivation	0.975	***	Significant	-
$X_{22} \longrightarrow$ Farmer motivation	0.803	***	Significant	-
$Y_{11} \longrightarrow$ Farmer rationality	0.845	***	Significant	-
$Y_{12} \longrightarrow$ Farmer rationality	0.890	***	Significant	_
$Y_{13} \longrightarrow$ Farmer rationality	0.797	***	Significant	_

Source: authors' computation (2023), n = 263, *** (0.001).

Tabel 3 shows that all the indicators used are valid in terms of the loading factor value > 0.5. To test the validity and reliability of exogenous and endogenous latent constructs, CR and AVE were used (Table 4). According to Hair et al. (2010) the construct has good reliability if the value of CR ≥ 0.70 and AVE ≥ 0.50 .

Table 4	

Validity and reliability construct				
Variables.	Reliability Construct	Variance Extracted		
	CR > 70%	AVE > 50%		
Farmer characteristics	72.28%	84.70%		
Farmer motivation	72.60%	81.46%		
Farmer rationality	73.61%	74.68%		
(1) (2022)				

Source: authors' computation (2023).

Table 4 shows good construct validity and reliability for the sample measurement model. The value of convergent validity is greater than 0.5, while the construct reliability value ranges from 0.72 to 0.84, while the value of the validity extracted was more significant than 0.5. The results proved the convergent validity by examining the significance of the loadings factor and the shared variance. The variance captured by the construct should be greater than the measurement error (0.5). The structural equation that was formed explained the causal relationship between changes in income there was a change in farmer characteristics, farmers motivation, and rationality.

The results of SEM assumptions and data processing to test the hypothesis consisting of a multivariate outlier test, multivariate normality test, and multicollinearity test all meet the required assumptions. After it fulfills all the testing assumptions, it can be concluded that the output of the AMOS model, SEM model, and farmer rationality in Tasikmalaya, Indonesia is obtained, as seen in Figure 2.

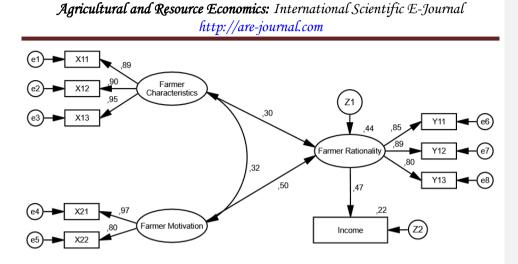


Figure 2. Results of SEM model analysis of farmer rationality in rainfed field agroecosystems

Source: AMOS output.

This condition was reasonable considering that the average age of farmers is in the productive age range. It could work more optimally because it would be supported by adequate physical strength. Therefore, they could access other sources of income outside of soybean farming. After it fulfilled all the testing assumptions, it could be concluded that the output of the AMOS model, SEM model, and farmer rationality in Tasikmalaya, Indonesia is obtained, as seen in Figure 2.

To test the accuracy of the model, model fit index was used and the results is presented in Table 5.

Test results on the feasibility of the full SEM model					
The goodness of Fit Index	Cut-off Value	Result	Conclusion		
Chi-Square	Expected small	61.461	Fit		
Significance Probability	≥ 0.05	0.068	Fit		
RMSEA	≤ 0.08	0.077	Fit		
GFI	≥ 0.90	0.952	Fit		
AGFI	≥ 0.90	0.909	Fit		
CMIN/DF	≤ 2.00	1.803	Fit		
TLI	≥ 0.90	0.978	Fit		
CFI	≥ 0.95	0.984	Fit		
NFI	≥ 0.90	0.962	Fit		

Source: authors' computation (2023), n = 263.

Table 5 showed a good model fit index, GFI, AGFI, TLI, NFI > 0.90, CFI > 0.95, CMIN/DF < 2, RMSEA < 0.08, significance probability > 0.05, and chi-square small, meaning that the model fits the data. Regression estimation for SEM shows that all variables are significant (Table 6), so all hypotheses are accepted.

							Table 6.
		Regression e	stimate				
Va	ariables		b	SE	CR	Р	Note
Farmer characteristics	$< \cdot \cdot >$	Farmer motivation	0.319	0.058	3.413	***	Significant
Farmer characteristics	>	Farmer rationality	0.305	0.060	5.209	***	Significant
Farmer motivation	>	Farmer rationality	0.501	0.081	7.928	***	Significant
Farmer rationality		Income	0.470	0.079	7.679	***	Significant
Source: authors' compute	ation (2	023), n = 263, *** (0	.001).				
Therefore, base	d on '	Table 4 could be	formed	the sta	uctura	l equa	ation of the
exogenous latent vari	able to	the endogenous la	atent var	iable is	as foll	ows:	
$Y_1 = 0.305 X_1 + 0.50$	$1 X_2 +$	e					(3)
$Y_2 = 0.470 Y_1 + e \dots$							(4)
Notification:							
Y_1 : Farmers' rati	ionalit	v					
Y_2 : Income		<u>,</u>					
β_1, β_2 : Coefficient of regression							
X_1 : Farmers' cha	aracter	istic					
X_2 : Farmers' mo							
e : Error							
C . Litor							Table 7.
		Square multiple	correlat	ion			1 4010 7.
		Square multiple		mate	_		
			LSU	mate			

Square manpie	
	Estimate
Farmers' rationality	0.442
Income	0.221
(2022)	

Source: authors' computation (2023).

Table 7 showed that simultaneous influence farmer rationality was explained by farmer characteristics and farmers motivation of 44.2%. The remaining 55.8% is explained by other factors not included in the structural equation model. The factor that has the strongest influence on farmer rationality is reflected by social rationality ($\lambda = 0.85$), economic rationality ($\lambda = 0.89$), and technological rationality ($\lambda = 0.80$) is farmer motivation which is reflected by intrinsic motivation and extrinsic motivation. Intrinsic motivation ($\lambda = 0.97$) and extrinsic motivation ($\lambda = 0.80$). Meanwhile income of farmers was explained by farmer rationality 22.1% and the remaining 87.9% is explained by other factors not include in the structural equation model. The factor that has the strongest influence on income of farmer is farmer rationality ($\lambda = 0.85$), and technological rationality ($\lambda = 0.85$), and technological rationality ($\lambda = 0.80$). Meanwhile income of farmers was explained by farmer rationality 22.1% and the remaining 87.9% is explained by other factors not include in the structural equation model. The factor that has the strongest influence on income of farmer is farmer rationality ($\lambda = 0.85$), and technological rationality ($\lambda = 0.80$) is a strong shaper of the latent variable of farmer motivation. Thus, intrinsic motivation and extrinsic motivation have the greatest potential to contribute to farmer motivation.

5. DISCUSSION. The results of the SEM analysis show that the coefficient value of the influence of farmer motivation is positive, meaning that the higher the farmer's motivation, which is reflected by the higher the intrinsic motivation and extrinsic motivation, the higher the farmer's rationality. Intrinsic motivation is motivation that comes from within oneself. which usually arises without any external influence. Usualy

11

Vol. , No. , 202_

ISSN 2414-584X

Commented [MY6]: It has been repaired according to suggestions

people who are intrinsically motivated are more easily motivated to take action even though they can motivate themselves without needing to be motivated by others (Burns, 2021; Demartini et al., 2017).

The availability of land makes farmers motivated from within themselves to plant soybeans, by planting soybeans farmers experience enormous benefits by planting soybeans, both economic and social benefits from soybean farming activities. However, income from soybean farming cannot be used as the main source of income to meet the needs of farmer households

Extrinsic motivation is motivation or encouragement that arises from the outside or other people. Demartini et al. (2017); Maican et al. (2021); Ozdemir et al. (2021) stated that those who motivate or motivate extrinsic motivation are people who can encourage, attract, involve or stimulate others to take action. Extrinsic motivation has the power to change a person's will. Someone can change their mind from not wanting to be willing to do something because of this motivation (Burns, 2021; Widhiningsih, 2020; Yusuf & Yulianeu, 2023). The existence of government soybean assistance or programs has made farmers in Tasikmalaya Regency more motivated to plant soybeans, farmers feel helped in terms of providing inputs provided by the government to support soybean farming activities. Besides that, with the support of agricultural instructor through counseling and soybean farmers fields school helps farmers to apply technology as recommended. However, soybean farmers have hopes for this government assistance to be sustainable, both in terms of meeting the farmers' needs and the timely delivery of assistance.

Relationship between farmers' characteristics and farmers' motivation. Farmers' characteristics are positively related to farmers' motivation, this means that the higher the farmer's characteristics, which are reflected in the more productive the farmers' age, the higher the farmers' education, and the greater the number of family responsibilities, the higher the farmer's motivation in soybean farming. Motivation is an impulse that arises both from within and from outside the individual, which is called intrinsic motivation and extrinsic motivation to carry out a certain activity (Yusuf & Yulianeu, 2023). The motivation of farmers in running soybean farming is to make a profit when they do not plant the main crop commodity, namely paddy, due to lack of water in the dry season. Soybean farming is an activity that has been carried out for generations with a relatively easy planting process with a low risk of failure and does not require too much water.

It cannot be denied that the aim of farmers in running a farming business is to make a profit. Farmers will be more motivated to plant a commodity if the commodity is profitable for them. Soybean farming carried out by farmers in the research area is one strategy to obtain income when their main farming business, namely paddy, is not planted as a result of a lack of water supply. Based on the results of interviews with farmers, it was revealed that this is one of the crop rotations. According to Waha et al.(2018, 2020); Wu et al. (2018), they realize that if their land is continuously planted with one commodity, it can result in low productivity as well as an uninterrupted pest cycle.

Vol. , No. , 202_

Research result Balogh et al. (2020) shows that farmers' in Hungary who are more productive and have higher education tend to be more motivated to carry out precision agriculture in the hope of obtaining higher production. Likewise with the research results Mellon-Bedi et al. (2020) in Northern Ghana, farmers who have many family responsibilities are more motivated to run better farming businesses due to a stronger economic incentive to be able to earn income in an effort to provide for their families.

The influence of farmers' characteristics on farmers' rationality. The influence of farmer characteristics on farmer rationality is reflected by age, education and family responsibilities. The number of family dependents is the indicator that most strongly reflects farmer characteristics ($\lambda = 0.95$), education ($\lambda = 0.90$), and age ($\lambda = 0.89$) so that the influence of the number of family dependents, education and age has the greatest potential for improving farmer characteristics.

If we look at the directional coefficient which has a positive sign, this means that the higher the characteristics of the farmer, which is reflected by the greater number of family responsibilities, the higher the education, and the more productive the age, causes the farmer to be more rational in thinking. This condition is something that is normal considering that facts on the ground show that the average farmer is in the productive age range which allows him to think more rationally in running a soybean farming business. The more productive age of farmers causes their mindset to be more open so that it is not too difficult to be able to accept new ideas and technology in an effort to achieve success in their farming business, as well as the increasing quality of farming families causes the burden of life on farmers to decrease (Bahta et al., 2017; Zeweld et al., 2017).

The research results show that soybean farmers in the research area have acted rationally in running soybean farming, one of which can be seen from the varieties planted which are local varieties that are adaptive to local agroecosystem conditions. Using local varieties is one of the efforts made by farmers to minimize risks (Cordaro & Desdoigts, 2021; Domeier et al., 2018; Hu et al., 2019; Mutea et al., 2019; Switek & Sawinska, 2017). This is in line with Nephawe et al. (2021), that high rainfall and pest and disease attacks can reduce agricultural production.

The influence of motivation on farmers' rationality. Intrinsic motivation is the indicator that most strongly reflects farmer motivation ($\lambda = 0.97$), intrinsic motivation ($\lambda = 0.80$) so that the influence of intrinsic motivation and extrinsic motivation has the greatest potential to increase farmer motivation. Intrinsic motivation is an impulse that comes from a farmer. Decision making does not occur in a vacuum, meaning that needs are influenced by certain characteristics and situations (Domeier et al., 2018; Yusuf & Yulianeu, 2023). Farmers also look for other options until their needs are met so that the available options are not only assessed based on the potential to achieve goals, but also based on the potential to meet their needs.

The research results show that the motivation of farmers to run soybean farming is a choice to utilize land when they cannot grow other commodities. Farmers' understanding regarding soybean plants is that this plant does not require too much water but is adaptive to agroecosystem conditions in dry land. This is a rational choice

for farmers considering the condition of the agroecosystem which is dominated by dry land. Research result Boyabatli et al. (2019); Zhang et al. (2020) in Africa and China shows that soybeans can achieve high productivity even though water availability is insufficient.

Another motivation for running a soybean farming business is efforts to implement government programs. The government provides seed and fertilizer assistance to farmers who want to run soybean farming. The program being implemented is an effort to reduce the government's dependence on soybean imports because in Indonesia soybeans are one of the important foods which are usually processed into other foods, for example tofu which is widely consumed by the public.

The effect of farmers' rationality on income. Economic rationality is the indicator that most strongly reflects farmers' rationality, namely economic rationality ($\lambda = 0,89$), social rationality ($\lambda = 0,85$), dan technological rationality ($\lambda = 0,80$) so that the influence of economic rationality, social rationality and technological rationality has the greatest potential to increase farmers' rationality. The results of the analysis show that the directional coefficient has a positive sign, meaning that the more rational farmers are in cultivating soybeans, which is reflected by the higher economic rationality, social rationality, social rationality, the higher the farmer's income.

Every farmer will of course always consider the pros and cons of the farming activities he carries out. Farmers will cultivate commodities that are profitable and obtain adequate income from their farming. The results of interviews with farmers revealed that the soybean business they run is not a main farming business so it is not the main source of income. This is what causes production to not be optimal as a result of farmers' not yet optimal mitigation efforts to avoid the risk of failure in soybean farming. Efforts to minimize the risk of loss are made by some farmers by harvesting soybeans when they are still young. De Silva & Kawasaki (2018); Gravitiani et al. (2020); Junaidi et al. (2022); Shen & Odening (2013); Yusuf et al. (2021), This is a form of adaptation carried out by farmers to minimize the risk of loss or crop failure, which is a form of economic rationality.

Soybean planting in rain-fed lowland paddy fields is usually carried out on land owned by themselves or controlled by farmer groups, and some are planted on Perhutani land and land owned by plantation companies, which are handed over to the community to plant and use, with an agreement not to plant perennial crops and cassava. The company does not demand any fees or rent from the farmers managing the land, but only entrusts the land to be looked after and maintained.

One form of social rationality carried out by soybean farmers at the research location is related to land conditions, agroecosystems that are suitable for developing soybeans, namely rainfed paddy fields, dry land (fields, mixed plantations, and plantations), and abandoned dry land (shrub forests, bushes, and reed/grass fields). Farmers usually use the Grobogan and Anjasmoro varieties which are adaptive to the conditions of their agroecosystem. Didorenko et al. (2021); Harsono et al. (2022); Park et al. (2023); Sayaka et al. (2021); Shea et al. (2020); Xiaoming & Qiong (2018); Zhang

14

Vol. , No. , 202_

et al. (2020) adding that the existential condition of humanity is currently becoming more complex, when the temporality of life faces ecological erosion and thermodynamic conditions of sustainability so that the function of environmental rationality becomes something important.

Farmers sell most of their soybean production to farmer groups who then resell it to agents who also act as wholesalers. Good quality soybeans will be used for seeds, while medium and low quality soybeans will be sold to tofu and tempeh producers. Based on this, the income received by soybean farmers ranges from IDR 9,850,000 to IDR 10,478,000 per hectare.

6. CONCLUSIONS. Based on the research results, it can be concluded as follows:

1. Farmer characteristics as reflected by age, education level and family dependents are positive and significant related to farmer motivation as reflected by intrinsic motivation and extrinsic motivation.

2. Farmer characteristics as reflected by age, education level and family dependents have a positive and significant effect on farmer rationality as reflected by social rationality, economic rationality, and technological rationality.

3. Farmer motivation as reflected by intrinsic motivation and extrinsic motivation has a positive and significant effect on farmer rationality as reflected by social rationality, economic rationality, and technological rationality.

4. Farmers' rationality as reflected by social rationality, economic rationality, and technological rationality has a positive and significant effect on income.

7. LIMITATIONS AND FUTURE RESEARCH. There are several things that are limitations in this research which in the future should be improved by future researchers. The limitations of this research are: 1) Only two areas were used as research objects, namely Jatiwaras and Pancatengah subdistricts, so they do not describe the actual situation; 2) The object of research is only focused on farmers who plant soybeans on small amounts of land, even though most farmers plant soybeans in rice fields during the dry season as an effort to utilize land when water availability is very low.

Funding: This research was funded by Siliwangi University's internal research budget.

Acknowledgments: Thank you to the Rector of Siliwangi University who has fully funded this research. Hopefully this research will provide many benefits to all parties.

Conflict of interest: This article, in whole or in part, has never been published in any journal.

REFERENCES

1. Ali, M. S. S., Bakri, R., Rukmana, D., Demmallino, E. B., Salman, D., & Marsuka. (2020). Farmers rasionality in doing land conversion. *IOP Conference Series: Earth and Environmental Science*, 486(1), 1–7. https://doi.org/10.1088/1755-1315/486/1/012017.

2. Bahta,	S.,	Wanyoike,	F.,	Katjiuongua,	Н.,	&	Marumo,	D.	(2017).
Vol. , No. , 20)2			15			ISS	N 24.	14-584X

Commented [MY7]: It has been repaired according to suggestions

Commented [MY9]: It has been added according to the

Commented [MY8]: It has been added according to the

template

template

Commented [MY10]: It has been added according to the template

Commented [MY11]: It has been added according to the template

Commented [MY12]: It has been added according to the template

Characterisation of food security and consumption patterns among smallholder livestock farmers in Botswana. Agriculture and Food Security, 6(1). https://doi.org/10.1186/s40066-017-0145-1.

3. Balogh, P., Bujdos, A., Czibere, I., Fodor, L., Gabnai, Z., Kovach, I., Nagy, J., & Bai, A. (2020). Main motivational factors of farmers adopting precision farming in Hungary. Agronomy, 10(4), 2-19. https://doi.org/10.3390/AGRONOMY10040610.

4. Boyabatli, O., Nasiry, J., & Zhou, Y. H. (2019). Crop planning in sustainable agriculture: Dynamic farmland allocation in the presence of crop rotation benefits. Management Science, 65(5), 2060-2076. https://doi.org/10.1287/mnsc.2018.3044.

5. BPS. (2019). Statistik Pertanian Indonesia (A. A. Susanti & B. Waryanto, Eds.). Pusat Data dan Sistem Informasi Pertanian Kementerian Pertanian Republik Indonesia.

6. BPS. (2020). Statistik Indonesia. Badan Pusat Statistik.

7. BPS. (2021). Indikator Kesejahteraan Rakyat. www.freepik.com/BPS.

8. Burns, E. A. (2021). Regenerative Agriculture farmer motivation, environment and climate improvement. Policy Quarterly, 17(3), 54-60.

9. Cordaro, F., & Desdoigts, A. (2021). Bounded rationality, social capital and technology adoption in family farming: Evidence from Cocoa-tree crops in Ivory Coast. Sustainability (Switzerland), 13(7483), 1 - 20.https://doi.org/10.3390/su13137483.

10. Danso, A. G., Dagunga, G., & Ehiakpor, D. S. (2020). Rural non-farm income diversification: Implications on smallholder farmers' welfare and agricultural technology adoption in Ghana. Helivon, 6(11). https://doi.org/10.1016/j.helivon.2020.e05393.

11. Davis, B., Di Giuseppe, S., & Zezza, A. (2017). Are African households (not) leaving agriculture? Patterns of households' income sources in rural Sub-Saharan Africa. Food Policy, 67, 153-174. https://doi.org/10.1016/j.foodpol.2016.09.018.

12. De Silva, M. M. G. T., & Kawasaki, A. (2018). Socioeconomic vulnerability to disaster risk: A case study of flood and drought impact in a rural Sri Lankan 131-140. community. Ecological Economics, 152. https://doi.org/10.1016/j.ecolecon.2018.05.010.

13. Demartini, E., Gaviglio, A., & Pirani, A. (2017). Farmers' motivation and perceived effects of participating in short food supply chains: Evidence from a North Italian survey. Agricultural Economics (Czech Republic), 63(5), 204–216. https://doi.org/10.17221/323/2015-AGRICECON.

14. Didorenko, S. V., Abugaliyeva, A. I., Yerzhebayeva, R. S., Plotnikov, V. G., & Ageyenko, A. V. (2021). Monitoring quality and yield capacity of soybean varieties during the creation of various ecotypes in Kazakhstan. Agrivita, 43(3), 558-568. https://doi.org/10.17503/agrivita.v43i3.2799.

15. Domeier, M., Sachse, P., & Schäfer, B. (2018). Motivational reasons for biased decisions: The sunk-cost effect's instrumental rationality. Frontiers in Psychology, 9, 1-11. https://doi.org/10.3389/fpsyg.2018.00815.

16. Ekunyi, N. O., Uguru, S. N., Victor, A. E., & Ogonna, C. I. (2019). Farm and 16

Vol. , No. , 202_

non-farm income diversification activities among grural household in Southeast, Nigeria. *Journal of Agricultural Extension*, 23(2), 113–121. https://doi.org/10.11226/v23i2.

17. Firdaus, R. B. R., Leong Tan, M., Rahmat, S. R., & Senevi Gunaratne, M. (2020). Paddy, rice and food security in Malaysia: A review of climate change impacts. In *Cogent Social Sciences* (Vol. 6, Issue 1). Cogent OA. https://doi.org/10.1080/23311886.2020.1818373.

18. Gravitiani, E., Daerobi, A., & Susilowati, F. (2020). Crop insurance as farmers adaptation for climate change risk on agriculture in Surakarta residency-Indonesia. *Int. J. Trade and Global Markets*, *13*(2), 251–266.

19. Hair, J. F. J., Black, W. C., Babin, B. J., & Anderson, R. E. (2010). *Multivariate Data Analysis* (7th ed.). Pearson Prentice Hall.

20. Harsono, A., Harnowo, D., Ginting, E., & Adi Anggraeni Elisabeth, D. (2022). Soybean in Indonesia: Current Status, Challenges and Opportunities to Achieve Self-Sufficiency. In *Legumes Research* (Vol. 1). Intech Open. https://doi.org/10.5772/intechopen.101264.

21. Hu, M., Liu, Y., & Wang, W. (2019). Socially beneficial rationality: The value of strategic farmers, social entrepreneurs, and for-profit firms in crop planting decisions. *Management Science*, 65(8), 3654–3672. https://doi.org/10.1287/mnsc.2018.3133.

22. Junaidi, J., Amril, A., & Hernando, R. (2022). Economic coping strategies and food security in poor rural households. *Agricultural and Resource Economics*, 8(1), 30–51. https://doi.org/https://doi.org/10.51599/are.2022.08.01.02.

23. Khanal, U., Wilson, C., Hoang, V. N., & Lee, B. (2018). Farmers' adaptation to climate change, its determinants and impacts on rice yield in Nepal. *Ecological Economics*, *144*, 139–147. https://doi.org/10.1016/j.ecolecon.2017.08.006.

24. Maican, S. S., Muntean, A. C., Pastiu, C. A., Stepien, S., Polcyn, J., Dobra, I. B., Darja, M., & Moisa, C. O. (2021). Motivational factors, job satisfaction, and economic performance in romanian small farms. *Sustainability (Switzerland)*, *13*(11). https://doi.org/10.3390/su13115832.

25. Mellon-Bedi, S., Descheemaeker, K., Hundie-Kotu, B., Frimpong, S., & Groot, J. C. J. (2020). Motivational factors influencing farming practices in northern Ghana. *NJAS - Wageningen Journal of Life Sciences*, *92*(100326), 1–13. https://doi.org/10.1016/j.njas.2020.100326.

26. Mutea, E., Bottazzi, P., Jacobi, J., Kiteme, B., Speranza, C. I., & Rist, S. (2019). Livelihoods and food security among rural households in the North-Western Mount Kenya Region. *Frontiers in Sustainable Food Systems*, *3*, 1–12. https://doi.org/10.3389/fsufs.2019.00098.

27. Ndhleve, S., Dapira, C., Kabiti, H. M., Mpongwana, Z., Cishe, E. N., Nakin, M. D. V., Shisanya, S., & Walker, K. P. (2021). Household food insecurity status and determinants: The case of Botswana and South Africa. *Agraris*, 7(2), 207–224. https://doi.org/10.18196/agraris.v7i2.11451.

28. Nephawe, N., Mwale, M., Zuwarimwe, J., & Tjale, M. M. (2021). The impact

ISSN 2414-584X

of water-related challenges on rural communities food security initiatives. *Agraris*, 7(1), 11–23. https://doi.org/10.18196/agraris.v7i1.9935.

29. Ntshangase, N., Muroyiwa, B., & Sibanda, M. (2018). Farmers' perceptions and factors influencing the adoption of no-till conservation agriculture by small-scale farmers in Zashuke, KwaZulu-Natal Province. *Sustainability*, *10*(2), 555. https://doi.org/10.3390/su10020555.

30. Ozdemir, H. O., Kan, M., Dogan, H. G., & Kan, A. (2021). Intrinsic motivation for creativity of agricultural holdings in Kirşehir Province of Turkey. *Ciencia Rural*, *51*(3), 1–15. https://doi.org/10.1590/0103-8478cr20200112.

31. Park, Y. H., Choi, S. H., Kwon, Y. J., Kwon, S. W., Kang, Y. J., & Jun, T. H. (2023). Detection of soybean insect pest and a forecasting platform using deep learning with unmanned ground vehicles. *Agronomy*, *13*(2), 1–16. https://doi.org/10.3390/agronomy13020477.

32. Ruhyana, N. F., Essa, W. Y., & Mardianis. (2020). Sociodemographic factors affecting household food security in Sumedang Regency West Java Province. *Agraris*, 6(1), 38–51. https://doi.org/10.18196/agr.6189.

33. Sayaka, B., Swastika, D. K. S., & Saputra, Y. H. (2021). Challenges of soybean self-sufficiency policy in Indonesia. *IOP Conference Series: Earth and Environmental Science*, 648(1), 1–9. https://doi.org/10.1088/1755-1315/648/1/012035.

34. Seok, J. H., Moon, H., Kim, G. S., & Reed, M. R. (2018). Is aging the important factor for sustainable agricultural development in Korea? Evidence from the relationship between aging and farm technical efficiency. *Sustainability (Switzerland)*, *10*(7), 2–15. https://doi.org/10.3390/su10072137.

35. Setiawan, I. (2012). Dinamika Pemberdayaan Petani: Sebuah Refleksi dan Generalisasi Kasus di Jawa Barat. Widya Padjadjaran.

36. Shea, Z., M. Singer, W., & Zhang, B. (2020). Soybean Production, Versatility, and Improvement. In *Legume Crops*. IntechOpen. https://doi.org/10.5772/intechopen.91778.

37. Shen, Z., & Odening, M. (2013). Coping with systemic risk in index-based crop insurance. *Agricultural Economics (United Kingdom)*, 44(1), 1–13. https://doi.org/10.1111/j.1574-0862.2012.00625.x.

38. Switek, S., & Sawinska, Z. (2017). Farmer rationality and the adoption of greening practices in Poland. *Scientia Agricola*, 74(4), 275–284. https://doi.org/10.1590/1678-992X-2016-0167.

39. Tang, D. K. H. (2019). Climate change and paddy yield in Malaysia: A short communication. *Global Journal of Civil and Environmental Engineering*, *1*, 14–19. www.raftpubs.com.

40. Thiede, B. C., & Gray, C. L. (2017). Heterogeneous climate effects on human migration in Indonesia. *Population and Environment*, *39*(2), 147–172. https://doi.org/10.1007/s11111-016-0265-8.

41. Waha, K., Dietrich, J. P., Portmann, F. T., Siebert, S., Thornton, P. K., Bondeau, A., & Herrero, M. (2020). Multiple cropping systems of the world and the

potential for increasing cropping intensity. *Global Environmental Change*, 64, 1–13. https://doi.org/10.1016/j.gloenvcha.2020.102131.

42. Waha, K., Van Wijk, M. T., Fritz, S., See, L., Thornton, P. K., Wichern, J., & Herrero, M. (2018). Agricultural diversification as an important strategy for achieving food security in Africa. *Global Change Biology*, 24(8), 3390–3400. https://doi.org/10.1111/gcb.14158.

43. Widhiningsih, D. F. (2020). Young farmers' motivation and participation in horticultural organic farming in Yogyakarta, Indonesia. *International Journal of Social Ecology and Sustainable Development*, 11(1), 45–58. https://doi.org/10.4018/IJSESD.2020010104.

44. Wu, W., Yu, Q., You, L., Chen, K., Tang, H., & Liu, J. (2018). Global cropping intensity gaps: Increasing food production without cropland expansion. *Land Use Policy*, *76*, 515–525. https://doi.org/10.1016/j.landusepol.2018.02.032.

45. Xiaoming, Z., & Qiong, L. (2018). A brief introduction of main deseas and insect pests in soybean production in the global top five soybean production countries. *Plant Diseases and Pests*, 9(1), 17–21. https://doi.org/10.19579/j.cnki.plant-d.p.2018.01.004.

46. Yanuarti, R., Aji, J. M. M., & Rondhi, M. (2019). Risk aversion level influence on farmer's decision to participate in crop insurance: A review. In *Agricultural Economics (Czech Republic)* (Vol. 65, Issue 10, pp. 481–489). Czech Academy of Agricultural Sciences. https://doi.org/10.17221/93/2019-AGRICECON.

47. Yusuf, M. N., Isyanto, A. Y., & Sudradjat, S. (2021). Factors that influence farmer's behavior towards risk. *E3S Web of Conferences*, 226, 1–6. https://doi.org/10.1051/e3sconf/202122600030.

48. Yusuf, M. N., & Yulianeu, A. (2023). Energizing organizational learning and organizational performance: Human capital theory perspective. *Quality - Access to Success*, 24(192), 82–93. https://doi.org/10.47750/QAS/24.192.11.

49. Zeweld, W., Van Huylenbroeck, G., Tesfay, G., & Speelman, S. (2017). Smallholder farmers' behavioural intentions towards sustainable agricultural practices. *Journal of Environmental Management*, 187, 71–81. https://doi.org/10.1016/j.jenvman.2016.11.014.

50. Zhang, R., Mu, Y., Li, X., Li, S., Sang, P., Wang, X., Wu, H., & Xu, N. (2020). Response of the arbuscular mycorrhizal fungi diversity and community in maize and soybean rhizosphere soil and roots to intercropping systems with different nitrogen application rates. *Science of the Total Environment*, 740, 1–15. https://doi.org/10.1016/j.scitotenv.2020.139810.

4. Bukti Konfirmasi Review dan Hasil Review Kedua (28 Mei 2024)



Review results

Agricultural and Resource Economics E-Journal <editor.are.journal@gmail.com> To: muhamadnurdinyusuf@unigal.ac.id

28 May 2024 at 03:32

Dear author(s),

Warm greetings!

We have the reviews for your article. Please correct the errors and revise the manuscript according to the reviewers' comments.

Review 1

This article analyses something that has yet to be widely studied: the relationship between farmers' characteristics, motivation, and rationality. However, some things need to be strengthened, including: (1) the background of the research needs to be added a paragraph explaining the condition of soybean farming in the

research area,

(2) the structural model built does not yet have a strong theoretical basis so that the author can add literature on the concepts of rationality, motivation, farm income, and it is relation with characteristics of farmers,

(3) in the discussion section, the level of motivation, rationality and income variables needs to be displayed (e.g. in tabular form).

File with comments.

Review 2

ARTICLE TITLE AND ABSTRACT

1. The geographical object of the study can be removed from the title of the article, it is already indicated in the purpose, it can also be added to the keywords.

2. Originality / scientific novelty should be written more clearly and comprehensibly. What did the authors do for the first time? What did the authors improve? What is their contribution?

RESULTS

3. The title of the Tables and Figures should correspond to the rule: "What? Where? When?".

CONCLUSIONS

4. Please add policy and/or practical recommendations at the end of the results. Recommendations should be in accordance with the results of the analysis.

LIMITATIONS AND FUTURE RESEARCH

5. Please write this section better.

6. Please add specific directions for future research to overcome limitations.

REFERENCE

7. Please check the reference writing format because some are still not correct.

8. Please ensure that all sources are referenced in the text.

GENERAL COMMENTS

9. There are some editorial errors in the article. The text of the manuscript should be carefully checked.

10. The English language must be revised in terms of either grammar or rephrasing preferably by English native speaker or professional.

Also, the comments that were sent in the previous letter were not taken into account, in particular:

2. The abstract should be increased, in particular due to the Results.

4. Conclusions need to be increased.

7. It is necessary to expand the conclusions by adding numerical indicators based on the results of the study. What is the contribution of this study to the development of theory?

8. Please add research perspectives.


Any revisions should be clearly highlighted in a certain color.

Thease provide answers to an reviewers comments in the rable								
Reviewer Comments	Response to Reviewer Comments							
Reviewer 1								
1.								
2.								
Revie	wer 2							
1.								
2.								

Please provide answers to all reviewers' comments in the Table

--Yours sincerely, Prof. Kucher

Best regards, Editorial Board of Agricultural and Resource Economics https://are-journal.com



5. Bukti Konfirmasi Submit Revisi Kedua, Respon Kepada Reviewer, dan Artikel yang Diresubmit (15 Juni 2024)



Review results

Muhamad Nurdin Yusuf <muhamadnurdinyusuf@unigal.ac.id> To: Agricultural and Resource Economics E-Journal <editor.are.journal@gmail.com> 15 June 2024 at 13:11

Below I submit the corrected article, thank you very much [Quoted text hidden]

485_Reviewer's comments 1.docx 543K

JEL:

RATIONALITY OF SOYBEAN FARMERS: THE FINDINGS FROM RAINFED FIELD AGROECOSYSTEMS IN TASIKMALAYA, INDONESIA

Purpose. This research aims to examine the factors that influence the rationality and income of soybean farmers, especially in rain fed field agroecosystems.

Methodology / approach. The research was designed quantitatively with a type of survey on 263 soybean farmers from a total population of 768 farmers spread across Jatiwaras and Pancatengah subdistricts, Tasikmalaya Regency, which is one of the centers for soybean development in West Java. The determination of the farmer sample was carried out proportionally randomly using the Slovin formula with an error rate of 5 percent. The data analyzed is primary data obtained directly from farmers using a questionnaire with a Likert scale consisting of 5 answer choices. The analytical tool used is SEM (Structural Equation Model) with AMOS to determine the influence between variables.

Results. The research results show that: 1) Farmer characteristics have a significant positive relationship with farmer motivation; 2) Farmer characteristics have a significant positive effect on farmer rationality; 3) Farmer motivation has a significant positive effect on farmer rationality; 4) Farmer rationality has a significant positive effect on income.

Originality / scientific novelty. This research focuses more on the rationality of small farmers in Indonesia, many of whom have structural weaknesses that are limitations in running soybean farming, and whether this farmer's rationality can increase their income.

Practical value / implications. Special attention is needed from the government so that soybean farming can be sustainable so that it can reduce dependence on imports. This can be implemented through a price policy mechanism that favors farmers, optimizing the role of cooperative institutions which can position farmers as price makers which in turn will increase farmers' motivation to be able to run profit-oriented soybean farming.

Key words: agroecosystem, farmer rationality, income, soybean

1. INTRODUCTION. Small farmers, especially in developing countries, are a group of poor people in rural areas who are faced with the problem of income uncertainty, one of which is caused by climate change (Hu et al., 2019; Khanal et al., 2018; Tang, 2019; Thiede & Gray, 2017). Climate change not only poses a risk to food security as a result of water shortages in the dry season and excess water in the rainy season, but can further impact the welfare of society, especially small farmers who have limited land ownership and low education (Gravitiani et al., 2020; Yusuf et al.,

1

Vol. , No. , 202_

Commented [U1]: This article analyses something that has not been widely studied, namely the relationship between farmers' rationality with characteristics and motivation. However, there are some things that need to be strengthened, including (1) the background of the research needs to be added a paragraph explaining the condition of soybean farming in the research area, (2) the structural model built does not yet have a strong theoretical basis so that the author can add literature on the concepts of rationality, motivation and characteristics of farmers, (3) in the discussion section, the level of motivation, rationality and income variables needs to be displayed (e.g. in tabular form).

Commented [MY2R1]: It has been repaired according to suggestions

2021).

Soybeans are one of the many types of plants cultivated as a provider of staple foods as well as a source of protein (Zhang et al., 2020). Apart from being needed by the food industry, soybeans are also needed by the animal feed industry. As a food source, soybeans act as a very important source of vegetable protein in order to improve people's nutrition, because apart from being safe for health, it is also relatively cheap compared to animal protein sources (Park et al., 2023; Sayaka et al., 2021; Shea et al., 2020; Xiaoming & Qiong, 2018).

The need for soybeans in Indonesia continues to increase along with population growth and the need for industrial raw materials for food processing such as tofu, tempeh, soy sauce, soy milk, tauco, snacks, and so on which in 2020, the average level of soybean consumption will be around 11-12kg/capita/year (Harsono et al., 2022; Sayaka et al., 2021). According to BPS (2019, 2020), soybean production in Indonesia is only 982,598 tons, which is not comparable to domestic demand which reaches 3,600,000 tons, so it is necessary to import 2.6 million tons, this is more due to the low productivity of soybeans at the farmer level, which is the average over the last 10 years (2010-2020) only reached 1.50-1.54 tons per hectares. According to Harsono et al. (2022); Shea et al. (2020); Xiaoming & Qiong (2018), the low productivity of soybeans is caused by: a) high competition for land use; b) low stability of crop yields because soybeans are very susceptible to pests and disease attacks; c) efforts to expand planting areas have not been successful; d) low quality of seeds used; e) the soybean trading system is less conducive; f) less intensive cultivation techniques, and g) low profits from soybean farming compared to other crop farming. This productivity has not been achieved as a result of the use production facilities that are not in accordance with the recommendations. This huge productivity gap provides an opportunity to increase production by increasing productivity at the farm level (Didorenko et al., 2021; Yanuarti et al., 2019).

However, when the income earned by farmers is not commensurate with the losses they experience, farmers will not want to carry out their farming (T. Burns & Roszkowska, 2016). According to (Li & Guo, 2017), there are three basic elements of decision making based on human behavior, namely: a) bounded rationality; b) limited willpower; c) limited personal interests. The concept of bounded rationality implies that actors pursue utility maximization, whereas the notion of bounded self-interest means that they not only pursue economic interests, but also pay attention to fairness and trust. Therefore, farmers' behavioral decisions will be influenced by social interactions with other farmers, resulting in group behavior that is not entirely selfinterested (B. Wang et al., 2021).

Soybeans can be planted in almost all agroecosystems, both paddy fields and land, one of which is West Java Province which is one of the soybean development areas in Indonesia. According to BPS (2019), the agroecosystem conditions on the island of Java really support the development of soybeans in Indonesia, which is supported by the potential for paddy fields of 3.8 million hectares and land of 2.6 million hectares. Harsono et al. (2022); Xiaoming & Qiong (2018), on irrigated paddy fields, soybeans

Vol. , No. , 202_

2

ISSN 2414-584X

Commented [U3]: What are the various causes behind the importance of analysing farmers' rationality? (check:"bounded rationality" according Herbert Simon (1950s) or https://www.sciencedirect.com/science/article/abs/pii/S019739752 2001448)

Then add an explanatory sentence that soybean farmers in Tasikmalaya are faced with rationality when deciding to plant soybeans, namely acceptance of the utility to be received (referring to the concept of rationality: acceptance based on certain reasons (i.e. economic, social, and technological reasons).

Commented [MY4R3]: It has been repaired according to suggestions

can be planted using a paddy-soybean planting system, and a paddy-soybean planting system on non-irrigated paddy fields. The main obstacle to cultivating soybeans on optimal land is competition with other commodities that have more land, economic value, especially corn (Sayaka et al., 2021; Seok et al., 2018).

One of the soybean development areas in Indonesia is in Tasikmalaya Regency, West Java Province. Soybean production in Tasikmalaya Regency from 2011 – 2015 has increased by 131 percent, from 2,807 tons in 2011 to 6,476 tons in 2015, with an average annual increase of 38 percent. In addition, the average productivity is high, even some sub-districts with soybean production centers have higher productivity than the productivity of West Java Province and the national. The average soybean productivity in West Java is 1.63 tons per hectare, while the national average soybean productivity is 1.56 tons per hectare (BPS, 2020). The high increase in production and productivity shows that Tasikmalaya Regency has the potential for developing a large and sustainable soybean agribusiness to contribute to the national soybean selfsufficiency program. With limited land and water, farmers in Tasikmalaya Regency have acted rationally in cultivating soybeans and whether the farmers' rationality can improve their income? This research aims to examine the factors that influence the rationality and income of soybean farmers, especially in rain fed field agroecosystems.

2. LITERATURE REVIEW. Soybean productivity is locally specific, determined by the agroecological characteristics of the planting area. Didorenko et al. (2021); Shea et al. (2020); Xiaoming & Qiong (2018) state that soybean productivity is generally influenced by the use of superior soybean varieties and the application of soybean cultivation technology in accordance with recommendations or suggestions. Specific land conditions have consequences that demand rational actions by farmers in managing the right timing of planting and harvesting. This is necessary because planting and harvesting time planning can be a determinant of the success of farming. Ali et al. (2020); Cordaro & Desdoigts (2021); Hu et al. (2019); Yusuf et al. (2021) stated that in farming activities it is often found that many farmers carry out farming activities based on habit and experience alone so that rationality is often ignored. This can be caused by the existence of several problems among farmers, such as limited capital and the difficulty of obtaining production facilities that influence farmers in making decisions. Therefore, the rationality of farmers is needed in doing farming as an effort to obtain maximum profits. This is in line with Bros et al. (2019); Wang et al. (2022), although profit is an important factor, it is not only thing that drives farmers to make decisions in economic context. Apart from economic factors, there are also noneconomic factors that encourage farmers to make decisions, especially in relation to other farmers and their opinions regarding the use of technology in the farming they do (Ali et al., 2020; Balogh et al., 2020; Le Coent et al., 2018; Liu & Wu, 2015). Social norms are rules of behavior that are supported by a combination of empirical and normative expectations (Thogersen, 2014; Thomas et al., 2019). According to Le Coent et al. (2018); Vortkamp & Hilker (2023), in practice, there are some farmers who are

Vol. , No. , 202_

ISSN 2414-584X

Commented [U5]: Add an explanation of the concept of rationality, to underpin the types of rationality used in this research analysis.

The concept of rationality shows that actors pursue utility maximization, so an explanation is needed to define economic, social and technological rationality.

The equation model needs a stronger conceptual foundation in this literature review section.

Commented [MY6R5]: It has been repaired according to suggestions

very reluctant to apply new technology in running their farming business even though it can theoretically increase their income.

With the limited availability of land and water, namely rain-fed lowland paddy fields, farmers will usually consider their decision to carry out soybean farming more by prioritizing rationality which aims to obtain higher income with the technology they have mastered. According to Harsono et al. (2022), soybean productivity in Indonesia using farmer technology is still relatively low, ranging from 1.5 - 1.8 tonnes per hectare, even though if farmers use advanced technology the potential productivity that can be achieved in the lowlands is 3 tonnes per hectare. The rationality of a farmer is not entirely related to maximizing the economy in his farming business, but also considering the social (cultural) and environmental benefits of his decision making to carry out soybean farming (Cordaro & Desdoigts, 2021; Hu et al., 2019; Sayaka et al., 2021; Shea et al., 2020). This was emphasized by Setiawan (2012) that farmers actually always adapt to the environment in which they live and are always creative in coming up with new ideas through local wisdom. The diversity of knowledge, technological wisdom and local resources is a fact of the empowerment of the founders and generations of farmers. Based on the search for previous research results, the following hypothesis can be formulated:

H1: Farmer characteristics have a positive corelated and significance on farmer motivation.

The characteristics of farmers are many and varied, but the most important are age, education and family responsibilities (Seok et al., 2018). Age is related to motivation, this means that the more productive the age, the stronger the motivation of farmers to run a business and adopt a technology. Maican et al. (2021); Mellon-Bedi et al. (2020); Switek & Sawinska (2017), not only includes meeting the living needs of farmers, but is also related to increasing the need for agricultural production facilities and infrastructure. Likewise with education, the higher a person's level of education causes greater insight and knowledge so that access to obtain something will be more open (Ozdemir et al., 2021; Widhiningsih, 2020). The increasing number of family responsibilities causes the burden of life on farmers to become more numerous and varied, this of course is a demand for farmers to be able to work harder in an effort to meet their family's living needs (Demartini et al., 2017).

H2: Farmer characteristics have a positive effect and significance on farmer rationality.

In a sociological approach, age plays an important role in determining a decision, this is more because age determines a person's level of maturity (Hu et al., 2019). Mature farmers tend to think more rationally than younger farmers. In making decisions, farmers with higher education tend to be more careful by considering the various risks they may face (Cordaro & Desdoigts, 2021; Domeier et al., 2018; Switek & Sawinska, 2017).

H3: Farmer motivation have a positive effect and significance on farmer rationality. Usually farmers are motivated to cultivate a type of plant if the plant has a low risk but can provide added value for farmers (Yusuf et al., 2021). Motivation itself is

4

Vol. , No. , 202_

Commented [U7]: Add the literature on which this sentence is based. Commented [MY8R7]: It has been repaired according to suggestions Commented [U9]: use other terms that are more appropriate Commented [MY10R9]: It has been repaired according to

suggestions

an impulse from within itself as a result of a demand, both economic and noneconomic, which can be carried out through rational thinking (Balogh et al., 2020; Cordaro & Desdoigts, 2021; Hu et al., 2019). Cordaro & Desdoigts (2021), stated that farmers will adopt a technology after going through stages of rational thinking that can be profitable.

H4: Farmer rationality have a positive effect and significance on farmer income.

Farmers' rationality is very important so that they can adopt technology in the agricultural sector. Cordaro & Desdoigts (2021); Hu et al. (2019), farmers who think rationally will be easier to persuade to abandon old conventional methods and replace them with new technology that can increase income. Several studies show that farmers who are younger and more advanced in thinking can run businesses better (Ali et al., 2020; Boyabatli et al., 2019; Switek & Sawinska, 2017).

3. METHODOLOGY. The research was designed quantitatively using a survey method on 263 farmers who cultivate soybeans on land out of a total of 768 farmers spread across Jatiwaras and Pancatengah subdistricts, Tasikmalaya. The research location was determined deliberately with the consideration that it is one of the soybean development areas in Indonesia. The sample of farmers was determined randomly using the Slovin formula with an error rate of 5 percent, which was determined proportionally.

The data used in this study consisted of primary data and secondary data. Primary data is data obtained directly from soybean farmers using interview techniques using a questionnaire guide, and FGD (Focus Group Discussion). Meanwhile, secondary data was obtained from related offices and agencies, journals, books and other data sources.

Data processing and analysis were performed using descriptive statistics and inferential statistics with multiple linear regressions to determine the functional relationship between variables. The multiple linear regression equation models in this study are as follows:

Model 1: $Y_1 = \beta_1 X_1 + \beta_2 X_2 + e$	(1)
Model 2: $Y_2 = \beta_1 Y_1 + e$	
Notification:	
Y ₁ : Farmer rationality	
Y_2 : Income	
β_1, β_2 : Coefficient of regression	
X_1 : Farmer characteristic	

- X_1 : Farmer motivation
- e : Error

The analysis tool used SEM (Structural Equation Model) with the AMOS program version 18.0. SEM is a multivariate statistical technique combining factor analysis and regression (correlation) analysis, which aims to examine the relationship between variables in a model, both indicators and constructs, or relationships between constructs. The structural equation model would produce indicators that support the proposed model. Hair et al. (2010) write that there are 7 (seven) stages of structural

equation model and analysis: (1) theoretical model development; (2) compiling a path diagram; (3) converting the path diagram into a structural equation; (4) selecting an input matrix for data analysis; (5) assess model identification; (6) evaluate the model estimation, and; (7) interpretation of the model as can be seen in Figure 1.

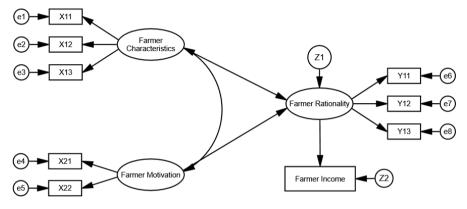


Figure 1. Research method design

Source: AMOS output.

Figure 1 showed that rationality (Y_1) as an endogenous latent variable as measured by indicators social rationality (Y_{11}) , economic rationality (Y_{12}) , and technological rationality (Y_{13}) meanwhile income (Y_2) as manifest variable. This endogenous latent variable is influenced by exogenous latent variables. The exogenous latent variables included the characteristics of farmers (X_1) as measured by indicators age (X_{11}) , education (X_{12}) , and family depends (X_{13}) . The exogenous latent variables of motivation (X_2) were measured by the indicators intrinsic motivation (X_{21}) and extrinsic motivation (X_{22}) . Both of variable endogenous and exogenous involved in latent variable have correlated each other, therefore the proper analysis tool is SEM. SEM is a multivariate statistical technique that combines factor analysis and regression (correlation) analysis, which aims to examine the relationship between variables in a model, both indicators and constructs, or relationships between constructs. This study proposed four hypotheses:

H1: Farmer characteristics have a positive correlation and significance on farmer motivation.

H2: Farmer characteristics have a positive effect and significance on farmer rationality.

H3: Farmer motivation have a positive effect and significance on farmer rationality.

H4: Farmer rationality have a positive effect and significance on farmer income.

The test type is two tailed: positive and negative area of hypothesis. In more detail, the latent variables and indicators can be seen in Table 1.

The variables and indicators in model

Table 1.

Commented [U11]: Fix the writing in English:

"H1 : Farmer characteristics have a positive correlation and significance on farmer motivation"

Commented [MY12R11]: It has been repaired according to suggestions

Vol. , No. , 202_

	http://are-journal.com			
Latent and Manifest Variable	Indicators	Scale	-	
	Age	1. Low 2. Medium 3. High		
Farmer characteristics (X ₁)	Education	1. Low 2. Medium 3. High		
	Family dependents	1. Low 2. Medium 3. High		
	Intrinsic motivation	1. Low 2. Medium 3. High		Commented [U13]: Commonly used terms: motivation arises from inside (intrinsic motivation)
Farmer motivation (X ₂)	Extrinsic motivation	1. Low 2. Medium		Commented [MY14R13]: It has been repaired according to suggestions Commented [U15]: Commonly used terms: motivation arises
		3. High		from outside (extrinsic motivation)
	Social rationality	1. Low 2. Medium		Commented [MY16R15]: It has been repaired according to suggestions
Farmer rationality (Y1)	Economic rationality	3. High 1. Low 2. Medium 3. High		
	Technological rationality	1. Low 2. Medium 3. High		
Farmer Income (Y ₂)	Income obtained from soybean farming	1. Low 2. Medium 3. High		Commented [U17]: "farm income" or "farm revenue"? Terms should be precise and completed.

Source: authors' development.

The variables studied in this study were farmer characteristics, farmer motivation, farmer rationality, and income, measured through question items with a 5-point Likert Scale. The method of data analysis used in this study uses descriptive analysis.

4. RESULTS. Farmers' characteristics. The farmers' characteristics which are the leading research in this present study, have consisted of age, education level, experience, and family dependent.

			Tuble 2.				
Characteristics of soybean farmers' in Tasikmalaya, Indonesia							
Description	Amount (person)	Percentage (%)					
1 Age (year)							
a. 15 - 64	227	96					
b. ≥ 65	36	4					
Total	263	100					
2 Education level							
a. Elementary	215	82					
b. Junior	46	17					
c. Senior	2	1					
Total	263	100	_				
No. , 202_	7	ISSN 24	414-584X				

Table 2.

Commented [MY18R17]: It has been repaired according to

suggestions

_ _

Description	Amount (person)	Percentage (%)
Experience (year)		
a. 5 - 20	143	54
b. 21 - 35	112	43
c. 36 - 50	8	3
	263	100
Family dependents (person)		
a. 1 - 3	221	84
b. 4 - 6	42	16
Total	263	100

Source: results of primary data processing (2023).

Table 2 shows that farmers' ages range, from 23 to 71 years old, with an average age of 49 years old, so they are in the span of a productive period. Age is one of the factors related to work ability in carrying out farming activities (BPS, 2021; Yusuf & Yulianeu, 2023). The number of samples dominated farmers with low formal education. This is in line with the opinion of (Yusuf et al., 2021), that education is one of the facilitating factors for farming activities, meaning that the higher the education a farmer has, the more knowledge and insight the farmer will have. This problem caused the ability to manage lowland paddy farming to be optimal productivity. Education is related to their access to food because with higher education, the opportunities to get better jobs are getting bigger to generate more significant income (Ekunyi et al., 2019). The land area of farmers ranges from 0.02-0.98 hectares with an average of 0.15 hectares which is in the narrow category with the most dominating amount, whereas Danso et al. (2020); Davis et al. (2017) stated that the land is an asset for farmers in running their or her business which will determine the level of income, the standard of living and welfare. The most dominating are farmers who cultivate soybeans with a relatively narrow land area, and most of them are rainfed lowland paddy fields and even then they are not all soybean planted. Meanwhile, land belonging to a large soybean group is owned by a farmer group which is managed by a group member.

This condition indicates that the structural weakness of small farmers in rural areas, which in general is narrow land tenure, is still very much attached to the study area. This causes unequal income earned and the production produced by farmers. Farmers with narrow land causes the income they earn is also small. According to Yusuf et al. (2021), the narrow tenure of land owned by farmers causes them to be trapped in the bare for survival, meaning that the farming business that is carried out is only enough to survive.

The experience of farmers in soybean farming also varies. Range from 5-50 years with an average of 27 years. Experience is the knowledge that humans collect through their minds and then arrange into a patterned form. A person's experience in farming affected the response to accepting new technologies and innovations (Ntshangase et al., 2018). Likewise with farmers, the experience of trying to cultivate soybeans that they have is very helpful in running their farming business to make a profit. Experience is knowledge that humans collect through the use of their minds and then arrange them into patterned forms. A person's experience in farming influences the response in

Vol. , No. , 202_

8

ISSN 2414-584X

	Commented [U19]: Maximum 50 years experience See below!
	Commented [MY20R19]: It has been adjusted according to the explanation
	Commented [U21]: Minimum family members is 1 person See below!
	Commented [MY22R21]: It has been adjusted according to the explanation
$\langle \rangle$	Commented [U23]: Maximum 5 See below!
/	Commented [MY24R23]: It has been adjusted according to the explanation

Commented [U25]: Why is not experience in soybean farming? Commented [MY26R25]: It has been repaired according to

Commented [MY28R27]: It has been corrected and adjusted to

Commented [U27]: Check again in Table 2, maxximum

suggestions

Table 2

experience is 50 years

accepting new technology and innovation (Shea et al., 2020; Xiaoming & Qiong, 2018).

This condition shows that the structural weakness of small farmers in rural areas, namely narrow land tenure is still very inherent and causes unequal distribution of income and production. According to Firdaus et al. (2020); Khanal et al. (2018); Tang (2019); Yusuf et al. (2021), the narrow tenure of land owned can result in farmers being trapped in bare for survival.

The family depend ranged from 1 6 people a family with an average of 2 dependents in a family. The small number of dependents of farming families illustrated those small families in rural areas as the main view of farmers' family members. Thus, it is also related to the proverb of the agrarian society's Javanese culture, assuming that "many children, many fortunes" is still believed. Even in fact, the more the number of family members, the greater the burden of living that must be borne by farmers. Davis et al. (2017); Ndhleve et al. (2021); Ruhyana et al. (2020); Xiaoming & Qiong (2018) family size will affect the income per capita and household food consumption expenditure.

Formulation model. To determine the indicators used in the model, Confirmatory Factor Analysis (CFA) was used. From the CFA test, the expected loading factor of each indicator was > 0.5; however, the results showed that there was no indicator that the value of loading factor was less than 0.5. Therefore, all indicators in the model could be used to predict the variable (Table 3).

Convergen validity					
	Factor Loading	Р	Note		
$X_{11} \longrightarrow$ Farmer characteristics	0.889	***	Significant		
$X_{12} \longrightarrow$ Farmer characteristics	0.898	***	Significant		
$X_{13} \longrightarrow$ Farmer characteristics	0.953	***	Significant		
$X_{21} \longrightarrow$ Farmer motivation	0.975	***	Significant		
$X_{22} \longrightarrow$ Farmer motivation	0.803	***	Significant		
$Y_{11} \longrightarrow$ Farmer rationality	0.845	***	Significant		
$Y_{12} \longrightarrow$ Farmer rationality	0.890	***	Significant		
$Y_{13} \longrightarrow$ Farmer rationality	0.797	***	Significant		

Source: authors' computation (2023), n = 263, *** (0.001).

Tabel 3 shows that all the indicators used are valid in terms of the loading factor value > 0.5. To test the validity and reliability of exogenous and endogenous latent constructs, CR and AVE were used (Table 4). According to Hair et al. (2010) the construct has good reliability if the value of CR ≥ 0.70 and AVE ≥ 0.50 .

Tal	ble	4.
-----	-----	----

Table 3.

v	nd reliability construct		
Variables.	Reliability Construct	Variance Extracted	
variables.	CR > 70%	AVE > 50%	
Farmer characteristics	72.28%	84.70%	
Farmer motivation	72.60%	81.46%	

9

Vol. , No. , 202_

ISSN 2414-584X

Commented [U29]: Check again in Table 2, minimum family members is 1

Commented [MY30R29]: It has been corrected and adjusted to Table 2

Commented [U31]: The number of family dependents ranged from 1-5 people, with an average of 2 people in a family.

Commented [MY32R31]: Farmer family dependents range from 1-6 people with an average family dependent of 2 people. This is more due to the predominance of farmers having family dependents < 2 people so that if taken the average is 2 people.

Agricultural and Resource Economics: International Scientific E-Journal http://are-journal.com

Variables	Reliability Construct	Variance Extracted	
variables.	CR > 70%	AVE > 50%	
Farmer rationality	73.61%	74.68%	

Source: authors' computation (2023).

Table 4 shows good construct validity and reliability for the sample measurement model. The value of convergent validity is greater than 0.5, while the construct reliability value ranges from 0.72 to 0.84, while the value of the validity extracted was more significant than 0.5. The results proved the convergent validity by examining the significance of the loadings factor and the shared variance. The variance captured by the construct should be greater than the measurement error (0.5). The structural equation that was formed explained the causal relationship between changes in income there was a change in farmer characteristics, farmers motivation, and rationality.

The results of SEM assumptions and data processing to test the hypothesis consisting of a multivariate outlier test, multivariate normality test, and multicollinearity test all meet the required assumptions. After it fulfilling all the testing assumptions, it can be concluded that the output of the AMOS model, SEM model, and farmer rationality in Tasikmalaya, Indonesia is obtained, as seen in Figure 2.

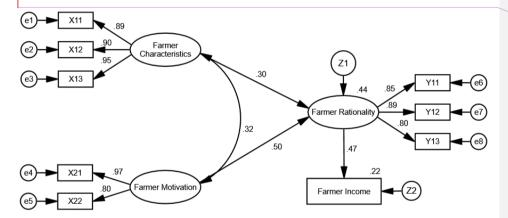


Figure 2. Results of SEM model analysis of farmer rationality in rainfed field agroecosystems

Source: AMOS output.

This condition was reasonable considering that the average age of farmers is in the productive age range. It could work more optimally because it would be supported by adequate physical strength. Therefore, they could access other sources of income outside of soybean farming. After it fulfilling all the testing assumptions, it could be concluded that the output of the AMOS model, SEM model, and farmer rationality in Tasikmalaya, Indonesia is obtained, as seen in Figure 2.

To test the accuracy of the model, model fit index was used and the results is presented in Table 5.

Vol. , No. , 202_

Table 5.

-	Commented [U33]: Check: fulfilling
1	Commented [MY34R33]: It has been repaired according to suggestions
-1	Commented [MY36R35]: It has been repaired according to suggestions
	Commented [U35]: Correct the writing of decimal numbers in figure 2, adding a 0 in front of the comma.
	You need to change the com to the dot

Agricultural and Resource Economics: International Scientific E-Journal
http://are-journal.com

Feasibility test results of full model SEM						
Cut-off Value	Result	Conclusion				
Expected small	61.461	Fit				
≥ 0.05	0.068	Fit				
≤ 0.08	0.077	Fit				
≥ 0.90	0.952	Fit				
≥ 0.90	0.909	Fit				
≤ 2.00	1.803	Fit				
≥ 0.90	0.978	Fit				
≥ 0.5	0.984	Fit				
≥ 0.90	0.962	Fit				
	Cut-off ValueExpected small ≥ 0.05 ≤ 0.08 ≥ 0.90 ≥ 0.90 ≤ 2.00 ≥ 0.90 ≥ 0.90 ≥ 0.5	Cut-off Value Result Expected small 61.461 ≥ 0.05 0.068 ≤ 0.08 0.077 ≥ 0.90 0.952 ≥ 0.90 0.909 ≤ 2.00 1.803 ≥ 0.90 0.978 ≥ 0.5 0.984				

Commented [U37]: Feasibility test result of full model SEM

Commented [MY38R37]: It has been repaired according to suggestions

Source: authors' computation (2023), n = 263.

Table 5 showed a good model fit index, GFI, AGFI, TLI, NFI > 0.90, CFI > 0.95, CMIN/DF < 2, RMSEA < 0.08, significance probability > 0.05, and chi-square small, meaning that the model fits the data. Regression estimation for SEM shows that all variables are significant (Table 6), so all hypotheses are accepted.

variables are significan	i (Tuble 0), so an hypo	theses a	e accep	Jicu.				
						Table 6.		
	Regression e	stimate						
Vari	ables	b	SE	CR	Р	Note		
Farmer characteristics <	> Farmer motivation	0.319	0.058	3.413	***	Significant		
Farmer characteristics	> Farmer rationality	0.305	0.060	5.209	***	Significant		
Tunner mourrunon	> Farmer rationality	0.501	0.081	7.928	***	Significant		
	> Income	0.470	0.079	7.679	***	Significant		
Source: authors' computati		,						
Therefore, based	on Table 4 could be	formed	the str	ructural	l equa	ation of the		
exogenous latent variab	le to the endogenous la	atent var	iable is	s as foll	ows:			
$Y_1 = 0.305 X_1 + 0.501 X_2 = 0.470 Y_1 + e$	$X_2 + e$						$\langle $	Commented [U39]: Check again how to write the equation of SEM analysis results
Notification: Y_1 : Farmers' ration						(4)		Commented [MY40R39]: SEM is a structural equation model which is a development of regression and path analysis. Because this study uses two structural equation models, in this case, "e" is another factor that is not included in the model.
Y_2 : Income								
β_1, β_2 : Coefficient of	regression							
X_1 : Farmers' chara	acteristic							
X_2 : Farmers' motiv	vation							
e : Error								
						Table 7.		
	Square multiple	correlat	ion					
		Esti	imate					
	Farmers' rationality	0.4	442					
	Farmers' Income	0.2	221				\sim	Commented [U41]: Farm income (?)
Source: authors' computati								Commented [MY42R41]: It has been repaired according to
Table 7 showed that sim			•		-	•	l	suggestions
characteristics and farm	ners motivation of 44.29	%. The r	emainir	ng 55.8	% is e	explained by		
other factors not inclu	ded in the structural e	austion	model	The f	actor	that has the		

other factors not included in the structural equation model. The factor that has the strongest influence on farmer rationality is reflected by social rationality ($\lambda = 0.85$),

Vol. , No. , 202_

economic rationality ($\lambda = 0.89$), and technological rationality ($\lambda = 0.80$) is farmer motivation which is reflected by intrinsic motivation ($\lambda = 0.97$) and extrinsic motivation ($\lambda = 0.80$). Meanwhile income of farmers was explained by farmer rationality 22.1% and the remaining 87.9% is explained by other factors not include in the structural equation model. The factor that has the strongest influence on farmer income is farmer rationality which reflected by is reflected by economic rationality ($\lambda = 0.89$), social rationality ($\lambda = 0.85$), and technological rationality ($\lambda = 0.80$) is a strong shaper the latent variable of farmer motivation. Thus, intrinsic motivation and extrinsic motivation have the greatest potential contribute to farmer motivation.

5. DISCUSSION. The results of the SEM analysis show that the coefficient value of the influence of farmer motivation is positive, meaning that the higher the farmer's motivation, which is reflected by the higher the intrinsic motivation and extrinsic motivation, the higher the farmer's rationality. Intrinsic motivation is motivation that comes from within oneself. which usually arises without any external influence. Usualy people who are intrinsically motivated are more easily motivated to take action even though they can motivate themselves without needing to be motivated by others (E. A. Burns, 2021; Demartini et al., 2017).

The availability of land makes farmers motivated from within themselves to plant soybeans, by planting soybeans farmers experience enormous benefits by planting soybeans, both economic and social benefits from soybean farming activities. However, income from soybean farming cannot be used as the main source of income to meet the needs of farmer households

Extrinsic motivation is motivation or encouragement that arises from the outside or other people. Demartini et al. (2017); Maican et al. (2021); Ozdemir et al. (2021) stated that those who motivate or motivate extrinsic motivation are people who can encourage, attract, involve or stimulate others to take action. Extrinsic motivation has the power to change a person's will. Someone can change their mind from not wanting to be willing to do something because of this motivation (E. A. Burns, 2021; Widhiningsih, 2020; Yusuf & Yulianeu, 2023). The existence of government soybean assistance or programs has made farmers in Tasikmalaya Regency more motivated to plant soybeans, farmers feel helped in terms of providing inputs provided by the government to support soybean farming activities. Besides that, with the support of agricultural instructor through counseling and soybean farmers fields school helps farmers to apply technology as recommended. However, soybean farmers have hopes for this government assistance to be sustainable, both in terms of meeting the farmers' needs and the timely delivery of assistance.

Relationship between farmers' characteristics and farmers' motivation. Farmers' characteristics are positively related to farmers' motivation, this means that the higher of farmer's characteristics, which are reflected in the more productive the farmers' age, the higher of farmers' education, and the greater number of family dependents, the higher the farmer's motivation in soybean farming. Motivation is an impulse that arises both from within and from outside the individual, which is called

Vol. , No. , 202_

ISSN 2414-584X

Commented [U43]: add an explanation of the intrinsic and extrinsic motivation levels of soybean farmers in Tasikmalaya, so that the discussion not only explains that farmer characteristics are positively related to motivation but can explain what farmer characteristics are related to motivation in terms of motivation?

Commented [MY44R43]: It has been corrected and added as suggested

intrinsic motivation and extrinsic motivation to carry out a certain activity (Yusuf & Yulianeu, 2023). The motivation of farmers in soybean farming is to make a profit when they do not plant the main crop commodity, namely paddy, due to lack of water in the dry season. Soybean farming is an activity that has been carried out for generations with a relatively easy planting process with a low risk of failure and does not require too much water.

The research results reveal that farmers who have more family responsibilities and are older tend to be more motivated to cultivate soybeans when there is a water shortage. Farmers argue that according to their experience, soybeans are very suitable for planting when not planting rice during the dry season because this plant does not require a lot of water. This is in line with Murithi et al. (2016); Shea et al. (2020); Sinclair et al. (2014); Wijanarko & Taufiq (2016), Soybeans can still grow well in conditions of lack of water so they can be used as intercrops if the main crop which requires a lot of water is not planted by farmers. In this way, farmers will still earn income even though their main source of income, namely rice farming, is not planted because they get other sources from soybean farming.

It cannot be denied that farmers' goal in farming is to make a profit. Farmers will be more motivated to plant a commodity if the commodity is profitable for them. Soybean farming carried out by farmers in the research area is one strategy to obtain income when their main farming business, namely paddy, is not planted as a result of a lack of water supply. Based on the results of interviews with farmers, it was revealed that this is one of the crop rotations. According to Waha et al. (2018, 2020); Wu et al. (2018), they realize that if their land is continuously planted with one commodity, it can result in low productivity as well as an uninterrupted pest cycle.

Research result Balogh et al. (2020) shows that farmers in Hungary who are more productive and have higher education tend to be more motivated to carry out precision agriculture in the hope of obtaining higher production. Likewise with the research results Mellon-Bedi et al. (2020) in Northern Ghana, farmers who have many family responsibilities are more motivated to run better farming businesses due to a stronger economic incentive to be able to earn income in an effort to provide for their families.

The influence of farmers' characteristics on farmers' rationality. The influence of farmer characteristics on farmer rationality is reflected by age, education and family responsibilities. The number of family dependents is the indicator that most strongly reflects farmer characteristics ($\lambda = 0.95$), education ($\lambda = 0.90$), and age ($\lambda = 0.89$) so that the influence of the number of family dependents, education and age has the greatest potential for improving farmer characteristics.

If we look at the directional coefficient which has a positive sign, this means that the higher the characteristics of the farmer, which is reflected by the greater number of family responsibilities, the higher the education, and the more productive the age, causes the farmer to be more rational in thinking. This condition is something that is normal considering that facts on the ground show that the average farmer is the productive age range which allows him to think more rationally in running a soybean farming. The more productive age of farmers causes their mindset to be more open so

Vol. , No. , 202_

ISSN 2414-584X

Commented [U45]: add an explanation of the rationality levels of soybean farmers in Tasikmalaya, so that the discussion not only explains that farmer characteristics are positively related to rationality but can explain what farmer characteristics are related to rationality in terms of economic rationality, social rationality, or technology rationality?

Commented [MY46R45]: It has been corrected and added as suggested

that it is not too difficult to be able to accept new ideas and technology in an effort to achieve success in their farming, as well as the increasing quality of farming families causes the burden of life on farmers to decrease (Bahta et al., 2017; Zeweld et al., 2017). Family dependents reflect the large number of needs, both food and non-food, that must be provided by farmers, so that the greater the number of family dependents, the more rational farmers will be in soybean farming. This means that farmers will become more serious about pursuing soybean farming in the hope that the income they earn will be greater, which will ultimately be able to meet their family's needs. Liu & Wu (2015); Thomas et al. (2019), income is an estimator for household purchasing power.

Another farmer characteristic that reflects farmer rationality is education and age. The research results show that highly educated farmers think more rationally in cultivating soybeans because education is related to the knowledge they have. Even though the formal education received by farmers is dominated by basic education, in reality they attend non-formal education such as agricultural extension and field schools which are routinely held. Boza et al. (2021); Seok et al. (2018); Wulandari (2015), continuous non-formal education for farmers can increase farmers' knowledge and insight, which ultimately makes farmers think more rationally about how to use technology, which can ultimately increase their income.

The research results show that soybean farmers in the research area have acted rationally in running soybean farming, one of which can be seen from the varieties planted which are local varieties that are adaptive to local agroecosystem conditions. Using local varieties is one of the efforts made by farmers to minimize risks (Cordaro & Desdoigts, 2021; Domeier et al., 2018; Hu et al., 2019; Mutea et al., 2019; Switek & Sawinska, 2017). This is in line with Nephawe et al. (2021), that high rainfall and pest and disease attacks can reduce agricultural production.

The influence of motivation on farmers' rationality. Intrinsic motivation is the indicator that most strongly reflects farmer motivation ($\lambda = 0.97$), intrinsic motivation ($\lambda = 0.80$) so that the influence of intrinsic motivation and extrinsic motivation has the greatest potential to increase farmer motivation. Intrinsic motivation is an impulse that comes from a farmer. Decision making does not occur in a vacuum, meaning that needs are influenced by certain characteristics and situations (Domeier et al., 2018; Yusuf & Yulianeu, 2023). Farmers also look for other options until their needs are met so that the available options are not only assessed based on the potential to achieve goals, but also based on the potential to meet their needs.

The research results show that the motivation of farmers to run soybean farming is a choice to utilize land when they cannot grow other commodities. Farmers' understanding regarding soybean plants is that this plant does not require too much water but is adaptive to agroecosystem conditions in dry land. This is a rational choice for farmers considering the condition of the agroecosystem which is dominated by dry land. Research result Boyabatli et al. (2019); Zhang et al. (2020) in Africa and China shows that soybeans can achieve high productivity even though water availability is insufficient.

Vol. , No. , 202_

Another motivation for running a soybean farming business is efforts to implement government programs. The government provides seed and fertilizer assistance to farmers who want to run soybean farming. The program being implemented is an effort to reduce the government's dependence on soybean imports because in Indonesia soybeans are one of the important foods which are usually processed into other foods, for example tofu which is widely consumed by the public.

The effect of farmers' rationality on income. Economic rationality is the indicator that most strongly reflects farmers' rationality, namely economic rationality ($\lambda = 0,89$), social rationality ($\lambda = 0,85$), dan technological rationality ($\lambda = 0,80$) so that the influence of economic rationality, social rationality and technological rationality has the greatest potential to increase farmers' rationality. The results of the analysis show that the directional coefficient has a positive sign, meaning that the more rational farmers are in cultivating soybeans, which is reflected by the higher economic rationality, social rationality, social rationality, the higher the farmer's income.

Every farmer will of course always consider the pros and cons of the farming activities he carries out. Farmers will cultivate commodities that are profitable and obtain adequate income from their farming. The results of interviews with farmers revealed that the soybean business they run is not a main farming business so it is not the main source of income. This is what causes production to not be optimal as a result of farmers' not yet optimal mitigation efforts to avoid the risk of failure in soybean farming. Efforts to minimize the risk of loss are made by some farmers by harvesting soybeans when they are still young. De Silva & Kawasaki (2018); Gravitiani et al. (2020); Junaidi et al. (2022); Shen & Odening (2013); Yusuf et al. (2021), This is a form of adaptation carried out by farmers to minimize the risk of loss or crop failure, which is a form of economic rationality.

Soybean planting in rain-fed lowland paddy fields is usually carried out on land owned by themselves or controlled by farmer groups, and some are planted on Perhutani land and land owned by plantation companies, which are handed over to the community to plant and use, with an agreement not to plant perennial crops and cassava. The company does not demand any fees or rent from the farmers managing the land, but only entrusts the land to be looked after and maintained.

One form of social rationality carried out by soybean farmers at the research location is related to land conditions, agroecosystems that are suitable for developing soybeans, namely rainfed paddy fields, dry land (fields, mixed plantations, and plantations), and abandoned dry land (shrub forests, bushes, and reed/grass fields). Farmers usually use the Grobogan and Anjasmoro varieties which are adaptive to the conditions of their agroecosystem. Didorenko et al. (2021); Harsono et al. (2022); Park et al. (2023); Sayaka et al. (2021); Shea et al. (2020); Xiaoming & Qiong (2018); Zhang et al. (2020) adding that the existential condition of humanity is currently becoming more complex, when the temporality of life faces ecological erosion and thermodynamic conditions of sustainability so that the function of environmental rationality becomes something important.

Vol. , No. , 202_

ISSN 2414-584X

Commented [U47]: add an explanation of the income levels of soybean farming in Tasikmalaya, so that the discussion not only explains that farmer rationality are positively related to income but can explain what kind of rationality are related to farming income?

Commented [MY48R47]: It has been corrected and added as suggested

Farmers sell most of their soybean production to farmer groups who then resell it to agents who also act as wholesalers. Good quality soybeans will be used for seeds, while medium and low-quality soybeans will be sold to tofu and tempeh producers. Based on this, the income received by soybean farmers ranges from IDR 9,850,000 to IDR 10,478,000 per hectare.

6. CONCLUSIONS.

Based on the research results, it can be concluded as follows:

1. Farmer characteristics as reflected by age, education level and family dependents are positive and significant related to farmer motivation as reflected by intrinsic motivation and extrinsic motivation.

2. Farmer characteristics as reflected by age, education level and family dependents have a positive and significant effect on farmer rationality as reflected by social rationality, economic rationality, and technological rationality.

3. Farmer motivation as reflected by intrinsic motivation and extrinsic motivation has a positive and significant effect on farmer rationality as reflected by social rationality, economic rationality, and technological rationality.

4. Farmers' rationality as reflected by social rationality, economic rationality, and technological rationality has a positive and significant effect on farmer income.

7. LIMITATIONS AND FUTURE RESEARCH.

There are several things that are limitations in this research which in the future should be improved by future researchers. The limitations of this research are: 1) Only two areas were used as research objects, namely Jatiwaras and Pancatengah subdistricts, so they do not describe the actual situation; 2) The object of research is only focused on farmers who plant soybeans on small amounts of land, even though most farmers plant soybeans in paddy fields during the dry season as an effort to utilize land when water availability is very low.

Funding: This research was funded by Siliwangi University's internal research budget.

Acknowledgments: Thank you to the Rector of Siliwangi University who has fully funded this research. Hopefully this research will provide many benefits to all parties.

Conflict of interest: This article, in whole or in part, has never been published in any journal.

REFERENCES

1. Ali, M. S. S., Bakri, R., Rukmana, D., Demmallino, E. B., Salman, D., & Marsuka. (2020). Farmers rasionality in doing land conversion. *IOP Conference Series: Earth and Environmental Science*, 486(1), 1–7. https://doi.org/10.1088/1755-1315/486/1/012017.

2. Bahta, S., Wanyoike, F., Katjiuongua, H., & Marumo, D. (2017). Characterisation of food security and consumption patterns among smallholder

16

Vol. , No. , 202_

Commented [U49]: Farm income (??)
Commented [MY50R49]: It has been repaired according to
suggestions

livestock farmers in Botswana. *Agriculture and Food Security*, 6(1). https://doi.org/10.1186/s40066-017-0145-1.

3. Balogh, P., Bujdos, A., Czibere, I., Fodor, L., Gabnai, Z., Kovach, I., Nagy, J., & Bai, A. (2020). Main motivational factors of farmers adopting precision farming in Hungary. *Agronomy*, *10*(4), 2–19. https://doi.org/10.3390/AGRONOMY10040610.

4. Boyabatli, O., Nasiry, J., & Zhou, Y. H. (2019). Crop planning in sustainable agriculture: Dynamic farmland allocation in the presence of crop rotation benefits. *Management Science*, *65*(5), 2060–2076. https://doi.org/10.1287/mnsc.2018.3044.

5. Boza, S., Espinoza, M., Pertuzé, R., Mora, M., & Orellana, K. (2021). Description and assessment of a collaborative agricultural extension program adopted under the triple helix model of innovation. *International Journal of Agriculture and Natural Resources*, 48(3), 248–258. https://doi.org/10.7764/ijanr.v48i3.2315.

6. BPS. (2019). *Statistik Pertanian Indonesia* (A. A. Susanti & B. Waryanto, Eds.). Pusat Data dan Sistem Informasi Pertanian Kementerian Pertanian Republik Indonesia.

7. BPS. (2020). Statistik Indonesia. Badan Pusat Statistik.

8. BPS. (2021). Indikator Kesejahteraan Rakyat. www.freepik.com/BPS.

9. Bros, C., Desdoigts, A., & Kouadio, H. (2019). Land tenure insecurity as an investment incentive: The case of migrant cocoa farmers and settlers in Ivory Coast. *Journal of African Economies*, 28(2), 147–175. https://doi.org/10.1093/jae/ejy019.

10. Burns, E. A. (2021). Regenerative Agriculture farmer motivation, environment and climate improvement. *Policy Quarterly*, 17(3), 54–60.

11. Burns, T., & Roszkowska, E. (2016). Rational choice theory: Toward a psychological, social, and material contextualization of human choice behavior. *Theoretical Economics Letters*, 06(02), 195–207. https://doi.org/10.4236/tel.2016.62022.

12. Cordaro, F., & Desdoigts, A. (2021). Bounded rationality, social capital and technology adoption in family farming: Evidence from Cocoa-tree crops in Ivory Coast. *Sustainability* (*Switzerland*), *13*(7483), 1–20. https://doi.org/10.3390/su13137483.

13. Danso, A. G., Dagunga, G., & Ehiakpor, D. S. (2020). Rural non-farm income diversification: Implications on smallholder farmers' welfare and agricultural technology adoption in Ghana. *Heliyon*, *6*(11). https://doi.org/10.1016/j.heliyon.2020.e05393.

14. Davis, B., Di Giuseppe, S., & Zezza, A. (2017). Are African households (not) leaving agriculture? Patterns of households' income sources in rural Sub-Saharan Africa. *Food Policy*, 67, 153–174. https://doi.org/10.1016/j.foodpol.2016.09.018.

15. De Silva, M. M. G. T., & Kawasaki, A. (2018). Socioeconomic vulnerability to disaster risk: A case study of flood and drought impact in a rural Sri Lankan community. *Ecological Economics*, *152*, 131–140. https://doi.org/10.1016/j.ecolecon.2018.05.010.

16. Demartini, E., Gaviglio, A., & Pirani, A. (2017). Farmers' motivation and perceived effects of participating in short food supply chains: Evidence from a North

17

Italian survey. *Agricultural Economics (Czech Republic)*, 63(5), 204–216. https://doi.org/10.17221/323/2015-AGRICECON.

17. Didorenko, S. V., Abugaliyeva, A. I., Yerzhebayeva, R. S., Plotnikov, V. G., & Ageyenko, A. V. (2021). Monitoring quality and yield capacity of soybean varieties during the creation of various ecotypes in Kazakhstan. *Agrivita*, 43(3), 558–568. https://doi.org/10.17503/agrivita.v43i3.2799.

18. Domeier, M., Sachse, P., & Schäfer, B. (2018). Motivational reasons for biased decisions: The sunk-cost effect's instrumental rationality. *Frontiers in Psychology*, *9*, 1–11. https://doi.org/10.3389/fpsyg.2018.00815.

19. Ekunyi, N. O., Uguru, S. N., Victor, A. E., & Ogonna, C. I. (2019). Farm and non-farm income diversification activities among grural household in Southeast, Nigeria. *Journal of Agricultural Extension*, 23(2), 113–121. https://doi.org/10.11226/v23i2.

20. Firdaus, R. B. R., Leong Tan, M., Rahmat, S. R., & Senevi Gunaratne, M. (2020). Paddy, rice and food security in Malaysia: A review of climate change impacts. In *Cogent Social Sciences* (Vol. 6, Issue 1). Cogent OA. https://doi.org/10.1080/23311886.2020.1818373.

21. Gravitiani, E., Daerobi, A., & Susilowati, F. (2020). Crop insurance as farmers adaptation for climate change risk on agriculture in Surakarta residency-Indonesia. *Int. J. Trade and Global Markets*, *13*(2), 251–266.

22. Hair, J. F. J., Black, W. C., Babin, B. J., & Anderson, R. E. (2010). *Multivariate Data Analysis* (7th ed.). Pearson Prentice Hall.

23. Harsono, A., Harnowo, D., Ginting, E., & Adi Anggraeni Elisabeth, D. (2022). Soybean in Indonesia: Current Status, Challenges and Opportunities to Achieve Self-Sufficiency. In *Legumes Research* (Vol. 1). Intech Open. https://doi.org/10.5772/intechopen.101264.

24. Hu, M., Liu, Y., & Wang, W. (2019). Socially beneficial rationality: The value of strategic farmers, social entrepreneurs, and for-profit firms in crop planting decisions. *Management Science*, 65(8), 3654–3672. https://doi.org/10.1287/mnsc.2018.3133.

25. Junaidi, J., Amril, A., & Hernando, R. (2022). Economic coping strategies and food security in poor rural households. *Agricultural and Resource Economics*, 8(1), 30–51. https://doi.org/https://doi.org/10.51599/are.2022.08.01.02.

26. Khanal, U., Wilson, C., Hoang, V. N., & Lee, B. (2018). Farmers' adaptation to climate change, its determinants and impacts on rice yield in Nepal. *Ecological Economics*, *144*, 139–147. https://doi.org/10.1016/j.ecolecon.2017.08.006.

27. Le Coent, P., Preget, R., & Thoyer, S. (2018). *Do farmers follow the herd? The influence of social norms in the participation to agri-environmental schemes.* https://halshs.archives-ouvertes.fr/halshs-01936004.

28. Li, B., & Guo, Q. (2017). The Integration of Economics and Psychology and Extension of Behavioral Economics with Applications A Review of Main Contributions by 2017 Nobel Economics Laureate. *Foreign Economics & Management*, 39(11), 138–152.

29. Liu, C., & Wu, Q. (2015). A study farmers' rationality based on maslows hierarchy of needs. *Asian Agriculture Research*, 7(12), 63–65.

30. Maican, S. S., Muntean, A. C., Pastiu, C. A., Stepien, S., Polcyn, J., Dobra, I. B., Darja, M., & Moisa, C. O. (2021). Motivational factors, job satisfaction, and economic performance in romanian small farms. *Sustainability (Switzerland)*, *13*(11). https://doi.org/10.3390/su13115832.

31. Mellon-Bedi, S., Descheemaeker, K., Hundie-Kotu, B., Frimpong, S., & Groot, J. C. J. (2020). Motivational factors influencing farming practices in northern Ghana. *NJAS - Wageningen Journal of Life Sciences*, *92*(100326), 1–13. https://doi.org/10.1016/j.njas.2020.100326.

32. Murithi, H. M., Beed, F., Tukamuhabwa, P., Thomma, B. P. H. J., & Joosten, M. H. A. J. (2016). Soybean production in Eastern and Southern Africa and threat of yield loss due to soybean rust caused by phakopsora pachyrhizi. *Plant Pathology*, 65(2), 176–188. https://doi.org/10.1111/ppa.12457.

33. Mutea, E., Bottazzi, P., Jacobi, J., Kiteme, B., Speranza, C. I., & Rist, S. (2019). Livelihoods and food security among rural households in the North-Western Mount Kenya Region. *Frontiers in Sustainable Food Systems*, *3*, 1–12. https://doi.org/10.3389/fsufs.2019.00098.

34. Ndhleve, S., Dapira, C., Kabiti, H. M., Mpongwana, Z., Cishe, E. N., Nakin, M. D. V., Shisanya, S., & Walker, K. P. (2021). Household food insecurity status and determinants: The case of Botswana and South Africa. *Agraris*, 7(2), 207–224. https://doi.org/10.18196/agraris.v7i2.11451.

35. Nephawe, N., Mwale, M., Zuwarimwe, J., & Tjale, M. M. (2021). The impact of water-related challenges on rural communities food security initiatives. *Agraris*, 7(1), 11–23. https://doi.org/10.18196/agraris.v7i1.9935.

36. Ntshangase, N., Muroyiwa, B., & Sibanda, M. (2018). Farmers' perceptions and factors influencing the adoption of no-till conservation agriculture by small-scale farmers in Zashuke, KwaZulu-Natal Province. *Sustainability*, *10*(2), 555. https://doi.org/10.3390/su10020555.

37. Ozdemir, H. O., Kan, M., Dogan, H. G., & Kan, A. (2021). Intrinsic motivation for creativity of agricultural holdings in Kirşehir Province of Turkey. *Ciencia Rural*, *51*(3), 1–15. https://doi.org/10.1590/0103-8478cr20200112.

38. Park, Y. H., Choi, S. H., Kwon, Y. J., Kwon, S. W., Kang, Y. J., & Jun, T. H. (2023). Detection of soybean insect pest and a forecasting platform using deep learning with unmanned ground vehicles. *Agronomy*, *13*(2), 1–16. https://doi.org/10.3390/agronomy13020477.

39. Ruhyana, N. F., Essa, W. Y., & Mardianis. (2020). Sociodemographic factors affecting household food security in Sumedang Regency West Java Province. *Agraris*, 6(1), 38–51. https://doi.org/10.18196/agr.6189.

40. Sayaka, B., Swastika, D. K. S., & Saputra, Y. H. (2021). Challenges of soybean self-sufficiency policy in Indonesia. *IOP Conference Series: Earth and Environmental Science*, 648(1), 1–9. https://doi.org/10.1088/1755-1315/648/1/012035 41. Seok, J. H., Moon, H., Kim, G. S., & Reed, M. R. (2018). Is aging the

19

important factor for sustainable agricultural development in Korea? Evidence from the relationship between aging and farm technical efficiency. *Sustainability*, *10*(7), 2–15. https://doi.org/10.3390/su10072137.

42. Setiawan, I. (2012). Dinamika Pemberdayaan Petani: Sebuah Refleksi dan Generalisasi Kasus di Jawa Barat. Widya Padjadjaran.

43. Shea, Z., M. Singer, W., & Zhang, B. (2020). Soybean Production, Versatility, and Improvement. In *Legume Crops*. IntechOpen. https://doi.org/10.5772/intechopen.91778.

44. Shen, Z., & Odening, M. (2013). Coping with systemic risk in index-based crop insurance. *Agricultural Economics (United Kingdom)*, 44(1), 1–13. https://doi.org/10.1111/j.1574-0862.2012.00625.x.

45. Sinclair, T. R., Marrou, H., Soltani, A., Vadez, V., & Chandolu, K. C. (2014). Soybean production potential in Africa. *Global Food Security*, *3*(1), 31–40. https://doi.org/10.1016/j.gfs.2013.12.001.

46. Switek, S., & Sawinska, Z. (2017). Farmer rationality and the adoption of greening practices in Poland. *Scientia Agricola*, 74(4), 275–284. https://doi.org/10.1590/1678-992X-2016-0167.

47. Tang, D. K. H. (2019). Climate change and paddy yield in Malaysia: A short communication. *Global Journal of Civil and Environmental Engineering*, *1*, 14–19. www.raftpubs.com.

48. Thiede, B. C., & Gray, C. L. (2017). Heterogeneous climate effects on human migration in Indonesia. *Population and Environment*, *39*(2), 147–172. https://doi.org/10.1007/s11111-016-0265-8.

49. Thogersen, J. (2014). The mediated influences of perceived norms on proenvironmental behavior. *Revue d'Economie Politique*, 124(2), 179–193. https://doi.org/10.3917/redp.242.0179.

50. Thomas, F., Midler, E., Lefebvre, M., & Engel, S. (2019). Greening the common agricultural policy: a behavioural perspective and lab-in-the-field experiment in Germany. *European Review of Agricultural Economics*, 46(3), 367–392. https://doi.org/10.1093/erae/jbz014.

51. Vortkamp, I., & Hilker, F. M. (2023). Farmers' land-use decision-making: A dynamical modelling approach that integrates qualitative knowledge about social norms into a quantitative model. *People and Nature*, 5(4), 1147–1159. https://doi.org/10.1002/pan3.10480.

52. Waha, K., Dietrich, J. P., Portmann, F. T., Siebert, S., Thornton, P. K., Bondeau, A., & Herrero, M. (2020). Multiple cropping systems of the world and the potential for increasing cropping intensity. *Global Environmental Change*, *64*, 1–13. https://doi.org/10.1016/j.gloenvcha.2020.102131.

53. Waha, K., Van Wijk, M. T., Fritz, S., See, L., Thornton, P. K., Wichern, J., & Herrero, M. (2018). Agricultural diversification as an important strategy for achieving food security in Africa. *Global Change Biology*, 24(8), 3390–3400. https://doi.org/10.1111/gcb.14158.

54. Wang, B., Zeng, D., & Yang, B. (2021). Decomposing peer effects in pro-

environmental behaviour: Evidence from a Chinese nationwide survey. *Journal of Environmental Management*, 295, 1–10. https://doi.org/10.1016/j.jenvman.2021.113100.

55. Wang, H., Qiu, L., Chen, Z., Li, F., Jiang, P., Zhang, A., & Nie, X. (2022). Is rationality or herd more conducive to promoting farmers to protect wetlands? A hybrid interactive simulation. *Habitat International*, *128*. https://doi.org/10.1016/j.habitatint.2022.102647.

56. Widhiningsih, D. F. (2020). Young farmers' motivation and participation in horticultural organic farming in Yogyakarta, Indonesia. *International Journal of Social Ecology and Sustainable Development*, 11(1), 45–58. https://doi.org/10.4018/IJSESD.2020010104.

57. Wijanarko, A., & Taufiq, A. (2016). Effect of lime application on soil properties and soybean yield on tidal land. *Agrivita*, 38(1), 14–23. https://doi.org/10.17503/agrivita.v38i1.683.

58. Wu, W., Yu, Q., You, L., Chen, K., Tang, H., & Liu, J. (2018). Global cropping intensity gaps: Increasing food production without cropland expansion. *Land Use Policy*, *76*, 515–525. https://doi.org/10.1016/j.landusepol.2018.02.032.

59. Wulandari, R. (2015). Information needs and source information of agricultural extension workers in DIY. *AGRARIS: Journal of Agribusiness and Rural Development Research*, 1(2), 85–87. https://doi.org/10.18196/agr.1212.

60. Xiaoming, Z., & Qiong, L. (2018). A brief introduction of main deseas and insect pests in soybean production in the global top five soybean production countries. *Plant Diseases and Pests*, *9*(1), 17–21. https://doi.org/10.19579/j.cnki.plant-d.p.2018.01.004.

61. Yanuarti, R., Aji, J. M. M., & Rondhi, M. (2019). Risk aversion level influence on farmer's decision to participate in crop insurance: A review. In *Agricultural Economics (Czech Republic)* (Vol. 65, Issue 10, pp. 481–489). Czech Academy of Agricultural Sciences. https://doi.org/10.17221/93/2019-AGRICECON.

62. Yusuf, M. N., Isyanto, A. Y., & Sudradjat, S. (2021). Factors that influence farmer's behavior towards risk. *E3S Web of Conferences*, 226, 1–6. https://doi.org/10.1051/e3sconf/202122600030.

63. Yusuf, M. N., & Yulianeu, A. (2023). Energizing organizational learning and organizational performance: Human capital theory perspective. *Quality - Access to Success*, 24(192), 82–93. https://doi.org/10.47750/QAS/24.192.11.

64. Zeweld, W., Van Huylenbroeck, G., Tesfay, G., & Speelman, S. (2017). Smallholder farmers' behavioural intentions towards sustainable agricultural practices. *Journal of Environmental Management*, 187, 71–81. https://doi.org/10.1016/j.jenvman.2016.11.014.

65. Zhang, R., Mu, Y., Li, X., Li, S., Sang, P., Wang, X., Wu, H., & Xu, N. (2020). Response of the arbuscular mycorrhizal fungi diversity and community in maize and soybean rhizosphere soil and roots to intercropping systems with different nitrogen application rates. *Science of the Total Environment*, 740, 1–15. https://doi.org/10.1016/j.scitotenv.2020.139810.

6. Bukti Konfirmasi Review dan Hasil Review Ketiga (30 Agustus 2024)



Regarding the article

Agricultural and Resource Economics E-Journal <editor.are.journal@gmail.com> To: Muhamad Nurdin Yusuf <muhamadnurdinyusuf@unigal.ac.id> 30 August 2024 at 04:23

Dear author, Please consider some wishes (highlighted in blue). Thank you!

Yours sincerely, Prof. Kucher

Best regards, Editorial Board of Agricultural and Resource Economics https://are-journal.com

485_Djuliansah_ред 15.06.docx 550К 7. Bukti Konfirmasi Review dan Hasil Review Ketiga (03 September 2024)



Regarding the article

Muhamad Nurdin Yusuf <muhamadnurdinyusuf@unigal.ac.id> To: Agricultural and Resource Economics E-Journal <editor.are.journal@gmail.com> 3 September 2024 at 08:54

The fix has been done and is highlighted in blue. Thank you! [Quoted text hidden]

485_Djuliansah_ред 15.06.docx 208К

JEL:

RATIONALITY OF SOYBEAN FARMERS: THE FINDINGS FROM RAINFED FIELD AGROECOSYSTEMS IN TASIKMALAYA, INDONESIA

Purpose. This research aims to examine the factors that influence the rationality and income of soybean farmers, especially in rain fed field agroecosystems.

Methodology / approach. The research was designed quantitatively with a type of survey on 263 soybean farmers from a total population of 768 farmers spread across Jatiwaras and Pancatengah subdistricts, Tasikmalaya Regency, which is one of the centers for soybean development in West Java. The determination of the farmer sample was carried out proportionally randomly using the Slovin formula with an error rate of 5 percent. The data analyzed is primary data obtained directly from farmers using a questionnaire with a Likert scale consisting of 5 answer choices. The analytical tool used is SEM (Structural Equation Model) with AMOS to determine the influence between variables.

Results. The research results show that: 1) Farmer characteristics have a significant positive relationship with farmer motivation. This shows that the characteristics of farmers are a strong driving force to increase their motivation in soybean farming to be even better in an effort to increase their income; 2) Farmer characteristics have a significant positive effect on farmer rationality. The older of age, the higher of education, and the greater burden responsibility family depend of farmer's, the more rational they think a soybean farming, meaning they will be more careful in cultivating soybeans to minimize the risk of losses that they might receive; 3) Farmer motivation has a significant positive effect on farmer rationality. This shows that the stronger farmer's motivation in soybeans farming, the more rational it makes them in thinking about farming as well as possible; 4) Farmer rationality has a significant positive effect on income. This shows that more rational the farmers' thinking in soybean farming, in the sense that they can make good use of social networks, soybean farming efficiently, and adopt technology, they can increase production which ultimately increases income,

Please add more important results

Originality / scientific novelty. This study focuses more on the rationality of small farmers in Indonesia who have many structural weaknesses, namely limited land ownership, the average age of farmers is old, low education levels, and many family responsibilities which are limitations in soybean farming, how small farmers connection to motivation in soybean farming and whether this farmer rationality can increase their income where several previous research only discussed the rationality of farmers without considering socio-economic factors, especially small farmers.

Please indicate the degree of novelty: what has been done for the first time? what has been improved?

Practical value / implications. Special attention is needed from the government so that soybean

Vol. , No. , 202_

ISSN 2414-584X

been widely studied, namely the relationship between farmers' rationality with characteristics and motivation. However, there are some things that need to be strengthened, including (1) the background of the research needs to be added a paragraph explaining the condition of soybean farming in the research area, (2) the structural model built does not yet have a strong theoretical basis so that the author can add literature on the concepts of rationality, motivation and characteristics of farmers, (3) in the discussion section, the level of motivation, rationality and income variables needs to be displayed (e.g. in tabular form).

Commented [U1]: This article analyses something that has not

suggestions

Commented [MY3]: Added as per suggestion

Commented [MY4]: Added as per suggestion

farming can be sustainable so that it can reduce dependence on imports. This can be implemented through a price policy mechanism that favors farmers, optimizing the role of cooperative institutions which can position farmers as price makers which in turn will increase farmers' motivation to be able to run profit-oriented soybean farming.

Key words: agroecosystem, farmer rationality, income, soybean

1. INTRODUCTION.

Small farmers, especially in developing countries, are a group of poor people in rural areas who are faced with the problem of income uncertainty, one of which is caused by climate change (Hu et al., 2019; Khanal et al., 2018; Tang, 2019; Thiede & Gray, 2017). Climate change not only poses a risk to food security as a result of water shortages in the dry season and excess water in the rainy season, but can further impact the welfare of society, especially small farmers who have limited land ownership and low education (Gravitiani et al., 2020; Yusuf et al., 2021).

Soybeans are one of the many types of plants cultivated as a provider of staple foods as well as a source of protein (Zhang et al., 2020). Apart from being needed by the food industry, soybeans are also needed by the animal feed industry. As a food source, soybeans act as a very important source of vegetable protein in order to improve people's nutrition, because apart from being safe for health, it is also relatively cheap compared to animal protein sources (Park et al., 2023; Sayaka et al., 2021; Shea et al., 2020; Xiaoming & Qiong, 2018).

The need for soybeans in Indonesia continues to increase along with population growth and the need for industrial raw materials for food processing such as tofu, tempeh, soy sauce, soy milk, tauco, snacks, and so on which in 2020, the average level of soybean consumption will be around 11-12kg/capita/year (Harsono et al., 2022; Sayaka et al., 2021). According to BPS (2019, 2020), soybean production in Indonesia is only 982,598 tons, which is not comparable to domestic demand which reaches 3,600,000 tons, so it is necessary to import 2.6 million tons, this is more due to the low productivity of soybeans at the farmer level, which is the average over the last 10 years (2010-2020) only reached 1.50-1.54 tons per hectares. According to Harsono et al. (2022); Shea et al. (2020); Xiaoming & Qiong (2018), the low productivity of soybeans is caused by: a) high competition for land use; b) low stability of crop yields because soybeans are very susceptible to pests and disease attacks; c) efforts to expand planting areas have not been successful; d) low quality of seeds used; e) the soybean trading system is less conducive; f) less intensive cultivation techniques, and g) low profits from soybean farming compared to other crop farming. This productivity has not been achieved as a result of the use production facilities that are not in accordance with the recommendations. This huge productivity gap provides an opportunity to increase production by increasing productivity at the farm level (Didorenko et al., 2021; Yanuarti et al., 2019).

However, when the income earned by farmers is not commensurate with the losses they experience, farmers will not want to carry out their farming (Burns & Roszkowska, 2016). According to (Li & Guo, 2017), there are three basic elements of

Vol. , No. , 202_

ISSN 2414-584X

Commented [U5]: What are the various causes behind the importance of analysing farmers' rationality? (check:"bounded rationality" according Herbert Simon (1950s) or https://www.sciencedirect.com/science/article/abs/pii/S019739752 2001448)

Then add an explanatory sentence that soybean farmers in Tasikmalaya are faced with rationality when deciding to plant soybeans, namely acceptance of the utility to be received (referring to the concept of rationality: acceptance based on certain reasons (i.e. economic, social, and technological reasons).

Commented [MY6R5]: It has been repaired according to suggestions

decision making based on human behavior, namely: a) bounded rationality; b) limited willpower; c) limited personal interests. The concept of bounded rationality implies that actors pursue utility maximization, whereas the notion of bounded self-interest means that they not only pursue economic interests, but also pay attention to fairness and trust. Therefore, farmers' behavioral decisions will be influenced by social interactions with other farmers, resulting in group behavior that is not entirely selfinterested (Wang et al., 2021).

Soybeans can be planted in almost all agroecosystems, both paddy fields and land, one of which is West Java Province which is one the soybean development areas in Indonesia. According to BPS (2019), the agroecosystem conditions on the island of Java really support the development soybeans in Indonesia, which is supported by the potential for paddy fields of 3.8 million hectares and land of 2.6 million hectares. Harsono et al. (2022); Xiaoming & Qiong (2018), on irrigated paddy fields, soybeans can be planted using a paddy-soybean planting system, and a paddy-soybean planting system on non-irrigated paddy fields. The main obstacle to cultivating soybeans on optimal land is competition with other commodities that have more land, economic value, especially corn (Sayaka et al., 2021; Seok et al., 2018).

One of the soybean development areas in Indonesia is Tasikmalaya Regency, West Java Province. Soybean production in Tasikmalaya Regency from 2011 – 2015 has increased by 131 percent, from 2,807 tons in 2011 to 6,476 tons in 2015, with an average annual increase of 38 percent. In addition, the average productivity is high, even some sub-districts with soybean production centers have higher productivity than the productivity of West Java Province and the national. The average soybean productivity in West Java is 1.63 tons per hectare, while the national average soybean productivity is 1.56 tons per hectare (BPS, 2020). The high increase in production and productivity shows that Tasikmalaya Regency has the potential for developing a large and sustainable soybean agribusiness to contribute to the national soybean selfsufficiency program. With limited land and water, farmers in Tasikmalaya Regency have acted rationally in cultivating soybeans and whether the farmers' rationality can improve their income? This research aims to examine the factors that influence rationality and income of soybean farmers, especially in rain fed field agroecosystems.

2. LITERATURE REVIEW.

Soybean productivity is locally specific, determined by the agroecological characteristics of the planting area. Didorenko et al. (2021); Shea et al. (2020); Xiaoming & Qiong (2018), state that soybean productivity is generally influenced by the use of superior soybean varieties and the application of soybean cultivation technology in accordance with recommendations or suggestions. Specific land conditions have consequences that demand rational actions by farmers in managing the right timing of planting and harvesting. This is necessary because planting and harvesting time planning can be a determinant of the success of farming. Ali et al. (2020); Cordaro & Desdoigts (2021); Hu et al. (2019); Yusuf et al. (2021), stated that in farming activities it is often found that many farmers carry out farming activities

3

Vol. , No. , 202_

ISSN 2414-584X

based on habit and experience alone so that rationality is often ignored. This can be caused by the existence of several problems among farmers, such as limited capital and the difficulty of obtaining production facilities that influence farmers in making decisions. Therefore, the rationality of farmers is needed in doing farming as an effort to obtain maximum profits. This is in line with Bros et al. (2019); Wang et al. (2022), although profit is an important factor, it is not only thing that drives farmers to make decisions in economic context. Apart from economic factors, there are also non-economic factors that encourage farmers to make decisions, especially in relation to other farmers and their opinions regarding the use of technology in the farming they do (Ali et al., 2020; Balogh et al., 2020; Le Coent et al., 2018; Liu & Wu, 2015). Social norms are rules of behavior that are supported by a combination of empirical and normative expectations (Thogersen, 2014; Thomas et al., 2019). According to Le Coent et al. (2018); Vortkamp & Hilker (2023), in practice, there are some farmers who are very reluctant to apply new technology in running their farming business even though it can theoretically increase their income.

With the limited availability of land and water, namely rain-fed lowland paddy fields, farmers will usually consider their decision to carry out soybean farming more by prioritizing rationality which aims to obtain higher income with the technology they have mastered. According to Harsono et al. (2022), soybean productivity in Indonesia using farmer technology is still relatively low, ranging from 1.5 - 1.8 tonnes per hectare, even though if farmers use advanced technology the potential productivity that can be achieved in the lowlands is 3 tonnes per hectare. The rationality of a farmer is not entirely related to maximizing the economy in his farming business, but also considering the social (cultural) and environmental benefits of his decision making to carry out soybean farming (Cordaro & Desdoigts, 2021; Hu et al., 2019; Sayaka et al., 2021; Shea et al., 2020). This was emphasized by Setiawan (2012) that farmers actually always adapt to the environment in which they live and are always creative in coming up with new ideas through local wisdom. The diversity of knowledge, technological wisdom and local resources is a fact of the empowerment of the founders and generations of farmers. Based on the search for previous research results, the following hypothesis can be formulated:

H1: Farmer characteristics have a positive corelated and significance on farmer motivation.

The characteristics of farmers are many and varied, but the most important are age, education and family responsibilities (Seok et al., 2018). Age is related to motivation, this means that the more productive the age, the stronger the motivation of farmers to run a business and adopt a technology. Maican et al. (2021); Bedi et al. (2020); Switek & Sawinska (2017), not only includes meeting the living needs of farmers, but is also related to increasing the need for agricultural production facilities and infrastructure. Likewise with education, the higher a person's level of education causes greater insight and knowledge so that access to obtain something will be more open (Ozdemir et al., 2021; Widhiningsih, 2020). The increasing number of family responsibilities causes the burden of life on farmers to become more numerous and

Vol. , No. , 202_

Δ

ISSN 2414-584X

Commented [U7]: Add an explanation of the concept of rationality, to underpin the types of rationality used in this research analysis.

The concept of rationality shows that actors pursue utility maximization, so an explanation is needed to define economic, social and technological rationality.

The equation model needs a stronger conceptual foundation in this literature review section.

Commented [MY8R7]: It has been repaired according to suggestions

Commented [U9]: Add the literature on which this sentence is based.
Commented [MY10R9]: It has been repaired according to suggestions
Commented [U11]: use other terms that are more appropriate
Commented [MV12P11]: It has been repaired according to

Commented [MY12R11]: It has been repaired according to suggestions

varied, this of course is a demand for farmers to be able to work harder in an effort to meet their family's living needs (Demartini et al., 2017).

H2: Farmer characteristics have a positive effect and significance on farmer rationality.

In a sociological approach, age plays an important role in determining a decision, this is more because age determines a person's level of maturity (Hu et al., 2019). Mature farmers tend to think more rationally than younger farmers. In making decisions, farmers with higher education tend to be more careful by considering the various risks they may face (Cordaro & Desdoigts, 2021; Domeier et al., 2018; Switek & Sawinska, 2017).

H3: Farmer motivation have a positive effect and significance on farmer rationality.

Usually farmers are motivated to cultivate a type of plant if the plant has a low risk but can provide added value for farmers (Yusuf et al., 2021). Motivation itself is an impulse from within itself as a result of a demand, both economic and non-economic, which can be carried out through rational thinking (Balogh et al., 2020; Cordaro & Desdoigts, 2021; Hu et al., 2019). Cordaro & Desdoigts (2021), stated that farmers will adopt a technology after going through stages of rational thinking that can be profitable.

H4: Farmer rationality have a positive effect and significance on farmer income.

Farmers' rationality is very important so that they can adopt technology in the agricultural sector. Cordaro & Desdoigts (2021); Hu et al. (2019), farmers who think rationally will be easier to persuade to abandon old conventional methods and replace them with new technology that can increase income. Several studies show that farmers who are younger and more advanced in thinking can run businesses better (Ali et al., 2020; Boyabatli et al., 2019; Switek & Sawinska, 2017).

3. METHODOLOGY.

The research was designed quantitatively using a survey method on 263 farmers who cultivate soybeans on land out of a total of 768 farmers spread across Jatiwaras and Pancatengah subdistricts, Tasikmalaya. The research location was determined deliberately with the consideration that it is one of the soybean development areas in Indonesia. The sample of farmers was determined randomly using the Slovin formula with an error rate of 5 percent, which was determined proportionally.

The data used in this study consisted of primary data and secondary data. Primary data is data obtained directly from soybean farmers using interview techniques using a questionnaire guide, and FGD (Focus Group Discussion). Meanwhile, secondary data was obtained from related offices and agencies, journals, books and other data sources.

Data processing and analysis were performed using descriptive statistics and inferential statistics with multiple linear regressions to determine the functional relationship between variables. The multiple linear regression equation models in this study are as follows:

Wodel 2: $\mathbf{Y}_2 - \mathbf{p}_1 \mathbf{Y}_1 + \mathbf{e}^2 \dots \mathbf{v}_2$	~	ISSN 2414-584X
Model 1: $Y_1 = \beta_1 X_1 + \beta_2 X_2 + e$ Model 2: $Y_2 = \beta_1 Y_1 + e$		

Agricultural and Resource Economics: International Scientific E-Journal	•
http://are-journal.com	

Y_1 : Farmer rationality Y_2 : Income β_1 β_2 : Coefficient of regression	Notifi	ca	tion:
-	\mathbf{Y}_1	:	Farmer rationality
β_1 β_2 · Coefficient of regression	\mathbf{Y}_2	:	Income
p_1, p_2 . Coefficient of regression	β_1, β_2	:	Coefficient of regression
X ₁ : Farmer characteristic	\mathbf{X}_1	:	Farmer characteristic
X ₂ : Farmer motivation	X_2	:	Farmer motivation
e : Error	e	:	Error

The analysis tool used SEM (Structural Equation Model) with the AMOS program version 18.0. SEM is a multivariate statistical technique combining factor analysis and regression (correlation) analysis, which aims to examine the relationship between variables in a model, both indicators and constructs, or relationships between constructs. The structural equation model would produce indicators that support the proposed model. Hair et al. (2010) write that there are 7 (seven) stages of structural equation model and analysis: (1) theoretical model development; (2) compiling a path diagram; (3) converting the path diagram into a structural equation; (4) selecting an input matrix for data analysis; (5) assess model identification; (6) evaluate the model estimation, and; (7) interpretation of the model as can be seen in Figure 1.

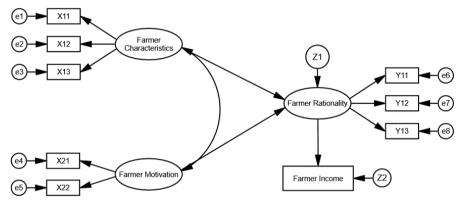


Figure 1. Research method design

Source: AMOS output.

Figure 1 showed that rationality (Y_1) as an endogenous latent variable as measured by indicators social rationality (Y_{11}) , economic rationality (Y_{12}) , and technological rationality (Y_{13}) meanwhile income (Y_2) as manifest variable. This endogenous latent variable is influenced by exogenous latent variables. The exogenous latent variables included the characteristics of farmers (X_1) as measured by indicators age (X_{11}) , education (X_{12}) , and family depends (X_{13}) . The exogenous latent variables of motivation (X_2) were measured by the indicators intrinsic motivation (X_{21}) and extrinsic motivation (X_{22}) . Both of variable endogenous and exogenous involved in latent variable have correlated each other, therefore the proper analysis tool is SEM. SEM is a multivariate statistical technique that combines factor analysis and regression

6

Vol. , No. , 202_

(correlation) analysis, which aims to examine the relationship between variables in a model, both indicators and constructs, or relationships between constructs. This study proposed four hypotheses:

- H1: Farmer characteristics have a positive correlation and significance on farmer motivation.
- H2: Farmer characteristics have a positive effect and significance on farmer rationality.
- H3: Farmer motivation have a positive effect and significance on farmer rationality.
- H4: Farmer rationality have a positive effect and significance on farmer income.

The test type is two tailed: positive and negative area of hypothesis. In more detail, the latent variables and indicators can be seen in Table 1.

The variables and indicators in model

Table 1.

Commented [U13]: Fix the writing in English:

"H1 : Farmer characteristics have a positive correlation and significance on farmer motivation" Etc

Commented [MY14R13]: It has been repaired according to suggestions

Commented [MY20R19]: It has been repaired according to

suggestions

Latent and Manifest Variable	Indicators	Scale	-		
		1. Low	_		
	Age	2. Medium			
-	-	3. High			
		1. Low			
Farmer characteristics (X ₁)	Education	2. Medium			
		3. High	_		
		1. Low			
	Family dependents	2. Medium			
		3. High	_		
		1. Low			
	Intrinsic motivation	2. Medium			Commented [U15]: Commonly used terms: motivation arises
Farmer motivation (X ₂)		3. High		$\sim >$	rom inside (intrinsic motivation)
Farmer mouvation (X_2)	Extrinsic motivation	1. Low			Commented [MY16R15]: It has been repaired according to suggestions
		2. Medium		\succ	
		3. High	_		Commented [U17]: Commonly used terms: motivation arises rom outside (extrinsic motivation)
		1. Low			Commented [MY18R17]: It has been repaired according to
	Social rationality	2. Medium			suggestions
		3. High	_		
		1. Low			
Farmer rationality (Y_1)	Economic rationality	2. Medium			
		3. High	_		
		1. Low			
	Technological rationality	2. Medium			
		3. High	_		
		1. Low		_	
Farmer Income (Y ₂)	Income obtained from soybean farming	2. Medium			Commented [U19]: "farm income" or "farm revenue"? Terms
·		3. High			hould be precise and completed.

Source: authors' development.

The variables studied in this study were farmer characteristics, farmer motivation, farmer rationality, and income, measured through question items with a 5-point Likert Scale. The method of data analysis used in this study uses descriptive analysis.

Vol. , No. , 202_

ISSN 2414-584X

4. RESULTS. Farmers' characteristics. The farmers' characteristics which are the leading research in this present study, have consisted of age, education level, experience, and family dependent.

Description	Amount (person)	Percentage (%)
1 Age (year)		
a. 15 - 64	227	96
b. ≥ 65	36	4
Total	263	100
2 Education level		
a. Elementary	215	82
b. Junior	46	17
c. Senior	2	1
Total	263	100
3 Experience (year)		
a. 5 - 20	143	54
b. 21 - 35	112	43
c. 36 - 50	8	3
	263	100
4 Family dependents (person)		
a. 1 - 3	221	84
b. 4 - 6	42	16
Total	263	100

Source: results of primary data processing (2023).

Table 2 shows that farmers' ages range, from 23 to 71 years old, with an average age of 49 years old, so they are in the span of a productive period. Age is one of the factors related to work ability in carrying out farming activities (BPS, 2021; Yusuf & Yulianeu, 2023). The number of samples dominated farmers with low formal education. This is in line with the opinion of (Yusuf et al., 2021), that education is one of the facilitating factors for farming activities, meaning that the higher the education a farmer has, the more knowledge and insight the farmer will have. This problem caused the ability to manage lowland paddy farming to be optimal productivity. Education is related their access to food because with higher education, the opportunities to get better jobs are getting bigger to generate more significant income (Ekunyi et al., 2019). The land area of farmers ranges from 0.02-0.98 hectares with an average of 0.15 hectares which is in the narrow category with the most dominating amount, whereas Danso et al. (2020); Davis et al. (2017), stated that the land is an asset for farmers in running their or her business which will determine the level of income, the standard of living and welfare. The most dominating are farmers who cultivate soybeans with a relatively narrow land area, and most of them are rainfed lowland paddy fields and even then they are not all soybean planted. Meanwhile, land belonging to a large soybean group is owned by a farmer group which is managed by a group member.

This condition indicates that the structural weakness of small farmers in rural

8

ISSN 2414-584X

Table 2.

Commented [U21]: Maximum 50 years experience See below!
Commented [MY22R21]: It has been adjusted according to the explanation
Commented [U23]: Minimum family members is 1 person See below!
Commented [MY24R23]: It has been adjusted according to the explanation
Commented [U25]: Maximum 5 See below!
Commented [MY26R25]: It has been adjusted according to the

Commented [MY26R25]: It has been adjusted according to the explanation

areas, which in general is narrow land tenure, is still very much attached to the study area. This causes unequal income earned and the production produced by farmers. Farmers with narrow land causes the income they earn is also small. According to Yusuf et al. (2021), the narrow tenure of land owned by farmers causes them to be trapped in the bare for survival, meaning that the farming business that is carried out is only enough to survive.

The experience of farmers in soybean farming also varies. Range from 5-50 years with an average of 27 years. Experience is the knowledge that humans collect through their minds and then arrange into a patterned form. A person's experience in farming affected the response to accepting new technologies and innovations (Ntshangase et al., 2018). Likewise with farmers, the experience of trying to cultivate soybeans that they have is very helpful in running their farming to make a profit. Experience is knowledge that humans collect through the use of their minds and then arrange them into patterned forms. A person's experience in farming influences the response in accepting new technology and innovation (Shea et al., 2020; Xiaoming & Qiong, 2018).

This condition shows that the structural weakness of small farmers in rural areas, namely narrow land tenure is still very inherent and causes unequal distribution of income and production. According to Firdaus et al. (2020); Khanal et al. (2018); Tang (2019); Yusuf et al. (2021), the narrow tenure of land owned can result in farmers being trapped bare for survival.

The family depend ranged from 1-6 people a family with an average of 2 dependents in a family. The small number dependents of farming families illustrated those small families in rural areas as the main view of farmers' family members. Thus, it is also related to the proverb of the agrarian society's Javanese culture, assuming that "many children, many fortunes" is still believed. Even in fact, the more the number of family members, the greater the burden of living that must be borne by farmers. Davis et al. (2017); Ndhleve et al. (2021); Ruhyana et al. (2020); Xiaoming & Qiong (2018), family size will affect the income per capita and household food consumption expenditure.

Formulation model. To determine the indicators used in the model, Confirmatory Factor Analysis (CFA) was used. From the CFA test, the expected loading factor of each indicator was > 0.5; however, the results showed that there was no indicator that the value of loading factor was less than 0.5. Therefore, all indicators in the model could be used to predict the variable (Table 3).

T	-1-1-	2
1	able	э.

Convergen validity						
	Factor Loading	Р	Note			
$X_{11} \dots \Rightarrow \text{ Farmer characteristics}$	0.889	***	Significant			
$K_{12} \longrightarrow$ Farmer characteristics	0.898	***	Significant			
$X_{13} \longrightarrow$ Farmer characteristics	0.953	***	Significant			
$X_{21} \longrightarrow$ Farmer motivation	0.975	***	Significant			

Vol. , No. , 202_

9

ISSN 2414-584X

Commented [U27]: Why is not experience in soybean farming? Commented [MY28R27]: It has been repaired according to suggestions Commented [U29]: Check again in Table 2, maxximum

experience is 50 years

Commented [MY30R29]: It has been corrected and adjusted to Table 2

Commented [U31]: Check again in Table 2, minimum family members is 1

Commented [MY32R31]: It has been corrected and adjusted to Table 2

Commented [U33]: The number of family dependents ranged from 1-5 people, with an average of 2 people in a family.

Commented [MY34R33]: Farmer family dependents range from 1-6 people with an average family dependent of 2 people. This is more due to the predominance of farmers having family dependents < 2 people so that if taken the average is 2 people.

Agricultural and Resource Economics: International Scientific E-Journal http://are-journal.com

		Factor Loading	Р	Note
$X_{22} \longrightarrow$	Farmer motivation	0.803	***	Significant
$Y_{11} \cdots \!$	Farmer rationality	0.845	***	Significant
$Y_{12} { \cdots } >$	Farmer rationality	0.890	***	Significant
$Y_{13} \longrightarrow$	Farmer rationality	0.797	***	Significant
•	(00000) 0.C0 www	(0.001)		

Source: authors' computation (2023), n = 263, *** (0.001).

Tabel 3 shows that all the indicators used are valid in terms of the loading factor value > 0.5. To test the validity and reliability of exogenous and endogenous latent constructs, CR and AVE were used (Table 4). According to Hair et al. (2010), the construct has good reliability if the value of CR ≥ 0.70 and AVE ≥ 0.50 .

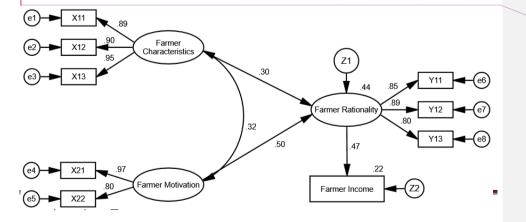
Table 4.

Validity and reliability construct					
Variables.	Reliability Construct	Variance Extracted			
variables.	CR > 70%	AVE > 50%			
Farmer characteristics	72.28%	84.70%			
Farmer motivation	72.60%	81.46%			
Farmer rationality	73.61%	74.68%			

Source: authors' computation (2023).

Table 4 shows good construct validity and reliability for the sample measurement model. The value of convergent validity is greater than 0.5, while the construct reliability value ranges from 0.72 to 0.84, while the value of the validity extracted was more significant than 0.5. The results proved the convergent validity by examining the significance of the loadings factor and the shared variance. The variance captured by the construct should be greater than the measurement error (0.5). The structural equation that was formed explained the causal relationship between changes in income there was a change in farmer characteristics, farmers motivation, and rationality.

The results of SEM assumptions and data processing to test the hypothesis consisting of a multivariate outlier test, multivariate normality test, and multicollinearity test all meet the required assumptions. After it fulfilling all the testing assumptions, it can be concluded that the output of the AMOS model, SEM model, and farmer rationality in Tasikmalaya, Indonesia is obtained, as seen in Figure 2.



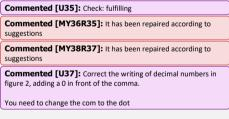


Figure 2. Results of SEM model analysis of farmer rationality in rainfed field agroecosystems

Source: AMOS output.

Please add 0 (a zero) before the dot in all numbers in Figure 2

This condition was reasonable considering that the average age of farmers is in the productive age range. It could work more optimally because it would be supported by adequate physical strength. Therefore, they could access other sources of income outside of soybean farming. After it fulfilling all the testing assumptions, it could be concluded that the output of the AMOS model, SEM model, and farmer rationality in Tasikmalaya, Indonesia is obtained, as seen in Figure 2.

To test the accuracy of the model, model fit index was used and the results is presented in Table 5.

Table 5.

Feasibility test results of full model SEM						
Cut-off Value	Result	Conclusion				
Expected small	61.461	Fit				
≥ 0.05	0.068	Fit				
≤ 0.08	0.077	Fit				
≥ 0.90	0.952	Fit				
≥ 0.90	0.909	Fit				
≤ 2.00	1.803	Fit				
≥ 0.90	0.978	Fit				
≥ 0.5	0.984	Fit				
≥ 0.90	0.962	Fit				
	Cut-off ValueExpected small ≥ 0.05 ≤ 0.08 ≥ 0.90 ≥ 2.00 ≥ 0.90 ≥ 0.90 ≥ 0.5	Cut-off Value Result Expected small 61.461 ≥ 0.05 0.068 ≤ 0.08 0.077 ≥ 0.90 0.952 ≥ 0.90 0.909 ≤ 2.00 1.803 ≥ 0.90 0.978 ≥ 0.5 0.984				

Commented [U40]: Feasibility test result of full model SEM

Commented [MY39]: The Amos program cannot display the

number 0 before the dot

Commented [MY41R40]: It has been repaired according to suggestions

Source: authors' computation (2023), n = 263.

Table 5 showed a good model fit index, GFI, AGFI, TLI, NFI > 0.90, CFI > 0.95, CMIN/DF < 2, RMSEA < 0.08, significance probability > 0.05, and chi-square small, meaning that the model fits the data. Regression estimation for SEM shows that all variables are significant (Table 6), so all hypotheses are accepted.

6			1			Table 6.
Regression estimate						
Variat	les	b	SE	CR	Р	Note
Farmer characteristics <	> Farmer motivation	0.319	0.058	3.413	***	Significant
Farmer characteristics	> Farmer rationality	0.305	0.060	5.209	***	Significant
Farmer motivation	> Farmer rationality	0.501	0.081	7.928	***	Significant
Farmer rationality	> Income	0.470	0.079	7.679	***	Significant
<i>Source:</i> authors' computation (2023), n = 263, *** (0.001).						
Therefore, based on Table 4 could be formed the structural equation of the						
exogenous latent variable to the endogenous latent variable is as follows:						
$Y_1 = 0.305 X_1 + 0.501 X_2 + e$						
$Y_2 = 0.470 Y_1 + e$						
Notification:						
Vol. , No. , 202_	11				ISSI	√2414-584X

Commented [U42]: Check again how to write the equation of SEM analysis results

Commented [MY43R42]: SEM is a structural equation model which is a development of regression and path analysis. Because this study uses two structural equation models, in this case, "e" is another factor that is not included in the model.

Agricultural and Resource Economics: International Scientific E-Journal					
http://are-journal.com					

Y ₁	:	Farmers' rationality
\mathbf{Y}_2	:	Farmers' income
β_1, β_2	:	Coefficient of regression
X_1	:	Farmers' characteristic
X_2	:	Farmers' motivation
e	:	Error

Table 7.

Square multiple correlation

	Estimate
Farmers' rationality	0.442
Farmers' Income	0.221

Source: authors' computation (2023).

Perhaps this table would be better presented in the form of a two-bar graph? Table 7 showed that simultaneous influence farmer rationality was explained by farmer characteristics and farmers motivation of 44.2%. The remaining 55.8% is explained by other factors not included in the structural equation model. The factor that has the strongest influence on farmer rationality is reflected by social rationality ($\lambda = 0.85$), economic rationality ($\lambda = 0.89$), and technological rationality ($\lambda = 0.80$) is farmer motivation which is reflected by intrinsic motivation ($\lambda = 0.97$) and extrinsic motivation ($\lambda = 0.80$). Meanwhile income of farmers was explained by farmer rationality 22.1% and the remaining 87.9% is explained by other factors not include in the structural equation model. The factor that has the strongest influence on farmer rationality which reflected by is reflected by economic rationality ($\lambda = 0.89$), social rationality ($\lambda = 0.85$), and technological rationality ($\lambda = 0.80$) is a strong shaper the latent variable of farmer motivation. Thus, intrinsic motivation and extrinsic motivation have the greatest potential contribute to farmer motivation.

Please add more results of your own research. It is desirable that the volume of results should be at least 7 pages.

Small farmers are generally interested in cultivating soybeans because they hope to gain greater profits compared to the paddy farming they usually do because the soybeans they plant are intercrops when the paddy fields are not planted with paddy in the dry season due to the lack of water. Murithi et al. (2016); Sinclair et al. (2014); Yusuf et al. (2021), one of the efforts made by small farmers to minimize risk is to plant crops that have economic value but are resistant to water shortages in addition to having a dual function to fertilize the soil. For them, planting soybeans can replace lost income from paddy farming during the dry season.

The rational response of farmers in soybean farming activities can be seen in their actions in various resource decisions and activities in the production process Cordaro & Desdoigts (2021); Hu et al. (2019), this is based on traditional actions, namely actions based on habits that are carried out when choices are determined by familiarity that has been rooted from generation to generation by farmers. Socially, farmers can still interact with other farmers during the harvest which generally involves many people whose results are then given according to what they get.

Vol. , No. , 202_

ISSN 2414-584X

Commented [U44]: Farm income (?)	
Commented [MY45R44]: It has been repaired according to suggestions	
Commented [MY46]: This table is not for viewing comparisons square multiple correlation	

Commented [MY47]: Has been added as per suggestion, a more complete explanation is in the discussion.

The decisions making by farmers are inseparable from the motivation of the farmers themselves, but of course all are based on the rational actions of farmers. Guss & Robinson (2014); Yusuf & Yulianeu (2023), call it intrinsic motivation and extrinsic motivation. Soybean farming carried out by farmers in rainfed paddy fields is an alternative so that they can still earn income when their land is not planted with paddy. This is in line with Domeier et al. (2018); Guss et al. (2017), that motivation plays a very important role in problem solving a very complex which can ultimately determine a decision. Thus, the decision of farmers in cultivating soybeans in rainfed paddy fields is more due to the motivation to earn income so that economic rationality is more dominant than social rationality and technological rationality.

5. DISCUSSION.

The results of the SEM analysis show that the coefficient value of the influence of farmer motivation is positive, meaning that the higher the farmer's motivation, which is reflected by the higher the intrinsic motivation and extrinsic motivation, the higher the farmer's rationality. Intrinsic motivation is motivation that comes from within oneself. which usually arises without any external influence. Usualy people who are intrinsically motivated are more easily motivated to take action even though they can motivate themselves without needing to be motivated by others (Burns, 2021; Demartini et al., 2017).

The availability of land makes farmers motivated from within themselves to plant soybeans, by planting soybeans farmers experience enormous benefits by planting soybeans, both economic and social benefits from soybean farming activities. However, income from soybean farming cannot be used as the main source of income to meet the needs of farmer households

Extrinsic motivation is motivation or encouragement that arises from the outside or other people. Demartini et al. (2017); Maican et al. (2021); Ozdemir et al. (2021), stated that those who motivate or motivate extrinsic motivation are people who can encourage, attract, involve or stimulate others to take action. Extrinsic motivation has the power to change a person's will. Someone can change their mind from not wanting to be willing to do something because of this motivation (Burns, 2021; Widhiningsih, 2020; Yusuf & Yulianeu, 2023). The existence of government soybean assistance or programs has made farmers in Tasikmalaya Regency more motivated to plant soybeans, farmers feel helped in terms of providing inputs provided by the government to support soybean farming activities. Besides that, with the support of agricultural instructor through counseling and soybean farmers fields school helps farmers to apply technology as recommended. However, soybean farmers have hopes for this government assistance to be sustainable, both in terms of meeting the farmers' needs and the timely delivery of assistance.

Relationship between farmers' characteristics and farmers' motivation. Farmers' characteristics are positively related to farmers' motivation, this means that the higher of farmer's characteristics, which are reflected in the more productive the farmers' age, the higher of farmers' education, and the greater number of family

Vol. , No. , 202_

ISSN 2414-584X

dependents, the higher the farmer's motivation in soybean farming. Motivation is an impulse that arises both from within and from outside the individual, which is called intrinsic motivation and extrinsic motivation to carry out a certain activity (Yusuf & Yulianeu, 2023). The motivation of farmers in soybean farming is to make a profit when they do not plant the main crop commodity, namely paddy, due to lack of water in the dry season. Soybean farming is an activity that has been carried out for generations with a relatively easy planting process with a low risk of failure and does not require too much water.

The research results reveal that farmers who have more family responsibilities and are older tend to be more motivated to cultivate soybeans when there is a water shortage. Farmers argue that according to their experience, soybeans are very suitable for planting when not planting paddy during the dry season because this plant does not require a lot of water. This is in line with Murithi et al. (2016); Shea et al. (2020); Sinclair et al. (2014); Wijanarko & Taufiq (2016), Soybeans can still grow well in conditions of lack of water so they can be used as intercrops if the main crop which requires a lot of water is not planted by farmers. In this way, farmers will still earn income even though their main source of income, namely paddy farming, is not planted because they get other sources from soybean farming.

It cannot be denied that farmers' goal in farming is to make a profit. Farmers will be more motivated to plant a commodity if the commodity is profitable for them. Soybean farming carried out by farmers in the research area is one strategy to obtain income when their main farming business, namely paddy, is not planted as a result of a lack of water supply. Based on the results of interviews with farmers, it was revealed that this is one of the crop rotations. According to Waha et al. (2018, 2020); Wu et al. (2018), they realize that if their land is continuously planted with one commodity, it can result in low productivity as well as an uninterrupted pest cycle.

Research result Balogh et al. (2020), shows that farmers in Hungary who are more productive and have higher education tend to be more motivated to carry out precision agriculture in the hope of obtaining higher production. Likewise with the research results Bedi et al. (2020) in Northern Ghana, farmers who have many family responsibilities are more motivated to run better farming businesses due to a stronger economic incentive to be able to earn income in an effort to provide for their families.

The influence of farmers' characteristics on farmers' rationality. The influence of farmer characteristics on farmer rationality is reflected by age, education and family responsibilities. The number of family dependents is the indicator that most strongly reflects farmer characteristics ($\lambda = 0.95$), education ($\lambda = 0.90$), and age ($\lambda = 0.89$) so that the influence of the number of family dependents, education and age has the greatest potential for improving farmer characteristics.

If we look at the directional coefficient which has a positive sign, this means that the higher the characteristics of the farmer, which is reflected by the greater number of family responsibilities, the higher the education, and the more productive the age, causes the farmer to be more rational in thinking. This condition is something that is normal considering that facts on the ground show that the average farmer is the

14

Vol. , No. , 202_

ISSN 2414-584X

Commented [U48]: add an explanation of the intrinsic and extrinsic motivation levels of soybean farmers in Tasikmalaya, so that the discussion not only explains that farmer characteristics are positively related to motivation but can explain what farmer characteristics are related to motivation in terms of motivation?

Commented [MY49R48]: It has been corrected and added as suggested

Commented [U50]: add an explanation of the rationality levels of soybean farmers in Tasikmalaya, so that the discussion not only explains that farmer characteristics are positively related to rationality but can explain what farmer characteristics are related to rationality in terms of economic rationality, social rationality, or technology rationality?

Commented [MY51R50]: It has been corrected and added as suggested

productive age range which allows him to think more rationally in running a soybean farming. The more productive age of farmers causes their mindset to be more open so that it is not too difficult to be able to accept new ideas and technology in an effort to achieve success in their farming, as well as the increasing quality of farming families causes the burden of life on farmers to decrease (Bahta et al., 2017; Zeweld et al., 2017). Family dependents reflect the large number of needs, both food and non-food, that must be provided by farmers, so that the greater the number of family dependents, the more rational farmers will be in soybean farming in the hope that the income they earn will be greater, which will ultimately be able to meet their family's needs. Liu & Wu (2015); Thomas et al. (2019), income is an estimator for household purchasing power.

Another farmer characteristic that reflects farmer rationality is education and age. The research results show that highly educated farmers think more rationally in cultivating soybeans because education is related to the knowledge they have. Even though the formal education received by farmers is dominated by basic education, in reality they attend non-formal education such as agricultural extension and field schools which are routinely held. Boza et al. (2021); Seok et al. (2018); Wulandari (2015), continuous non-formal education for farmers can increase farmers' knowledge and insight, which ultimately makes farmers think more rationally about how to use technology, which can ultimately increase their income.

The research results show that soybean farmers in the research area have acted rationally in running soybean farming, one of which can be seen from the varieties planted which are local varieties that are adaptive to local agroecosystem conditions. Using local varieties is one of the efforts made by farmers to minimize risks (Cordaro & Desdoigts, 2021; Domeier et al., 2018; Hu et al., 2019; Mutea et al., 2019; Switek & Sawinska, 2017). This is in line with Nephawe et al. (2021), that high rainfall and pest and disease attacks can reduce agricultural production.

The influence of motivation on farmers' rationality. Intrinsic motivation is the indicator that most strongly reflects farmer motivation ($\lambda = 0.97$), intrinsic motivation ($\lambda = 0.80$) so that the influence of intrinsic motivation and extrinsic motivation has the greatest potential to increase farmer motivation. Intrinsic motivation is an impulse that comes from a farmer. Decision making does not occur in a vacuum, meaning that needs are influenced by certain characteristics and situations (Domeier et al., 2018; Yusuf & Yulianeu, 2023). Farmers also look for other options until their needs are met so that the available options are not only assessed based on the potential to achieve goals, but also based on the potential to meet their needs.

The research results show that the motivation of farmers to run soybean farming is a choice to utilize land when they cannot grow other commodities. Farmers' understanding regarding soybean plants is that this plant does not require too much water but is adaptive to agroecosystem conditions in dry land. This is a rational choice for farmers considering the condition of the agroecosystem which is dominated by dry land. Research result Boyabatli et al. (2019); Zhang et al. (2020) in Africa and China

Vol. , No. , 202_

ISSN 2414-584X

shows that soybeans can achieve high productivity even though water availability is insufficient.

Another motivation for running a soybean farming business is efforts to implement government programs. The government provides seed and fertilizer assistance to farmers who want to run soybean farming. The program being implemented is an effort to reduce the government's dependence on soybean imports because in Indonesia soybeans are one of the important foods which are usually processed into other foods, for example tofu which is widely consumed by the public.

The effect of farmers' rationality on income. Economic rationality is the indicator that most strongly reflects farmers' rationality, namely economic rationality $(\lambda = 0,89)$, social rationality $(\lambda = 0,85)$, dan technological rationality $(\lambda = 0,80)$ so that the influence of economic rationality, social rationality and technological rationality has the greatest potential to increase farmers' rationality. The results of the analysis show that the directional coefficient has a positive sign, meaning that the more rational farmers are in cultivating soybeans, which is reflected by the higher economic rationality, social rationality, social rationality, the higher the farmer's income.

Every farmer will of course always consider the pros and cons of the farming activities he carries out. Farmers will cultivate commodities that are profitable and obtain adequate income from their farming. The results of interviews with farmers revealed that the soybean business they run is not a main farming business so it is not the main source of income. This is what causes production to not be optimal as a result of farmers' not yet optimal mitigation efforts to avoid the risk of failure in soybean farming. Efforts to minimize the risk of loss are made by some farmers by harvesting soybeans when they are still young. De Silva & Kawasaki (2018); Gravitiani et al. (2020); Junaidi et al. (2022); Shen & Odening (2013); Yusuf et al. (2021), This is a form of adaptation carried out by farmers to minimize the risk of loss or crop failure, which is a form of economic rationality.

Soybean planting in rain-fed lowland paddy fields is usually carried out on land owned by themselves or controlled by farmer groups, and some are planted on Perhutani land and land owned by plantation companies, which are handed over to the community to plant and use, with an agreement not to plant perennial crops and cassava. The company does not demand any fees or rent from the farmers managing the land, but only entrusts the land to be looked after and maintained.

One form of social rationality carried out by soybean farmers at the research location is related to land conditions, agroecosystems that are suitable for developing soybeans, namely rainfed paddy fields, dry land (fields, mixed plantations, and plantations), and abandoned dry land (shrub forests, bushes, and reed/grass fields). Farmers usually use the Grobogan and Anjasmoro varieties which are adaptive to the conditions of their agroecosystem. Didorenko et al. (2021); Harsono et al. (2022); Park et al. (2023); Sayaka et al. (2021); Shea et al. (2020); Xiaoming & Qiong (2018); Zhang et al. (2020), adding that the existential condition of humanity is currently becoming more complex, when the temporality of life faces ecological erosion and

16

Vol. , No. , 202_

ISSN 2414-584X

Commented [U52]: add an explanation of the income levels of soybean farming in Tasikmalaya, so that the discussion not only explains that farmer rationality are positively related to income but can explain what kind of rationality are related to farming income?

Commented [MY53R52]: It has been corrected and added as suggested

thermodynamic conditions of sustainability so that the function of environmental rationality becomes something important.

Farmers sell most of their soybean production to farmer groups who then resell it to agents who also act as wholesalers. Good quality soybeans will be used for seeds, while medium and low-quality soybeans will be sold to tofu and tempeh producers. Based on this, the income received by soybean farmers ranges from IDR 9,850,000 to IDR 10,478,000 per hectare.

6. CONCLUSIONS.

Please write this section better; add a few sentences at the beginning about the main result (taking into account the purpose of the study) and its contribution to the current state of knowledge in the relevant field.

Based on the research results that has been done, it can be concluded as follows:

1. Farmer characteristics as reflected by age, education level and family dependents are positive and significant related to farmer motivation as reflected by intrinsic motivation and extrinsic motivation. This shows that the characteristics of farmers are a strong driving force to increase their motivation in soybean farming to be even better in an effort to increase their income.

2. Farmer characteristics as reflected by age, education level and family dependents have a positive and significant effect on farmer rationality as reflected by social rationality, economic rationality, and technological rationality. The older of age, the higher of education, and the greater burden responsibility family depend of farmer's, the more rational they think a soybean farming, meaning they will be more careful in cultivating soybeans to minimize the risk of losses that they might receive.

3. Farmer motivation as reflected by intrinsic motivation and extrinsic motivation has a positive and significant effect on farmer rationality as reflected by social rationality, economic rationality, and technological rationality. This shows that the stronger farmer's motivation in soybeans farming, the more rational it makes them in thinking about farming as well as possible.

4. Farmers' rationality as reflected by social rationality, economic rationality, and technological rationality has a positive and significant effect on farmer income. This shows that more rational the farmers' thinking in soybean farming, in the sense that they can make good use of social networks, soybean farming efficiently, and adopt technology, they can increase production which ultimately increases income.

Please add about the scientific novelty and practical value of your results. Please include specific practical and/or policy recommendations arising from your research.

Based on this, non-formal education of farmers through extension must be carried out more intensively to encourage the motivation of small farmers in soybean farming more efficiently so that they can think more rationally which can ultimately increase their income.

7. LIMITATIONS AND FUTURE RESEARCH.

There are several things that are limitations in this research which in the future

Vol. , No. , 202_

17

ISSN 2414-584X

Commented [MY54]: It has been repaired according to suggestions

Commented [U55]: Farm income (??)
Commented [MY56R55]: It has been repaired according to
suggestions

Commented [MY57]: Added as per suggestion

should be improved by future researchers. The limitations of this research are: 1) Only two areas were used as research objects, namely Jatiwaras and Pancatengah subdistricts, so they do not describe the actual situation; 2) The object of research is only focused on farmers who plant soybeans on small amounts of land, even though most farmers plant soybeans in paddy fields during the dry season as an effort to utilize land when water availability is very low; 3) This research does not discuss local wisdom, so further research should be able to reveal cultural factors and local wisdom that are not revealed in this research which may influence the rational thinking of small farmers in rural areas.

Please write this section better; add more limitations and more future research directions

Commented [MY58]: Added as per suggestion

Funding: This research was funded by Siliwangi University's internal research budget.

Acknowledgments: Thank you to the Rector of Siliwangi University who has fully funded this research. Hopefully this research will provide many benefits to all parties.

Conflict of interest: This article, in whole or in part, has never been published in any journal.

REFERENCES

1. Ali, M. S. S., Bakri, R., Rukmana, D., Demmallino, E. B., Salman, D., & Marsuka. (2020). Farmers rasionality in doing land conversion. *IOP Conference Series: Earth and Environmental Science*, 486(1), 1–7. https://doi.org/10.1088/1755-1315/486/1/012017.

2. Bahta, S., Wanyoike, F., Katjiuongua, H., & Marumo, D. (2017). Characterisation of food security and consumption patterns among smallholder livestock farmers in Botswana. *Agriculture and Food Security*, *6*(1). https://doi.org/10.1186/s40066-017-0145-1.

3. Balogh, P., Bujdos, A., Czibere, I., Fodor, L., Gabnai, Z., Kovach, I., Nagy, J., & Bai, A. (2020). Main motivational factors of farmers adopting precision farming in Hungary. *Agronomy*, *10*(4), 2–19. https://doi.org/10.3390/AGRONOMY10040610.

4. Bedi, S. M., Descheemaeker, K., Kotu, B. H., Frimpong, S., & Groot, J. C. J. (2020). Motivational factors influencing farming practices in northern Ghana. *NJAS* - *Wageningen Journal of Life Sciences*, 92(100326), 1–13. https://doi.org/10.1016/j.njas.2020.100326.

5. Boyabatli, O., Nasiry, J., & Zhou, Y. H. (2019). Crop planning in sustainable agriculture: Dynamic farmland allocation in the presence of crop rotation benefits. *Management Science*, 65(5), 2060–2076. https://doi.org/10.1287/mnsc.2018.3044.

6. Boza, S., Espinoza, M., Pertuzé, R., Mora, M., & Orellana, K. (2021). Description and assessment of a collaborative agricultural extension program adopted under the triple helix model of innovation. *International Journal of Agriculture and Natural Resources*, 48(3), 248–258. https://doi.org/10.7764/ijanr.v48i3.2315.

Vol. , No. , 202_

7. BPS. (2019). *Statistik Pertanian Indonesia* (A. A. Susanti & B. Waryanto, Eds.). Pusat Data dan Sistem Informasi Pertanian Kementerian Pertanian Republik Indonesia.

8. BPS. (2020). Statistik Indonesia. Badan Pusat Statistik.

9. BPS. (2021). Indikator Kesejahteraan Rakyat. www.freepik.com/BPS.

10. Bros, C., Desdoigts, A., & Kouadio, H. (2019). Land tenure insecurity as an investment incentive: The case of migrant cocoa farmers and settlers in Ivory Coast. *Journal of African Economies*, 28(2), 147–175. https://doi.org/10.1093/jae/ejy019.

11. Burns, E. A. (2021). Regenerative Agriculture farmer motivation, environment and climate improvement. *Policy Quarterly*, *17*(3), 54–60.

12. Burns, T., & Roszkowska, E. (2016). Rational choice theory: Toward a psychological, social, and material contextualization of human choice behavior. *Theoretical Economics Letters*, 06(02), 195–207. https://doi.org/10.4236/tel.2016.62022.

13. Cordaro, F., & Desdoigts, A. (2021). Bounded rationality, social capital and technology adoption in family farming: Evidence from Cocoa-tree crops in Ivory Coast. *Sustainability* (*Switzerland*), *13*(7483), 1–20. https://doi.org/10.3390/su13137483.

14. Danso, A. G., Dagunga, G., & Ehiakpor, D. S. (2020). Rural non-farm income diversification: Implications on smallholder farmers' welfare and agricultural technology adoption in Ghana. *Heliyon*, *6*(11). https://doi.org/10.1016/j.heliyon.2020.e05393.

15. Davis, B., Di Giuseppe, S., & Zezza, A. (2017). Are African households (not) leaving agriculture? Patterns of households' income sources in rural Sub-Saharan Africa. *Food Policy*, 67, 153–174. https://doi.org/10.1016/j.foodpol.2016.09.018.

16. De Silva, M. M. G. T., & Kawasaki, A. (2018). Socioeconomic vulnerability to disaster risk: A case study of flood and drought impact in a rural Sri Lankan community. *Ecological Economics*, *152*, 131–140. https://doi.org/10.1016/j.ecolecon.2018.05.010.

17. Demartini, E., Gaviglio, A., & Pirani, A. (2017). Farmers' motivation and perceived effects of participating in short food supply chains: Evidence from a North Italian survey. *Agricultural Economics (Czech Republic)*, 63(5), 204–216. https://doi.org/10.17221/323/2015-AGRICECON.

18. Didorenko, S. V., Abugaliyeva, A. I., Yerzhebayeva, R. S., Plotnikov, V. G., & Ageyenko, A. V. (2021). Monitoring quality and yield capacity of soybean varieties during the creation of various ecotypes in Kazakhstan. *Agrivita*, 43(3), 558–568. https://doi.org/10.17503/agrivita.v43i3.2799.

19. Domeier, M., Sachse, P., & Schäfer, B. (2018). Motivational reasons for biased decisions: The sunk-cost effect's instrumental rationality. *Frontiers in Psychology*, 9, 1–11. https://doi.org/10.3389/fpsyg.2018.00815.

20. Ekunyi, N. O., Uguru, S. N., Victor, A. E., & Ogonna, C. I. (2019). Farm and non-farm income diversification activities among rural household in Southeast, Nigeria. *Journal of Agricultural Extension*, 23(2), 113–121.

Vol. , No. , 202_	19	ISSN 2414-584X
V00., JV0., 202_	1)	10001 2414-004/1

https://doi.org/10.11226/v23i2.

21. Firdaus, R. B. R., Leong Tan, M., Rahmat, S. R., & Senevi Gunaratne, M. (2020). Paddy, rice and food security in Malaysia: A review of climate change impacts. *Cogent Social Sciences*, *6*(1), 1–17. https://doi.org/10.1080/23311886.2020.1818373.

22. Gravitiani, E., Daerobi, A., & Susilowati, F. (2020). Crop insurance as farmers adaptation for climate change risk on agriculture in Surakarta residency-Indonesia. *Int. J. Trade and Global Markets*, *13*(2), 251–266.

23. Guss, C. D., Burger, M. L., & Dorner, D. (2017). The role of motivation in complex problem solving. *Frontiers in Psychology*, 8(851), 1–5. https://doi.org/10.3389/fpsyg.2017.00851.

24. Guss, C. D., & Robinson, B. (2014). Predicted causality in decision making: The role of culture. *Frontiers in Psychology*, 5(479), 1–5. https://doi.org/10.3389/fpsyg.2014.00479.

25. Hair, J. F. J., Black, W. C., Babin, B. J., & Anderson, R. E. (2010). *Multivariate Data Analysis* (7th ed.). Pearson Prentice Hall.

26. Harsono, A., Harnowo, D., Ginting, E., & Adi Anggraeni Elisabeth, D. (2022). Soybean in Indonesia: Current Status, Challenges and Opportunities to Achieve Self-Sufficiency. In *Legumes Research* (Vol. 1). Intech Open. https://doi.org/10.5772/intechopen.101264.

27. Hu, M., Liu, Y., & Wang, W. (2019). Socially beneficial rationality: The value of strategic farmers, social entrepreneurs, and for-profit firms in crop planting decisions. *Management Science*, 65(8), 3654–3672. https://doi.org/10.1287/mnsc.2018.3133.

28. Junaidi, J., Amril, A., & Hernando, R. (2022). Economic coping strategies and food security in poor rural households. *Agricultural and Resource Economics*, 8(1), 30–51. https://doi.org/https://doi.org/10.51599/are.2022.08.01.02.

29. Khanal, U., Wilson, C., Hoang, V. N., & Lee, B. (2018). Farmers' adaptation to climate change, its determinants and impacts on rice yield in Nepal. *Ecological Economics*, *144*, 139–147. https://doi.org/10.1016/j.ecolecon.2017.08.006.

30. Le Coent, P., Preget, R., & Thoyer, S. (2018). *Do farmers follow the herd? The influence of social norms in the participation to agri-environmental schemes.* https://halshs.archives-ouvertes.fr/halshs-01936004.

31. Li, B., & Guo, Q. (2017). The integration of economics and psychology and extension of behavioral economics with applications a review of main contributions by 2017 nobel economics laureate. *Foreign Economics & Management*, *39*(11), 138–152.

32. Liu, C., & Wu, Q. (2015). A study farmers' rationality based on maslows hierarchy of needs. *Asian Agriculture Research*, 7(12), 63–65.

33. Maican, S. S., Muntean, A. C., Pastiu, C. A., Stepien, S., Polcyn, J., Dobra, I. B., Darja, M., & Moisa, C. O. (2021). Motivational factors, job satisfaction, and economic performance in romanian small farms. *Sustainability (Switzerland)*, *13*(11). https://doi.org/10.3390/su13115832.

34. Murithi, H. M., Beed, F., Tukamuhabwa, P., Thomma, B. P. H. J., & Joosten, M. H. A. J. (2016). Soybean production in Eastern and Southern Africa and threat of

Vol. , No. , 202_

yield loss due to soybean rust caused by phakopsora pachyrhizi. *Plant Pathology*, 65(2), 176–188. https://doi.org/10.1111/ppa.12457.

35. Mutea, E., Bottazzi, P., Jacobi, J., Kiteme, B., Speranza, C. I., & Rist, S. (2019). Livelihoods and food security among rural households in the North-Western Mount Kenya Region. *Frontiers in Sustainable Food Systems*, *3*, 1–12. https://doi.org/10.3389/fsufs.2019.00098.

36. Ndhleve, S., Dapira, C., Kabiti, H. M., Mpongwana, Z., Cishe, E. N., Nakin, M. D. V., Shisanya, S., & Walker, K. P. (2021). Household food insecurity status and determinants: The case of Botswana and South Africa. *Agraris*, 7(2), 207–224. https://doi.org/10.18196/agraris.v7i2.11451.

37. Nephawe, N., Mwale, M., Zuwarimwe, J., & Tjale, M. M. (2021). The impact of water-related challenges on rural communities food security initiatives. *Agraris*, 7(1), 11–23. https://doi.org/10.18196/agraris.v7i1.9935.

38. Ntshangase, N., Muroyiwa, B., & Sibanda, M. (2018). Farmers' perceptions and factors influencing the adoption of no-till conservation agriculture by small-scale farmers in Zashuke, KwaZulu-Natal Province. *Sustainability*, *10*(2), 555. https://doi.org/10.3390/su10020555.

39. Ozdemir, H. O., Kan, M., Dogan, H. G., & Kan, A. (2021). Intrinsic motivation for creativity of agricultural holdings in Kirşehir Province of Turkey. *Ciencia Rural*, *51*(3), 1–15. https://doi.org/10.1590/0103-8478cr20200112.

40. Park, Y. H., Choi, S. H., Kwon, Y. J., Kwon, S. W., Kang, Y. J., & Jun, T. H. (2023). Detection of soybean insect pest and a forecasting platform using deep learning with unmanned ground vehicles. *Agronomy*, *13*(2), 1–16. https://doi.org/10.3390/agronomy13020477.

41. Ruhyana, N. F., Essa, W. Y., & Mardianis. (2020). Sociodemographic factors affecting household food security in Sumedang Regency West Java Province. *Agraris*, 6(1), 38–51. https://doi.org/10.18196/agr.6189.

42. Sayaka, B., Swastika, D. K. S., & Saputra, Y. H. (2021). Challenges of soybean self-sufficiency policy in Indonesia. *IOP Conference Series: Earth and Environmental Science*, 648(1), 1–9. https://doi.org/10.1088/1755-1315/648/1/012035

43. Seok, J. H., Moon, H., Kim, G. S., & Reed, M. R. (2018). Is aging the important factor for sustainable agricultural development in Korea? Evidence from the relationship between aging and farm technical efficiency. *Sustainability*, *10*(7), 2–15. https://doi.org/10.3390/su10072137.

44. Setiawan, I. (2012). Dinamika Pemberdayaan Petani: Sebuah Refleksi dan Generalisasi Kasus di Jawa Barat. Widya Padjadjaran.

45. Shea, Z., M. Singer, W., & Zhang, B. (2020). Soybean Production, Versatility, and Improvement. In *Legume Crops*. IntechOpen. https://doi.org/10.5772/intechopen.91778.

46. Shen, Z., & Odening, M. (2013). Coping with systemic risk in index-based crop insurance. *Agricultural Economics (United Kingdom)*, 44(1), 1–13. https://doi.org/10.1111/j.1574-0862.2012.00625.x.

47. Sinclair, T. R., Marrou, H., Soltani, A., Vadez, V., & Chandolu, K. C. (2014).

Vol., No., 202_ 21 ISSN 2414-584X

Soybean production potential in Africa. *Global Food Security*, 3(1), 31–40. https://doi.org/10.1016/j.gfs.2013.12.001.

48. Switek, S., & Sawinska, Z. (2017). Farmer rationality and the adoption of greening practices in Poland. *Scientia Agricola*, 74(4), 275–284. https://doi.org/10.1590/1678-992X-2016-0167.

49. Tang, D. K. H. (2019). Climate change and paddy yield in Malaysia: A short communication. *Global Journal of Civil and Environmental Engineering*, *1*, 14–19. www.raftpubs.com.

50. Thiede, B. C., & Gray, C. L. (2017). Heterogeneous climate effects on human migration in Indonesia. *Population and Environment*, *39*(2), 147–172. https://doi.org/10.1007/s11111-016-0265-8.

51. Thogersen, J. (2014). The mediated influences of perceived norms on proenvironmental behavior. *Revue d'Economie Politique*, *124*(2), 179–193. https://doi.org/10.3917/redp.242.0179.

52. Thomas, F., Midler, E., Lefebvre, M., & Engel, S. (2019). Greening the common agricultural policy: a behavioural perspective and lab-in-the-field experiment in Germany. *European Review of Agricultural Economics*, 46(3), 367–392. https://doi.org/10.1093/erae/jbz014.

53. Vortkamp, I., & Hilker, F. M. (2023). Farmers' land-use decision-making: A dynamical modelling approach that integrates qualitative knowledge about social norms into a quantitative model. *People and Nature*, 5(4), 1147–1159. https://doi.org/10.1002/pan3.10480.

54. Waha, K., Dietrich, J. P., Portmann, F. T., Siebert, S., Thornton, P. K., Bondeau, A., & Herrero, M. (2020). Multiple cropping systems of the world and the potential for increasing cropping intensity. *Global Environmental Change*, *64*, 1–13. https://doi.org/10.1016/j.gloenvcha.2020.102131.

55. Waha, K., Van Wijk, M. T., Fritz, S., See, L., Thornton, P. K., Wichern, J., & Herrero, M. (2018). Agricultural diversification as an important strategy for achieving food security in Africa. *Global Change Biology*, *24*(8), 3390–3400. https://doi.org/10.1111/gcb.14158.

56. Wang, B., Zeng, D., & Yang, B. (2021). Decomposing peer effects in proenvironmental behaviour: Evidence from a Chinese nationwide survey. *Journal of Environmental Management*, 295, 1–10. https://doi.org/10.1016/j.jenvman.2021.113100.

57. Wang, H., Qiu, L., Chen, Z., Li, F., Jiang, P., Zhang, A., & Nie, X. (2022). Is rationality or herd more conducive to promoting farmers to protect wetlands? A hybrid interactive simulation. *Habitat International*, *128*. https://doi.org/10.1016/j.habitatint.2022.102647.

58. Widhiningsih, D. F. (2020). Young farmers' motivation and participation in horticultural organic farming in Yogyakarta, Indonesia. *International Journal of Social Ecology and Sustainable Development*, 11(1), 45–58. https://doi.org/10.4018/IJSESD.2020010104.

59. Wijanarko, A., & Taufiq, A. (2016). Effect of lime application on soil

ISSN 2414-584X

properties and soybean yield on tidal land. *Agrivita*, 38(1), 14–23. https://doi.org/10.17503/agrivita.v38i1.683.

60. Wu, W., Yu, Q., You, L., Chen, K., Tang, H., & Liu, J. (2018). Global cropping intensity gaps: Increasing food production without cropland expansion. *Land Use Policy*, *76*, 515–525. https://doi.org/10.1016/j.landusepol.2018.02.032.

61. Wulandari, R. (2015). Information needs and source information of agricultural extension workers in DIY. *Agraris: Journal of Agribusiness and Rural Development Research*, 1(2), 85–87. https://doi.org/10.18196/agr.1212.

62. Xiaoming, Z., & Qiong, L. (2018). A brief introduction of main deseas and insect pests in soybean production in the global top five soybean production countries. *Plant Diseases and Pests*, 9(1), 17–21. https://doi.org/10.19579/j.cnki.plant-d.p.2018.01.004.

63. Yanuarti, R., Aji, J. M. M., & Rondhi, M. (2019). Risk aversion level influence on farmer's decision to participate in crop insurance: A review. In *Agricultural Economics (Czech Republic)* (Vol. 65, Issue 10, pp. 481–489). Czech Academy of Agricultural Sciences. https://doi.org/10.17221/93/2019-AGRICECON.

64. Yusuf, M. N., Isyanto, A. Y., & Sudradjat, S. (2021). Factors that influence farmer's behavior towards risk. *E3S Web of Conferences*, 226, 1–6. https://doi.org/10.1051/e3sconf/202122600030.

65. Yusuf, M. N., & Yulianeu, A. (2023). Energizing organizational learning and organizational performance: Human capital theory perspective. *Quality - Access to Success*, 24(192), 82–93. https://doi.org/10.47750/QAS/24.192.11.

66. Zeweld, W., Van Huylenbroeck, G., Tesfay, G., & Speelman, S. (2017). Smallholder farmers' behavioural intentions towards sustainable agricultural practices. *Journal of Environmental Management*, 187, 71–81. https://doi.org/10.1016/j.jenvman.2016.11.014.

67. Zhang, R., Mu, Y., Li, X., Li, S., Sang, P., Wang, X., Wu, H., & Xu, N. (2020). Response of the arbuscular mycorrhizal fungi diversity and community in maize and soybean rhizosphere soil and roots to intercropping systems with different nitrogen application rates. *Science of the Total Environment*, 740, 1–15. https://doi.org/10.1016/j.scitotenv.2020.139810.

8. Bukti Konfirmasi Artikel Accepted (08 September 2024)



Regarding the article

Agricultural and Resource Economics E-Journal <editor.are.journal@gmail.com> To: Muhamad Nurdin Yusuf <muhamadnurdinyusuf@unigal.ac.id> 8 September 2024 at 04:42

Dear author,

Congratulations! Your revised paper may be published in «Agricultural and Resource Economics: International Scientific E-Journal».

However, your article still requires additional design, professional English proofreading, editing and design of the reference in accordance with the requirements of the journal. Therefore, the total cost of APC includes this additional service.

You can pay using the details specified in the invoice. Terms of payment: 5 days

WARNING! The commission for the payment is paid by the author!

Important! When transferring the payment please provide the purpose of payment specified in the invoice!!!

--Yours sincerely, Prof. Kucher

Best regards, Editorial Board of Agricultural and Resource Economics https://are-journal.com

Parallel Invoice ARE-14-24.pdf

9. Bukti Konfirmasi Artikel Sebelum Publish, Respon Kepada Redaksi, dan Artikel Final yang Diresubmit (26 September 2024)



Final Proofreading Before Publication

2 messages

Agricultural and Resource Economics E-Journal <editor.are.journal@gmail.com> 26 September 2024 at 03:05 To: dedidjuliansah@unsil.ac.id, trisna.insan.noor@unpad.ac.id, zulfikar.noormansyah@unsil.ac.id, Muhamad Nurdin Yusuf <muhamadnurdinyusuf@unigal.ac.id>

Dear authors,

We send you the final version of the article for approval.

Please carefully check for any copyediting or typesetting errors in the final version of your paper.

Authors should also make sure that any renumbered tables, figures, or references match text citations and that figure legends correspond with text citations and actual figures. Proofs must be returned within 24 hours of receipt of the email.

Thanks in advance!

Yours sincerely, Prof. Kucher

Best regards, Editorial Board of Agricultural and Resource Economics https://are-journal.com

₱ 10_Djuliansah_article.pdf 516K

Muhamad Nurdin Yusuf <muhamadnurdinyusuf@unigal.ac.id>26 September 2024 at 09:37To: Agricultural and Resource Economics E-Journal <editor.are.journal@gmail.com>C: dedidjuliansah@unsil.ac.id, trisna.insan.noor@unpad.ac.id, zulfikar.noormansyah@unsil.ac.id

Thanks, I have received it. Everything is in order, thank you

[Quoted text hidden]

₱ 10_Djuliansah_article.pdf 516K JEL: Q10, Q12, Q18

Dedi Djuliansah¹, Trisna Insan Noor², Zulfikar Noormansyah¹, Muhamad Nurdin Yusuf³

> ¹Siliwangi University ²Padjadjaran University ³Galuh University ^{1,2,3}Indonesia

RATIONALITY OF SOYBEAN FARMERS: THE FINDINGS FROM RAINFED FIELD AGROECOSYSTEMS

Purpose. This research aims to examine the factors that influence the rationality and income of soybean farmers, especially in rain fed field agroecosystems.

Methodology / approach. The research was designed quantitatively with a type of survey on 263 soybean farmers from a total population of 768 farmers spread across Jatiwaras and Pancatengah subdistricts, Tasikmalaya Regency, which is one of the centres for soybean development in West Java, Indonesia. The determination of the farmer sample was carried out proportionally randomly using the Slovin formula with an error rate of 5 %. The data analysed is primary data obtained directly from farmers using a questionnaire with a Likert scale consisting of 5 answer choices. The analytical tool used is Structural Equation Model (SEM) with AMOS to determine the influence between variables.

Results. The research results show that: (1) Farmer characteristics have a significant positive relationship with farmer motivation. These characteristics are a strong driving force to increase their motivation in soybean farming to be even better in an effort to increase their income; (2) Farmer characteristics have a significant positive effect on farmer rationality. The older the age, the higher the education, and the greater the burden of responsibility borne by the farmers' family, the more rational they consider soybean cultivation to be, which means that they will be more cautious in growing soybeans to minimise the risk of losses they may incur; (3) Farmer motivation has a significant positive effect on farmer rationality. The stronger farmers' motivation in soybeans farming, the more rational it makes them in thinking about farming as well as possible; (4) Farmer rationality has a significant positive effect on income. The more rational the thinking of farmers in soybean farming, in the sense that they can effectively use social networks, efficiently grow soybeans and adopt technology, the more they can increase production, which ultimately increases income.

Originality / scientific novelty. This study focuses more on the rationality of smallholder farmers in Indonesia, who have many structural disadvantages, such as limited land ownership, average age of farmers, low education level and many family responsibilities, which are constraints to soybean farming; how smallholder farmers are related to motivation in soybean farming and whether this farmers' rationality can increase their income, while several previous studies only discussed farmers' rationality without considering socioeconomic factors, especially smallholder farmers.

Practical value / implications. This research provides evidence that there is a relationship between farmer characteristics and motivation which has a significant effect on farmer rationality so that in the end it can increase income. The results of this research have implications for government policies in efforts to increase farmers' income by increasing their capacity through intensive and sustainable agricultural extension activities. The existence of more intensive and sustainable agricultural extension activities the knowledge and insight of small farmers in soybean

farming, which in turn can motivate farmers to think and act more rationally so that they can better optimise all the resources they have.

Key words: agroecosystem, farmer rationality, income, soybean, Indonesia.

1. INTRODUCTION

Small farmers, especially in developing countries, are a group of poor people in rural areas who are faced with the problem of income uncertainty, one of which is caused by climate change (Hu et al., 2019; Khanal et al., 2018; Tang, 2019; Thiede & Gray, 2017). Climate change not only poses a risk to food security as a result of water shortages in the dry season and excess water in the rainy season, but can further impact the welfare of society, especially small farmers who have limited land ownership and low education (Suryanto et al., 2020; Yusuf et al., 2021).

Soybeans are one of the many types of plants cultivated as a provider of staple foodstuffs as well as a source of protein (Zhang et al., 2020). Apart from being needed by the food industry, soybeans are also needed by the animal feed industry. As a food source, soybeans act as a very important source of vegetable protein for improving human nutrition, because in addition to being safe for health, it is also relatively cheap compared to animal sources of protein (Park et al., 2023; Sayaka et al., 2021; Shea et al., 2020; Xiaoming & Qiong, 2018).

The demand for soybeans in Indonesia continues to grow along with population growth and the need for industrial raw materials for food processing, such as tofu, tempeh, soy sauce, soy milk, tauko, snacks, etc. In 2020, the average consumption of soybeans was around 11-12 kg per capita/year (Harsono et al., 2022; Sayaka et al., 2021). According to BPS (2019, 2020), soybean production in Indonesia is only 982,598 tons, which is not comparable to domestic demand which reaches 3.6 million tons, so it is necessary to import 2.6 million tons, this is more due to the low productivity of soybeans at the farmer level, which is the average over the last 10 years (2010–2020) only reached 1.50–1.54 tons per hectare. According to Harsono et al. (2022), Shea et al. (2020), Xiaoming & Qiong (2018), the low productivity of soybeans is caused by: a) high competition for land use; b) low stability of crop yields because soybeans are very susceptible to pests and disease attacks; c) efforts to expand planting areas have not been successful; d) low quality of seeds used; e) the soybean trading system is less conducive; f) less intensive cultivation techniques, and g) low profits from soybean farming compared to other crop farming. This performance was not achieved as a result of the use of production facilities that do not meet the recommendations. This huge productivity gap provides an opportunity to increase production by increasing productivity at the farm level (Didorenko et al., 2021; Yanuarti et al., 2019).

However, when the income farmers receive is not commensurate with the losses they incur, farmers will not want to farm (Burns & Roszkowska, 2016). According to Li & Guo (2017), there are three basic elements of decision making based on human behaviour, namely: a) bounded rationality; b) limited willpower; c) limited personal interests. The concept of bounded rationality implies that actors assumes that actors seek

to maximise utility, whereas the notion of bounded self-interest means that they not only pursue economic interests, but also pay attention to fairness and trust. Therefore, farmers' behavioural decisions will be influenced by social interactions with other farmers, resulting in group behaviour that is not entirely selfish (Wang et al., 2021).

Soybeans can be grown in almost all agro-ecosystems, both in rice paddies and on land, one of which is West Java, which is one of the soybean development areas in Indonesia. According to BPS (2019), the agro-ecosystem conditions on the island of Java are indeed favourable for soybean development in Indonesia, as evidenced by the potential of 3.8 million hectares of rice fields and 2.6 million hectares of land. On irrigated paddy fields, soybeans can be planted using a paddy-soybean planting system, and a paddy-soybean planting system on non-irrigated paddy fields (Harsono et al. 2022; Xiaoming & Qiong, 2018). The main obstacle to cultivating soybeans on optimal land is competition with other commodities that have more land, economic value, especially corn (Sayaka et al., 2021; Seok et al., 2018).

One of the soybean development areas in Indonesia is Tasikmalaya Regency, West Java Province. Soybean production in Tasikmalaya Regency from 2011–2015 has increased by 131 %, from 2,807 tons in 2011 to 6,476 tons in 2015, with an average annual increase of 38 %. In addition, the average productivity is high, even some sub-districts with soybean production centres have higher productivity than the productivity of West Java Province and nationally. The average soybean productivity is 1.56 tons per hectare (BPS, 2020). The high increase in production and productivity shows that Tasikmalaya Regency has the potential for developing a large and sustainable soybean agribusiness to contribute to the national soybean self-sufficiency program. With limited land and water resources, have farmers in Tasikmalaya province been sustainable in their soybean production, and can farmers' rationality increase their incomes? This research aims to examine the factors that influence rationality and income of soybean farmers, especially in rain fed field agroecosystems.

2. LITERATURE REVIEW

Soybean productivity is locally specific, determined by the agroecological characteristics of the planting area. Didorenko et al. (2021), Shea et al. (2020), Xiaoming & Qiong (2018), state that soybean productivity is generally influenced by the use of superior soybean varieties and the application of soybean cultivation technology in accordance with recommendations or suggestions. Specific land conditions have consequences that demand rational actions by farmers in managing the right timing of planting and harvesting. This is necessary because planting and harvesting time planning can be a determinant of the success of farming. Ali et al. (2020), Cordaro & Desdoigts (2021), Hu et al. (2019), Yusuf et al. (2021) stated that in farming activities, it is often found that many farmers carry out farming activities based on habit and experience alone, so that rationality is often ignored. This can be caused by the existence of several problems among farmers, such as limited capital and the difficulty of obtaining production facilities that influence farmers in making

decisions. Therefore, the rationality of farmers is needed in doing farming as an effort to obtain maximum profits. This is in line with Bros et al. (2019), Wang et al. (2022) that while profit is an important factor, it is not only thing that drives farmers to make decisions in economic context. Apart from economic factors, there are also non-economic factors that encourage farmers to make decisions, especially in relation to other farmers and their opinions regarding the use of technology in the farming they do (Ali et al., 2020; Balogh et al., 2020; Le Coent et al., 2018; Liu & Wu, 2015). Social norms are rules of behaviour that are supported by a combination of empirical and normative expectations (Thogersen, 2014; Thomas et al., 2019). According to Le Coent et al. (2018), Vortkamp & Hilker (2023), in practice, there are some farmers who are very reluctant to apply new technology in running their farming business even though it can theoretically increase their income.

With the limited availability of land and water, namely rain-fed lowland paddy fields, farmers will usually consider their decision to carry out soybean farming more by prioritising rationality, which aims to obtain higher income with the technology they have mastered. According to Harsono et al. (2022), soybean productivity in Indonesia using farmer technology is still relatively low, ranging from 1.5–1.8 tonnes per hectare, even though if farmers use advanced technology the potential productivity that can be achieved in the lowlands is 3 tonnes per hectare. The rationality of a farmer is not entirely related to maximising the economy in his/her farming business, but also considering the social (cultural) and environmental benefits of his/her decision making to carry out soybean farming (Cordaro & Desdoigts, 2021; Hu et al., 2019; Sayaka et al., 2021; Shea et al., 2020). Setiawan (2012) emphasised that farmers actually always adapt to the environment in which they live and are always creative in coming up with new ideas through local competence (wisdom). The diversity of knowledge, technological competence and local resources is a fact of the empowerment of the founders and generations of farmers. Based on the search for previous research results, the following hypothesis can be formulated:

H1: Farmer characteristics have a positive correlation and significance on farmer motivation.

The characteristics of farmers are many and varied, but the most important are age, education and family responsibilities (Balogh et al., 2020; Bedi et al., 2020; Seok et al., 2018). Age is related to motivation, this means that the more productive the age, the stronger the motivation of farmers to run a business and adopt a technology. According to Maican et al. (2021), Bedi et al. (2020), Switek & Sawinska (2017), farmers' motivation for farming not only includes meeting the living needs of farmers, but is also related to increasing the need for agricultural production facilities and infrastructure. Likewise, with education: the higher a person's level of education causes greater insight and knowledge so that access to obtain something will be more open (Ozdemir et al., 2021; Widhiningsih, 2020). The growing number of family responsibilities means that farmers' life burdens are becoming more numerous and diverse, which of course requires farmers to work harder to meet basic needs of their families (Demartini et al., 2017).

H2: Farmer characteristics have a positive effect and significance on farmer rationality.

In a sociological approach, age plays an important role in determining a decision, this is more because age determines a person's level of maturity (Hu et al., 2019). Mature farmers tend to think more rationally than younger farmers. In making decisions, farmers with higher education tend to be more careful by considering the various risks they may face (Cordaro & Desdoigts, 2021; Domeier et al., 2018; Switek & Sawinska, 2017).

H3: Farmer motivation have a positive effect and significance on farmer rationality.

Usually farmers are motivated to cultivate a type of plant if the plant has a low risk but can provide added value for farmers (Yusuf et al., 2021). Motivation itself is an impulse from within as a result of a need, both economic and non-economic, which can be fulfilled through rational thinking (Balogh et al., 2020; Cordaro & Desdoigts, 2021; Hu et al., 2019). Cordaro & Desdoigts (2021) stated that farmers will adopt a technology after going through stages of rational thinking that can be profitable.

H4: Farmer rationality have a positive effect and significance on farmer income.

Farmers' rationality is very important so that they can adopt technology in the agricultural sector. Farmers who think rationally will be easier to persuade to abandon old conventional methods and replace them with new technology that can increase income (Cordaro & Desdoigts, 2021; Hu et al., 2019). Several studies show that farmers who are younger and more advanced in thinking can run businesses better (Ali et al., 2020; Boyabatli et al., 2019; Switek & Sawinska, 2017).

3. METHODOLOGY

The study was conducted through a quantitative survey of 263 on-farm soybean farmers out of a total of 768 farmers in Jativaras and Pankatenga sub-districts, Tasikmalaya. The research location was determined deliberately with the consideration that it is one of the soybean development areas in Indonesia. The sample of farmers was determined randomly using the Slovin's formula with an error rate of 5 %, which was determined proportionally.

The data used in this study consisted of primary data and secondary data. Primary data is data collected directly from soybean farmers through questionnaire interviews and focus group discussions (FGDs). Meanwhile, secondary data was obtained from related offices and agencies, journals, books and other data sources.

Data processing and analysis were performed using descriptive statistics and inferential statistics with multiple linear regressions to determine the functional relationship between variables. The multiple linear regression equation models in this study are as follows:

Model 1:
$$Y_1 = \beta_1 X_1 + \beta_2 X_2 + e,$$
 (1)

Model 2:
$$Y_2 = \beta_1 Y_1 + e,$$
 (2)

where Y_I – farmers' rationality;

1

 Y_2 – farmers' income;

 β_1 , β_2 – coefficient of regression;

 X_1 – farmers' characteristic;

 X_2 – farmers' motivation;

e-error.

The analysis tool used Structural Equation Model (SEM) with the AMOS program version 18.0. SEM is a multivariate statistical technique combining factor analysis and regression (correlation) analysis, which aims to examine the relationship between variables in a model, both indicators and constructs, or relationships between constructs. The structural equation model would produce indicators that support the proposed model. Hair et al. (2010) write that there are 7 (seven) stages of structural equation model and analysis: (1) theoretical model development; (2) compiling a path diagram; (3) converting the path diagram into a structural equation; (4) selecting an input matrix for data analysis; (5) assess model identification; (6) evaluate the model estimation, and; (7) interpretation of the model as can be seen in Figure 1.

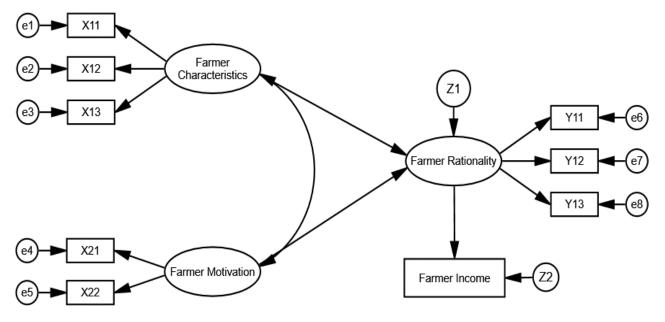


Figure 1. Research method design

Source: AMOS output.

Figure 1 showed that rationality (Y_1) as an endogenous latent variable as measured by indicators social rationality (Y_{11}) , economic rationality (Y_{12}) , and technological rationality (Y_{13}) meanwhile income (Y_2) as manifest variable. This endogenous latent variable is influenced by exogenous latent variables. The exogenous latent variables included the characteristics of farmers (X_1) as measured by indicators age (X_{11}) , education (X_{12}) , and family depends (X_{13}) . The exogenous latent variables of motivation (X_2) were measured by the indicators intrinsic motivation (X_{21}) and extrinsic motivation (X_{22}) . Both of variable endogenous and exogenous involved in latent variable are correlated with each other, therefore, the proper analysis tool is SEM.

The test type is two tailed: positive and negative area of hypothesis. In more detail, the latent variables and indicators can be seen in Table 1.

The variables and indicators in model				
Latent and Manifest Variable	Indicators	Scale		
Farmer characteristics (X ₁)	Age	1. Low; 2. Medium; 3. High		
	Education	1. Low; 2. Medium; 3. High		
	Family dependents	1. Low; 2. Medium; 3. High		
Farmer motivation (X ₂)	Intrinsic motivation	1. Low; 2. Medium; 3. High		
	Extrinsic motivation	1. Low; 2. Medium; 3. High		
Farmer rationality (Y1)	Social rationality	1. Low; 2. Medium; 3. High		
	Economic rationality	1. Low; 2. Medium; 3. High		
	Technological rationality	1. Low; 2. Medium; 3. High		
Farmer income (Y ₂)	Income obtained from soybean farming	1. Low; 2. Medium; 3. High		

The variables and indicators in model

Source: authors' development.

The variables studied in this study were farmer characteristics, farmer motivation, farmer rationality, and income, measured through question items with a 5-point Likert Scale. The method of data analysis used in this study uses descriptive analysis.

4. RESULTS

4.1. *Farmers' characteristics.* The farmers' characteristics that are central to this study include age, education level, experience and family (Table 2).

Table 2

Table 1

	Description	Number, person	Percentage, %			
	Age (year)					
1	a. 15–64	227	86.3			
	b.≥65	36	13.7			
Total		263	100.0			
	Education level					
2	a. Elementary	215	81.7			
	b. Junior	46	17.5			
	c. Senior	2	0.8			
	Total	263	100.0			
	Experience (year)					
3	a. 5–20	143	54.4			
	b. 21–35	112	42.6			
	c. 36–50	8	3.0			
	Total	263	100.0			
4	Family dependents (person)					
	a. 1–3	221	84.0			
	b. 4–6	42	16.0			
	Total	263	100			

Characteristics of soybean farmers' in Tasikmalaya, Indonesia

Source: results of primary data processing (2023).

The results of the survey show that farmers' ages range from 23 to 71 years old, with an average age of 49 years old, so they are in the span of a productive period. Age is one of the factors related to work ability in carrying out farming activities (BPS,

2021; Yusuf & Yulianeu, 2023). Farmers with low levels of formal education predominated among the respondents. This is consistent with the view of Yusuf et al. (2021) that education is one of the factors that facilitate farming, meaning that the higher the education a farmer has, the more knowledge and understanding he/ she will have. This problem has led to the ability to manage lowland rice farming at optimal productivity. Education is linked to their access to food, as higher education increases opportunities for better jobs with higher incomes (Odoh et al., 2019).

The land area of farmers ranges from 0.02 to 0.98 hectares with an average of 0.15 hectares, which is in the narrow category with the most dominating amount; while Danso et al. (2020) and Davis et al. (2017) argue that land is an asset for farmers in their business that will determine their income, standard of living and well-being. The most dominating are farmers who cultivate soybeans with a relatively narrow land area, and most of them are rainfed lowland paddy fields and even then they are not all soybean planted. Meanwhile, land belonging to a large soybean group is owned by a farming group run by one of the group's members. This condition indicates that the structural weakness of small farmers in rural areas, which in general is narrow land tenure, is still very much related to the study area. This causes unequal income earned and the production produced by farmers. For farmers with small plots of land, the income they receive is also low. According to Firdaus et al. (2020), Khanal et al. (2018), Tang (2019), Yusuf et al. (2021), the narrow ownership of land held by farmers results in them being trapped in a survival situation, which means that the farming business they run is only sufficient to survive.

The experience of farmers in soybean farming also varies; the range is from 5 to 50 years, with an average of 27 years. Experience is the knowledge that people gather with the help of their minds and then organise it into certain forms. A person's experience in farming influences the response in accepting new technologies and innovations (Ntshangase et al., 2018; Shea et al., 2020; Xiaoming & Qiong, 2018). The experience of growing soybeans that farmers have is very useful for running a farm for profit.

The number of dependents in a family ranged from 1 to 6 people, with an average of 2 dependents per family. The small number dependents of farming families illustrated those small families in rural areas as the main view of farmers' family members. Thus, it is also related to the proverb of the agrarian society's Javanese culture, assuming that "many children, many fortunes" is still believed. Even in fact, the more the number of family members, the greater the burden of living that must be borne by farmers. According to Davis et al. (2017), Ndhleve et al. (2021), Ruhyana et al. (2020), Xiaoming & Qiong (2018), family size will affect the income per capita and household food consumption expenditure.

4.2. *Formulation of the model.* To determine the indicators used in the model, Confirmatory Factor Analysis (CFA) was used. From the CFA test, the expected loading factor of each indicator was > 0.5; however, the results showed that there was no indicator that the value of loading factor was less than 0.5. Therefore, all indicators in the model could be used to predict the variable (Table 3).

Convergent validity						
Variables			Factor Loading	Р	Note	
X ₁₁	>	Farmer characteristics	0.889	***	Significant	
X ₁₂	>	Farmer characteristics	0.898	***	Significant	
X13	>	Farmer characteristics	0.953	***	Significant	
X ₂₁	>	Farmer motivation	0.975	***	Significant	
X ₂₂	>	Farmer motivation	0.803	***	Significant	
Y ₁₁	>	Farmer rationality	0.845	***	Significant	
Y ₁₂	>	Farmer rationality	0.890	***	Significant	
Y ₁₃	>	Farmer rationality	0.797	***	Significant	

4 1. 1.

Note. *** Significant at level 0.001.

Source: authors' computation (2023).

Table 3 shows that all the indicators used are valid in terms of the loading factor value > 0.5. To test the validity and reliability of exogenous and endogenous latent constructs, Construct Reliability (CR) and Average Variance Extracted (AVE) were used (Table 4). According to Hair et al. (2010), the construct has good reliability if the value of CR \geq 0.70 and AVE \geq 0.50.

Table 4

Table 3

Variables	Construct Reliability	Average Variance Extracted		
variables	CR > 70 %	AVE > 50 %		
Farmer characteristics	72.28	84.70		
Farmer motivation	72.60	81.46		
Farmer rationality	73.61	74.68		

Validity and reliability construct

Source: authors' computation (2023).

The Table 4 shows good construct validity and reliability for the sample measurement model. The value of construct reliability is greater than 0.7, the convergent validity value ranges from 0.74 to 0.84, while the value of the validity extracted was more significant than 0.5. The results proved the convergent validity by examining the significance of the loadings factor and the shared variance. The variance captured by the construct should be greater than the measurement error (0.5). The formed structural equation explained the causal relationship between changes in income and changes in farmers' characteristics, motivation and rationality.

The results of SEM assumptions and data processing to test the hypothesis consisting of a multivariate outlier test, multivariate normality test, and multicollinearity test all meet the required assumptions. After fulfilling all the test assumptions, it can be concluded that the output of the AMOS model, the SEM model and the farmers' rationality in Tasikmalai is obtained, as shown in Figure 2.

The Figure 2 shows that farmer characteristics are related to motivation and affect farmer rationality, which ultimately affects income. This condition was reasonable considering that the average age of farmers is in the productive age range. It could work more optimally because it would be supported by adequate physical strength. Therefore, they could access other sources of income outside of soybean farming.

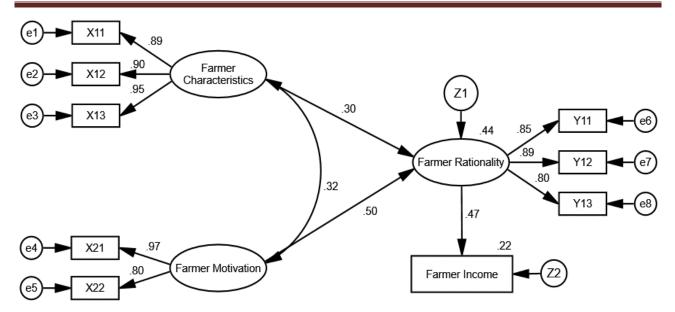


Figure 2. Results of SEM model analysis of farmer rationality in rainfed field agroecosystems

Source: AMOS output.

To test the accuracy of the model, model Fit Index was used and the results is presented in Table 5.

```
Table 5
```

reasibility test results of run model SENT					
The goodness of Fit Index	Cut-off Value	Result	Conclusion		
Chi-Square	Expected small	61.461	Fit		
Significance Probability	≥ 0.05	0.068	Fit		
RMSEA	≤ 0.08	0.077	Fit		
GFI	≥ 0.90	0.952	Fit		
AGFI	≥ 0.90	0.909	Fit		
CMIN/DF	≤ 2.00	1.803	Fit		
TLI	≥ 0.90	0.978	Fit		
CFI	≥ 0.50	0.984	Fit		
NFI	≥ 0.90	0.962	Fit		
~					

Feasibility test results of full model SEM

Source: authors' computation (2023).

Table 5 showed a good model Fit Index, GFI, AGFI, TLI, NFI > 0.90, CFI > 0.95, CMIN/DF < 2, RMSEA < 0.08, significance probability > 0.05, and chi-square small, meaning that the model fits the data. Regression estimation for SEM shows that all variables are significant (Table 6), so all hypotheses are accepted.

Table 6

Regression estimate							
Variables			b	SE	CR	Р	Note
Farmer characteristics	< - >	Farmer motivation	0.319	0.058	3.413	***	Significant
Farmer characteristics	>	Farmer rationality	0.305	0.060	5.209	***	Significant
Farmer motivation	>	Farmer rationality	0.501	0.081	7.928	***	Significant
Farmer rationality	>	Income	0.470	0.079	7.679	***	Significant

Note. *** Significant at level 0.001.

Source: authors' computation (2023).

Thus, on the basis of Table 6, we can form a structural equation of the exogenous latent variable to the endogenous latent variable, which looks like this:

$$Y_1 = 0.305 X_1 + 0.501 X_2 + e, (3)$$

$$Y_2 = 0.470 \ Y_1 + e. \tag{4}$$

The calculation results showed that simultaneous influence farmer rationality was explained by farmer characteristics and farmers motivation of 44.2 %. The remaining 55.8 % is explained by other factors not included in the structural equation model. The factor that has the strongest influence on farmer rationality is reflected by social rationality ($\lambda = 0.85$), economic rationality ($\lambda = 0.89$), and technological rationality ($\lambda = 0.80$) is farmer motivation, which is reflected by intrinsic motivation ($\lambda = 0.97$) and extrinsic motivation ($\lambda = 0.80$). Meanwhile income of farmers was explained by farmer rationality 22.1 % and the remaining 87.9 % is explained by other factors not include in the structural equation model. The factor that has the greatest impact on farmers' incomes is farmers' rationality ($\lambda = 0.85$), and technological rationality ($\lambda = 0.89$), social rationality ($\lambda = 0.85$), and technological rationality ($\lambda = 0.80$) is a strong shaper the latent variable of farmer motivation. Thus, intrinsic motivation and extrinsic motivation have the greatest potential contribute to farmer motivation.

The smallholder farmers are generally interested in growing soybeans because they hope to earn higher profits than the rice they normally grow, as the soybeans they grow are a catch crop when rice fields are not planted with rice during the dry season due to water shortages. For them, planting soybeans can replace lost income from paddy farming during the dry season. This is in line with Murithi et al. (2016), Sinclair et al. (2014), Yusuf et al. (2021), since of the efforts made by small farmers to minimise risk is to plant crops that have economic value but are resistant to water shortages in addition to having a dual function to fertilise the soil. For them, planting soybeans can replace lost income from paddy farming during the dry season.

The rational response of farmers in soybean farming activities can be seen in their actions in various resource decisions and activities in the production process. According to Cordaro & Desdoigts (2021), Hu et al. (2019), this is based on traditional actions, namely habit-based actions, which are carried out when choices are determined by familiarity, which has been ingrained in farmers from generation to generation. Socially, farmers can still interact with other farmers during harvesting, which typically involves many people whose results are then distributed according to what they have produced.

The decisions making by farmers are inseparable from the motivation of the farmers themselves, but of course all are based on the rational actions of farmers. Güss & Robinson (2014), Yusuf & Yulianeu (2023) call it intrinsic motivation and extrinsic motivation. Soybean cultivation, carried out by farmers in rainfed rice fields, is an alternative that allows them to generate income even when their land is not planted with rice. This is in line with Domeier et al. (2018), Güss et al. (2017), that motivation plays a very important role in solving very complex problems, which can ultimately determine the solution. Thus, the decision of farmers in cultivating soybeans in rainfed

paddy fields is more due to the motivation to earn income so that economic rationality is more dominant than social rationality and technological rationality.

5. DISCUSSION

The results of the SEM analysis show that the coefficient value of the influence of farmer motivation is positive, meaning that the higher the farmer's motivation, which is reflected by the higher the intrinsic and extrinsic motivation, the higher the farmer's rationality. Intrinsic motivation is motivation that comes from within oneself, which usually arises without any external influence. Usually people who are intrinsically motivated are more easily motivated to take action even though they can motivate themselves without needing to be motivated by others (Burns, 2021; Demartini et al., 2017). The availability of land makes farmers motivated from within themselves to plant soybeans; soybeans farmers experience enormous benefits from this activity, both economic and social benefits. However, income from soybean farming cannot be used as the main source of income to meet the needs of farmer households.

Extrinsic motivation is motivation or encouragement that arises from the outside or other people. Demartini et al. (2017), Maican et al. (2021), Ozdemir et al. (2021) stated that those who motivate or motivated by extrinsic motivation are people who can encourage, attract, involve or stimulate others to take action. Extrinsic motivation has the power to change a person's will. Someone can change their mind from not wanting to be willing to do something because of this motivation (Burns, 2021; Widhiningsih, 2020; Yusuf & Yulianeu, 2023). The existence of government soybean assistance or programs has made farmers in Tasikmalaya Regency more motivated to plant soybeans; farmers feel helped in terms of providing inputs provided by the government to support soybean farming activities. In addition, with the support of an agronomist-instructor, the school helps farmers apply the recommended technologies through consultations and visits to soybean fields. However, soybean farmers have hopes for this government assistance to be sustainable, both in terms of meeting the farmers' needs and the timely delivery of assistance.

5.1. Relationship between farmers' characteristics and farmers' motivation. Farmer characteristics are positively related to farmer motivation, meaning that the higher the farmer characteristics, which are reflected in the more productive age of farmers, higher education level of farmers and more family members, the higher the motivation of farmers to grow soybeans. Motivation is an impulse that arises both from within and from outside the individual, which is called intrinsic motivation and extrinsic motivation to carry out a certain activity (Yusuf & Yulianeu, 2023). The motivation of farmers in soybean farming is to make a profit when they do not plant the main crop commodity, namely paddy, due to lack of water in the dry season. Soybean farming is an activity that has been carried out for generations with a relatively easy planting process with a low risk of failure and does not require too much water.

The research results reveal that farmers who have more family responsibilities and are older tend to be more motivated to cultivate soybeans when there is a water

shortage. Farmers argue that according to their experience, soybeans are very suitable for planting when not planting paddy during the dry season because this plant does not require a lot of water. This is in line with Murithi et al. (2016), Shea et al. (2020), Sinclair et al. (2014), Wijanarko & Taufiq (2016), who note that soybeans can still grow well in conditions of lack of water so they can be used as intercrops if the main crop which requires a lot of water is not planted by farmers. In this way, farmers will still earn income even though their main source of income, namely paddy farming, is not planted because they get other sources from soybean farming.

There is no denying that the goal of farmers in agriculture is to make a profit. Farmers will be more motivated to plant crop if the commodity is profitable for them. Soybean farming carried out by farmers in the research area is one strategy to obtain income when their main farming business, namely paddy, is not planted as a result of a lack of water supply. Interviews with farmers revealed that this is one of the components of crop rotation. According to Waha et al. (2018, 2020), Wu et al. (2018), farmers realise that if their land is continuously planted with one commodity, it can result in low productivity as well as an uninterrupted pest cycle.

Research result of Balogh et al. (2020) shows that farmers in Hungary who are more productive and have higher education tend to be more motivated to carry out precision agriculture in the hope of obtaining higher production. Likewise, with the research results of Bedi et al. (2020) in Northern Ghana, farmers who have many family responsibilities are more motivated to run better farming businesses due to a stronger economic incentive to be able to earn income in an effort to provide for their families.

5.2. The influence of farmers' characteristics on farmers' rationality. The influence of farmer characteristics on farmer rationality is reflected by age, education and family responsibilities. The number of family dependents is the indicator that most strongly reflects farmer characteristics ($\lambda = 0.95$), education ($\lambda = 0.90$), and age ($\lambda = 0.89$) so that the influence of the number of family dependents, education and age has the greatest potential for improving farmer characteristics.

If we look at the regression coefficient, which has a positive sign, this means that the higher the farmer's characteristics, which are reflected in more family responsibilities, higher education and a more productive age, the more rational the farmer is. This is normal, given that the evidence on the ground shows that the average farmer is in a productive age that allows him/her to think more rationally about soybean farming. The more productive age of farmers means that their mindset is more open, so they do not find it difficult to accept new ideas and technologies to succeed in their farms, and the improved quality of farm families means that the burden of farmers' lives is reduced (Bahta et al., 2017; Zeweld et al., 2017). Family dependents reflect the large number of needs, both food and non-food, that must be provided by farmers, so that the greater the number of family dependents, the more rational farmers will be in soybean farming. This means that farmers will become more serious about pursuing soybean farming in the hope that the income they earn will be greater, which will ultimately be able to meet their family's needs (Liu & Wu, 2015; Thomas et al., 2019). Income is an estimator for household purchasing power.

Another farmer characteristic that reflects farmer rationality is education and age. The research results show that highly educated farmers think more rationally in cultivating soybeans because education is related to the knowledge they have. Even though the formal education received by farmers is dominated by basic education, in reality they attend non-formal education such as agricultural extension and field schools which are routinely held (Boza et al., 2021; Wulandari, 2015). Continuous non-formal education for farmers can increase farmers' knowledge and insight, which ultimately makes farmers think more rationally about how to use technology, which can ultimately increase their income.

The results of the study show that farmers growing soybeans in the study area acted rationally when growing soybeans, as evidenced by the varieties they grow, which are local varieties adapted to the conditions of the local agroecosystem. Using local varieties is one of the efforts made by farmers to minimise risks (Cordaro & Desdoigts, 2021; Domeier et al., 2018; Hu et al., 2019; Mutea et al., 2019; Switek & Sawinska, 2017). This is in line with Nephawe et al. (2021) that high rainfall and pest and disease attacks can reduce agricultural production.

5.3. The influence of motivation on farmers' rationality. Intrinsic motivation is the indicator that most strongly reflects farmer motivation ($\lambda = 0.97$), followed by extrinsic motivation ($\lambda = 0.80$), so the impact of intrinsic and extrinsic motivation has the greatest potential to increase farmer motivation. Intrinsic motivation is an impulse that comes from a farmer. Decision making does not occur in a vacuum, meaning that needs are influenced by certain characteristics and situations (Domeier et al., 2018; Yusuf & Yulianeu, 2023). Farmers also look for other options until their needs are met so that the available options are not only assessed based on the potential to achieve goals, but also based on the potential to meet their needs.

The research results show that the motivation of farmers to run soybean farming is a choice to utilise land when they cannot grow other commodities. Farmers' understanding regarding soybean plants is that this plant does not require too much water but is adaptive to agroecosystem conditions in dry land. This is a rational choice for farmers considering the condition of the agroecosystem which is dominated by dry land. Research result of Boyabatli et al. (2019); Zhang et al. (2020) in Africa and China shows that soybeans can achieve high productivity even though water availability is insufficient.

Another motivation for running a soybean farming business is efforts to implement government programs. The government provides seed and fertiliser assistance to farmers who want to run soybean farming. The program being implemented is an effort to reduce the government's dependence on soybean imports because in Indonesia soybeans are one of the important foodstuffs, which are usually processed into other food products, for example tofu which is widely consumed by the public.

5.4. The effect of farmers' rationality on income. Economic rationality is the indicator that most strongly reflects farmers' rationality, as different types of rationality are characterised by the following parameters: economic rationality ($\lambda = 0.89$), social

rationality ($\lambda = 0.85$) and technological rationality ($\lambda = 0.80$). So that the influence of economic, social and technological rationality has the greatest potential to increase farmers' rationality. The results of the analysis show that the regression coefficient has a positive sign, meaning that the more rational farmers are in cultivating soybeans, which is reflected by the higher economic rationality, social rationality and technological rationality, the higher the farmer's income.

Every farmer will of course always consider the pros and cons of the farming activities he/she carries out. Farmers will cultivate commodities that are profitable and obtain adequate income from their farming. The results of interviews with farmers revealed that the soybean business they run is not a main farming business, so it is not the main source of income. This is what leads to sub-optimal production due to sub-optimal mitigation efforts by farmers to avoid the risk of soybean crop failure. Some farmers try to minimise the risk of losses by harvesting soybeans when they are still young. Based on the work of De Silva & Kawasaki (2018), Suryanto et al. (2020), Junaidi et al. (2022), Shen & Odening (2013), Yusuf et al. (2021), it can be noted that it is a form of adaptation carried out by farmers to minimise the risk of loss or crop failure, which is a form of economic rationality.

Soybean planting in rain-fed lowland paddy fields is usually carried out on land owned by themselves or controlled by farmer groups, and some are planted on Perhutani land and land owned by plantation companies, which are handed over to the community to plant and use, with an agreement not to plant perennial crops and cassava. The company does not demand any fees or rent from the farmers managing the land, but only entrusts the land to be looked after and maintained.

One form of social rationality carried out by soybean farmers at the research location is related to land conditions, agroecosystems that are suitable for developing soybeans, namely rainfed paddy fields, dry land (fields, mixed plantations, and plantations), and abandoned dry land (shrub forests, bushes, and reed/grass fields). Farmers usually use the Grobogan and Anjasmoro varieties, which are adaptive to the conditions of their agroecosystem. Based on the work of Didorenko et al. (2021), Harsono et al. (2022), Park et al. (2023), Sayaka et al. (2021), Shea et al. (2020), Xiaoming & Qiong (2018), Zhang et al. (2020), it should be added that the existential condition of humanity is currently becoming more complex, when the temporality of life faces ecological erosion and thermodynamic conditions of sustainability so that the function of environmental rationality becomes something important.

Farmers sell most of their soybean production to farmer groups, which then resell it to agents who also act as wholesalers. Good quality soybeans will be used for seeds, while medium and low-quality soybeans will be sold to tofu and tempeh producers. Based on this, the income received by soybean farmers ranges from IDR 9,850,000 to IDR 10,478,000 per hectare.

Special attention from the government is needed to ensure that the soybean industry is sustainable and less dependent on imports. This can be implemented through a price policy mechanism that favours farmers, optimising the role of cooperative institutions that can position farmers as price-setters, which in turn will

increase farmers' motivation to grow soybeans profitably.

6. CONCLUSIONS

This paper identifies factors influencing the rationality and income of soybean farmers that have not been widely studied previously. Based on the research results, it can be concluded as follows:

1. Farmer characteristics as reflected by age, education level and family dependents are positive and significant related to farmer motivation as reflected by intrinsic motivation and extrinsic motivation. This shows that the characteristics of farmers are a strong driving force to increase their motivation in soybean farming to be even better in an effort to increase their income.

2. Farmer characteristics as reflected by age, education level and family dependents have a positive and significant effect on farmer rationality as reflected by social rationality, economic rationality, and technological rationality. The older the age, the higher the education, and the greater the burden of responsibility borne by the farmer's family, the more rational he/she considers soybean cultivation to be, which means that he/she will be more cautious in growing soybeans to minimise the risk of losses he may incur.

3. Farmer motivation as reflected by intrinsic motivation and extrinsic motivation has a positive and significant effect on farmer rationality as reflected by social rationality, economic rationality, and technological rationality. This shows that the stronger farmer's motivation in soybeans farming, the more rational it makes them in thinking about farming as well as possible.

4. Farmers' rationality as reflected by social rationality, economic rationality, and technological rationality has a positive and significant effect on farmer income. This shows that more rational the farmers' thinking in soybean farming, in the sense that they can make good use of social networks, soybean farming efficiently, and adopt technology, they can increase production which ultimately increases income.

Based on this, non-formal education of farmers through extension must be carried out more intensively to encourage the motivation of small farmers in soybean farming more efficiently so that they can think more rationally which can ultimately increase their income.

7. LIMITATIONS AND FUTURE RESEARCH

There are several limitations to this study that should be improved by future researchers. The limitations of this research are: (1) only two areas were used as research objects, namely Jatiwaras and Pancatengah subdistricts, so they do not describe the actual situation; (2) the object of research is only focused on farmers who plant soybeans on small amounts of land, even though most farmers plant soybeans in paddy fields during the dry season as an effort to utilise land when water availability is very low; (3) this study does not look at local competence, so further research should identify cultural factors and local competence that were not identified in this study but may influence the rational thinking of small farmers in rural areas.

Funding: this research was funded by Siliwangi University's internal research budget.

Acknowledgments: the authors thank the Rector of Siliwangi University who has fully funded this research.

Conflict of interest: the authors declare no conflict of interest.

REFERENCES

1. Ali, M. S. S., Bakri, R., Rukmana, D., Demmallino, E. B., Salman, D., & Marsuka (2020). Farmers rasionality in doing land conversion. *IOP Conference Series: Earth and Environmental Science*, 486(1), 012017. https://doi.org/10.1088/1755-1315/486/1/012017.

2. Bahta, S., Wanyoike, F., Katjiuongua, H., & Marumo, D. (2017). Characterisation of food security and consumption patterns among smallholder livestock farmers in Botswana. *Agriculture and Food Security*, 6, 65. https://doi.org/10.1186/s40066-017-0145-1.

3. Balogh, P., Bujdos, A., Czibere, I., Fodor, L., Gabnai, Z., Kovach, I., Nagy, J., & Bai, A. (2020). Main motivational factors of farmers adopting precision farming in Hungary. *Agronomy*, 10(4), 610. https://doi.org/10.3390/AGRONOMY10040610.

4. Bedi, S. M., Descheemaeker, K., Kotu, B. H., Frimpong, S., & Groot, J. C. J. (2020). Motivational factors influencing farming practices in Northern Ghana. *NJAS* – *Wageningen Journal of Life Sciences*, 92(1), 1–13. https://doi.org/10.1016/j.njas.2020.100326.

5. Boyabatli, O., Nasiry, J., & Zhou, Y. H. (2019). Crop planning in sustainable agriculture: dynamic farmland allocation in the presence of crop rotation benefits. *Management Science*, 65(5), 2060–2076. https://doi.org/10.1287/mnsc.2018.3044.

6. Boza, S., Espinoza, M., Pertuzé, R., Mora, M., & Orellana, K. (2021). Description and assessment of a collaborative agricultural extension program adopted under the triple helix model of innovation. *International Journal of Agriculture and Natural Resources*, 48(3), 248–258. https://doi.org/10.7764/ijanr.v48i3.2315.

7. BPS (2019). *Statistik Pertanian Indonesia*. A. A. Susanti & B. Waryanto (Eds.). Pusat Data dan Sistem Informasi Pertanian Kementerian Pertanian Republik Indonesia.

8. BPS (2020). Statistik Indonesia. Badan Pusat Statistik.

9. BPS (2021). *Indikator Kesejahteraan Rakyat*. Available at: www.freepik.com/BPS.

10. Bros, C., Desdoigts, A., & Kouadio, H. (2019). Land tenure insecurity as an investment incentive: the case of migrant cocoa farmers and settlers in Ivory Coast. *Journal of African Economies*, 28(2), 147–175. https://doi.org/10.1093/jae/ejy019.

11. Burns, E. A. (2021). Regenerative agriculture farmer motivation, environment and climate improvement. *Policy Quarterly*, 17(3), 54–60. https://doi.org/10.26686/pq.v17i3.7133ю

12. Burns, T., & Roszkowska, E. (2016). Rational choice theory: Toward a psychological, social, and material contextualization of human choice behavior.

Theoretical Economics Letters, 06(02), 195–207. https://doi.org/10.4236/tel.2016.62022.

13. Cordaro, F., & Desdoigts, A. (2021). Bounded rationality, social capital and technology adoption in family farming: Evidence from Cocoa-tree crops in Ivory Coast. *Sustainability*, *13*(7483), 1–20. https://doi.org/10.3390/su13137483.

14. Danso, A. G., Dagunga, G., & Ehiakpor, D. S. (2020). Rural non-farm income diversification: Implications on smallholder farmers' welfare and agricultural technology adoption in Ghana. *Heliyon*, *6*(11). https://doi.org/10.1016/j.heliyon.2020.e05393.

15. Davis, B., Di Giuseppe, S., & Zezza, A. (2017). Are African households (not) leaving agriculture? Patterns of households' income sources in rural Sub-Saharan Africa. *Food Policy*, 67, 153–174. https://doi.org/10.1016/j.foodpol.2016.09.018.

16. De Silva, M. M. G. T., & Kawasaki, A. (2018). Socioeconomic vulnerability to disaster risk: a case study of flood and drought impact in a rural Sri Lankan community. *Ecological Economics*, 152, 131–140. https://doi.org/10.1016/j.ecolecon.2018.05.010.

17. Demartini, E., Gaviglio, A., & Pirani, A. (2017). Farmers' motivation and perceived effects of participating in short food supply chains: evidence from a North Italian survey. *Agricultural Economics* – *Czech*, 63(5), 204–216. https://doi.org/10.17221/323/2015-AGRICECON.

18. Didorenko, S. V., Abugaliyeva, A. I., Yerzhebayeva, R. S., Plotnikov, V. G., & Ageyenko, A. V. (2021). Monitoring quality and yield capacity of soybean varieties during the creation of various ecotypes in Kazakhstan. *Agrivita*, 43(3), 558–568. https://doi.org/10.17503/agrivita.v43i3.2799.

19. Domeier, M., Sachse, P., & Schäfer, B. (2018). Motivational reasons for biased decisions: the sunk-cost effect's instrumental rationality. *Frontiers in Psychology*, 9, 815. https://doi.org/10.3389/fpsyg.2018.00815.

20. Firdaus, R. B. R., Leong Tan, M., Rahmat, S. R., & Senevi Gunaratne, M. (2020). Paddy, rice and food security in Malaysia: A review of climate change impacts. *Cogent Social Sciences*, 6(1). https://doi.org/10.1080/23311886.2020.1818373.

21. Güss, C. D., Burger, M. L., & Dörner, D. (2017). The role of motivation in complex problem solving. *Frontiers in Psychology*, 8, 851. https://doi.org/10.3389/fpsyg.2017.00851.

22. Güss, C. D., & Robinson, B. (2014). Predicted causality in decision making: the role of culture. *Frontiers in Psychology*, 5, 479. https://doi.org/10.3389/fpsyg.2014.00479.

23. Hair, J. F. J., Black, W. C., Babin, B. J., & Anderson, R. E. (2010). *Multivariate Data Analysis*, 7th ed. Pearson Prentice Hall. Available at: https://www.drnishikantjha.com/papersCollection/Multivariate%20Data%20Analysi. pdf.

24. Harsono, A., Harnowo, D., Ginting, E., & Adi Anggraeni Elisabeth, D. (2022). Soybean in Indonesia: current status, challenges and opportunities to achieve self-sufficiency. In J. S. Jimenez-Lopez (Ed.), *Legumes Research*, vol. 1. Intech Open.

https://doi.org/10.5772/intechopen.101264.

25. Hu, M., Liu, Y., & Wang, W. (2019). Socially beneficial rationality: the value of strategic farmers, social entrepreneurs, and for-profit firms in crop planting decisions. *Management Science*, 65(8), 3654–3672. https://doi.org/10.1287/mnsc.2018.3133.

26. Junaidi, J., Amril, A., & Hernando, R. (2022). Economic coping strategies and food security in poor rural households. *Agricultural and Resource Economics*, 8(1), 30–51. https://doi.org/https://doi.org/10.51599/are.2022.08.01.02.

27. Khanal, U., Wilson, C., Hoang, V. N., & Lee, B. (2018). Farmers' adaptation to climate change, its determinants and impacts on rice yield in Nepal. *Ecological Economics*, 144, 139–147. https://doi.org/10.1016/j.ecolecon.2017.08.006.

28. Le Coent, P., Preget, R., & Thoyer, S. (2018). Do farmers follow the herd? The influence of social norms in the participation to agri-environmental schemes. Available at: https://halshs.archives-ouvertes.fr/halshs-01936004.

29. Li, B., & Guo, Q. (2017). The integration of economics and psychology and extension of behavioral economics with applications a review of main contributions by 2017 Nobel economics laureate. *Foreign Economics & Management*, 39(11), 138–152. https://doi.org/10.16538/j.cnki.fem.2017.11.010.

30. Liu, C., & Wu, Q. (2015). A study farmers' rationality based on Maslow's hierarchy of needs. *Asian Agriculture Research*, 7(12), 63–65. https://doi.org/10.22004/ag.econ.240739.

31. Maican, S. S., Muntean, A. C., Pastiu, C. A., Stepien, S., Polcyn, J., Dobra, I. B., Darja, M., & Moisa, C. O. (2021). Motivational factors, job satisfaction, and economic performance in Romanian small farms. *Sustainability*, 13(11), 5832. https://doi.org/10.3390/su13115832.

32. Murithi, H. M., Beed, F., Tukamuhabwa, P., Thomma, B. P. H. J., & Joosten, M. H. A. J. (2016). Soybean production in Eastern and Southern Africa and threat of yield loss due to soybean rust caused by Phakopsora pachyrhizi. *Plant Pathology*, 65(2), 176–188. https://doi.org/10.1111/ppa.12457.

33. Mutea, E., Bottazzi, P., Jacobi, J., Kiteme, B., Speranza, C. I., & Rist, S. (2019). Livelihoods and food security among rural households in the North-Western Mount Kenya Region. *Frontiers in Sustainable Food Systems*, 3, 98. https://doi.org/10.3389/fsufs.2019.00098.

34. Ndhleve, S., Dapira, C., Kabiti, H. M., Mpongwana, Z., Cishe, E. N., Nakin, M. D. V., Shisanya, S., & Walker, K. P. (2021). Household food insecurity status and determinants: the case of Botswana and South Africa. *Agraris*, 7(2), 207–224. https://doi.org/10.18196/agraris.v7i2.11451.

35. Nephawe, N., Mwale, M., Zuwarimwe, J., & Tjale, M. M. (2021). The impact of water-related challenges on rural communities food security initiatives. *Agraris*, 7(1), 11–23. https://doi.org/10.18196/agraris.v7i1.9935.

36. Ntshangase, N., Muroyiwa, B., & Sibanda, M. (2018). Farmers' perceptions and factors influencing the adoption of no-till conservation agriculture by small-scale farmers in Zashuke, KwaZulu-Natal Province. *Sustainability*, 10(2), 555.

https://doi.org/10.3390/su10020555.

37. Odoh, N. E., Nwibo, S. U., Eze, A. V., & Igberi, C. O. (2019). Farm and nonfarm income diversification activities among rural household in Southeast, Nigeria. *Journal of Agricultural Extension*, 23(2), 113–121. https://doi.org/10.4314/jae.v23i2.12.

38. Ozdemir, H. O., Kan, M., Dogan, H. G., & Kan, A. (2021). Intrinsic motivation for creativity of agricultural holdings in Kirşehir Province of Turkey. *Ciencia Rural*, 51(3), e20200112. https://doi.org/10.1590/0103-8478cr20200112.

39. Park, Y. H., Choi, S. H., Kwon, Y. J., Kwon, S. W., Kang, Y. J., & Jun, T. H. (2023). Detection of soybean insect pest and a forecasting platform using deep learning with unmanned ground vehicles. *Agronomy*, 13(2), 477. https://doi.org/10.3390/agronomy13020477.

40. Ruhyana, N. F., Essa, W. Y., & Mardianis (2020). Sociodemographic factors affecting household food security in Sumedang Regency West Java Province. *Agraris*, 6(1), 38–51. https://doi.org/10.18196/agr.6189.

41. Sayaka, B., Swastika, D. K. S., & Saputra, Y. H. (2021). Challenges of soybean self-sufficiency policy in Indonesia. *IOP Conference Series: Earth and Environmental Science*, 648, 012035. https://doi.org/10.1088/1755-1315/648/1/012035.

42. Seok, J. H., Moon, H., Kim, G. S., & Reed, M. R. (2018). Is aging the important factor for sustainable agricultural development in Korea? Evidence from the relationship between aging and farm technical efficiency. *Sustainability*, 10(7), 2137. https://doi.org/10.3390/su10072137.

43. Setiawan, I. (2012). *Dinamika Pemberdayaan Petani: Sebuah Refleksi dan Generalisasi Kasus di Jawa Barat*. Widya Padjadjaran.

44. Shea, Z., Singer, W. M., & Zhang, B. (2020). Soybean production, versatility, and improvement. In M. Hasanuzzaman (Ed.), *Legume Crops*. IntechOpen. https://doi.org/10.5772/intechopen.91778.

45. Shen, Z., & Odening, M. (2013). Coping with systemic risk in index-based crop insurance. *Agricultural Economics*, 44(1), 1–13. https://doi.org/10.1111/j.1574-0862.2012.00625.x.

46. Sinclair, T. R., Marrou, H., Soltani, A., Vadez, V., & Chandolu, K. C. (2014). Soybean production potential in Africa. *Global Food Security*, 3(1), 31–40. https://doi.org/10.1016/j.gfs.2013.12.001.

47. Suryanto, Gravitiani, E., Daerobi, A., & Susilowati, F. (2020). Crop insurance as farmers adaptation for climate change risk on agriculture in Surakarta residency-Indonesia. *International Journal of Trade and Global Markets*, 13(2), 251–266. Available at: https://repository.feb.uns.ac.id/dok/publikasi/1218.pdf.

48. Switek, S., & Sawinska, Z. (2017). Farmer rationality and the adoption of greening practices in Poland. *Scientia Agricola*, 74(4), 275–284. https://doi.org/10.1590/1678-992X-2016-0167.

49. Tang, D. K. H. (2019). Climate change and paddy yield in Malaysia: a short communication. *Global Journal of Civil and Environmental Engineering*, 1, 14–19.

Available at: https://www.researchgate.net/publication/334248109.

50. Thiede, B. C., & Gray, C. L. (2017). Heterogeneous climate effects on human migration in Indonesia. *Population and Environment*, 39, 147–172. https://doi.org/10.1007/s11111-016-0265-8.

51. Thogersen, J. (2014). The mediated influences of perceived norms on proenvironmental behavior. *Revue d'Economie Politique*, 124(2), 179–193. https://doi.org/10.3917/redp.242.0179.

52. Thomas, F., Midler, E., Lefebvre, M., & Engel, S. (2019). Greening the common agricultural policy: a behavioural perspective and lab-in-the-field experiment in Germany. *European Review of Agricultural Economics*, 46(3), 367–392. https://doi.org/10.1093/erae/jbz014.

53. Vortkamp, I., & Hilker, F. M. (2023). Farmers' land-use decision-making: a dynamical modelling approach that integrates qualitative knowledge about social norms into a quantitative model. *People and Nature*, 5(4), 1147–1159. https://doi.org/10.1002/pan3.10480.

54. Waha, K., Dietrich, J. P., Portmann, F. T., Siebert, S., Thornton, P. K., Bondeau, A., & Herrero, M. (2020). Multiple cropping systems of the world and the potential for increasing cropping intensity. *Global Environmental Change*, 64, 102131. https://doi.org/10.1016/j.gloenvcha.2020.102131.

55. Waha, K., Van Wijk, M. T., Fritz, S., See, L., Thornton, P. K., Wichern, J., & Herrero, M. (2018). Agricultural diversification as an important strategy for achieving food security in Africa. *Global Change Biology*, 24(8), 3390–3400. https://doi.org/10.1111/gcb.14158.

56. Wang, B., Zeng, D., & Yang, B. (2021). Decomposing peer effects in proenvironmental behaviour: evidence from a Chinese nationwide survey. *Journal of Environmental Management*, 295, 113100. https://doi.org/10.1016/j.jenvman.2021.113100.

57. Wang, H., Qiu, L., Chen, Z., Li, F., Jiang, P., Zhang, A., & Nie, X. (2022). Is rationality or herd more conducive to promoting farmers to protect wetlands? A hybrid interactive simulation. *Habitat International*, 128, 102647. https://doi.org/10.1016/j.habitatint.2022.102647.

58. Widhiningsih, D. F. (2020). Young farmers' motivation and participation in horticultural organic farming in Yogyakarta, Indonesia. *International Journal of Social Ecology and Sustainable Development*, 11(1), 45–58. https://doi.org/10.4018/IJSESD.2020010104.

59. Wijanarko, A., & Taufiq, A. (2016). Effect of lime application on soil properties and soybean yield on tidal land. *Agrivita*, 38(1), 14–23. https://doi.org/10.17503/agrivita.v38i1.683.

60. Wu, W., Yu, Q., You, L., Chen, K., Tang, H., & Liu, J. (2018). Global cropping intensity gaps: increasing food production without cropland expansion. *Land Use Policy*, 76, 515–525. https://doi.org/10.1016/j.landusepol.2018.02.032.

61. Wulandari, R. (2015). Information needs and source information of agricultural extension workers in DIY. *Agraris: Journal of Agribusiness and Rural*

Development Research, 1(2), 85–87. https://doi.org/10.18196/agr.1212.

62. Xiaoming, Z., & Qiong, L. (2018). A brief introduction of main deseas and insect pests in soybean production in the global top five soybean production countries. *Plant Diseases and Pests*, 9(1), 17–21. https://doi.org/10.19579/j.cnki.plant-d.p.2018.01.004.

63. Yanuarti, R., Aji, J. M. M., & Rondhi, M. (2019). Risk aversion level influence on farmer's decision to participate in crop insurance: a review. *Agricultural Economics* – *Czech*, 65(10), 481–489. https://doi.org/10.17221/93/2019-AGRICECON.

64. Yusuf, M. N., Isyanto, A. Y., & Sudradjat, S. (2021). Factors that influence farmer's behavior towards risk. *E3S Web of Conferences*, 226, 00030. https://doi.org/10.1051/e3sconf/202122600030.

65. Yusuf, M. N., & Yulianeu, A. (2023). Energizing organizational learning and organizational performance: human capital theory perspective. *Quality – Access to Success*, 24(192), 82–93. https://doi.org/10.47750/QAS/24.192.11.

66. Zeweld, W., Van Huylenbroeck, G., Tesfay, G., & Speelman, S. (2017). Smallholder farmers' behavioural intentions towards sustainable agricultural practices. *Journal of Environmental Management*, 187, 71–81. https://doi.org/10.1016/j.jenvman.2016.11.014.

67. Zhang, R., Mu, Y., Li, X., Li, S., Sang, P., Wang, X., Wu, H., & Xu, N. (2020). Response of the arbuscular mycorrhizal fungi diversity and community in maize and soybean rhizosphere soil and roots to intercropping systems with different nitrogen application rates. *Science of the Total Environment*, 740, 139810. https://doi.org/10.1016/j.scitotenv.2020.139810.

Citation:

Стиль – ДСТУ:

Djuliansah D., Noor T. I., Noormansyah Z., Yusuf M. N. Rationality of soybean farmers: the findings from rainfed field agroecosystems. *Agricultural and Resource Economics*. 2024. Vol. 10. No. 3. Pp. 248–269. https://doi.org/10.51599/are.2024.10.03.10.

Style – APA:

Djuliansah, D., Noor, T. I., Noormansyah, Z., & Yusuf, M. N. (2024). Rationality of soybean farmers: the findings from rainfed field agroecosystems *Agricultural and Resource Economics*, 10(3), 248–269. https://doi.org/10.51599/are.2024.10.03.10.

10. Bukti Konfirmasi Artikel Published Online (28 September 2024)



A new issue of the journal has been published (Vol. 10 No. 3)

2 messages

Agricultural and Resource Economics E-Journal <editor.are.journal@gmail.com> 28 September 2024 at 17:05 Bcc: muhamadnurdinyusuf@unigal.ac.id

Dear authors,

We inform that was published Vol. 10 No. 3 of the International Scientific E-Journal "Agricultural and Resource Economics", which contains your article: https://are-journal.com/are/issue/view/39

You can distribute your article, to place a copy of the article for any other sources, with the obligatory indication of the source data in the journal article "Agricultural and Resource Economics", recommend to colleagues around the world, etc., to increase its visibility and citation.

The more the article is cited, the greater the scientific influence of the author and the journal, as well as the greater the chances of the author to receive various grants.

The full PDF-version of the journal will be sent within 20 days.

Thank you and hope for further cooperation!

Yours sincerely, Prof. Kucher

Best regards, Editorial Board of Agricultural and Resource Economics https://are-journal.com

Muhamad Nurdin Yusuf <muhamadnurdinyusuf@unigal.ac.id> To: Agricultural and Resource Economics E-Journal <editor.are.journal@gmail.com> 28 September 2024 at 18:16

Thank you so much for the great news! [Quoted text hidden]